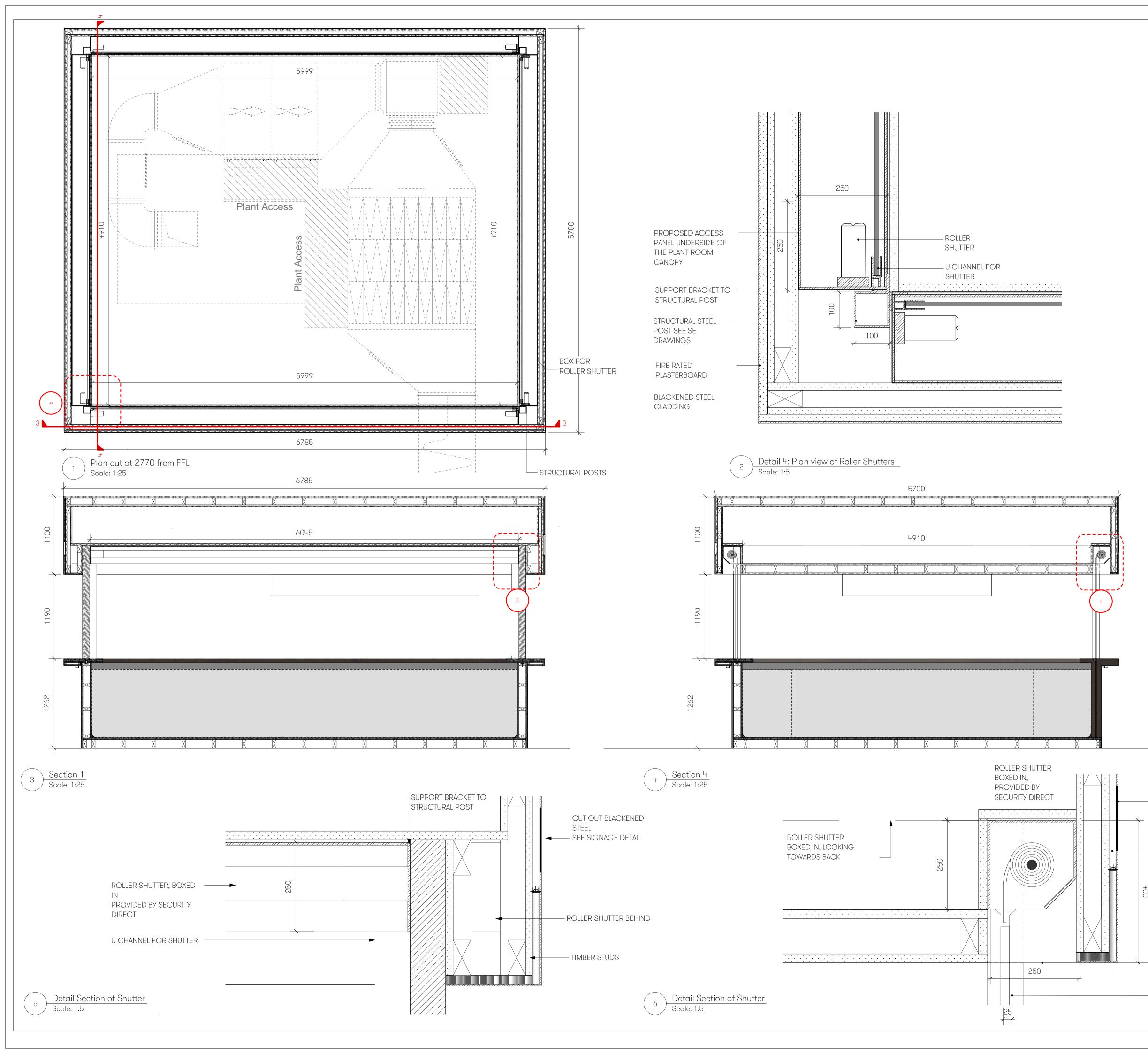


44 20 7221 1237 hello@michaelisboyd.com michaelisboyd.com



Notes
1. DRAWING TO BE READ IN CONJUNCTION WITH FULL SET OF DRAWINGS, SCHEDULES, CONTROL BOOK AND INFORMATION FROM LOCAL ARCHITECT, MECHANICAL ENGINEER, LIGHTING CONSULTANTS & OTHER CONSULTANTS.
2. CONTRACTOR TO CHECK ALL DIMENSIONS ON SITE AND CO-ORDINATE WITH DESIGN TEAM PRIOR TO PRODUCTION OF ANY SHOP DRAWINGS, FABRICATION AND COMMENCEMENT ON SITE.
3. ALL COMPONENTS TO BE BASED ON THE DESIGN INTENT DRAWINGS AND ILLUSTRATION GIVEN AND TO THE DIMENSIONS SHOWN. ANY FURTHER DESIGN DEVELOPMENT TO BE ISSUED BY MANUFACTURER AS DETAILED DRAWINGS AND FINISHES SAMPLES FOR APPROVAL BY DESIGNER PRIOR TO MANUFACTURING AND MUST NOT INFRINGE ANY DESIGN COPYRIGHT.
4. MANUFACTURER TO PROVIDE SHOP DRAWINGS AND FINISHES SAMPLE FOR DESIGNER APPROVAL. REFER TO CONTROL BOOK FOR FIXTURE AND FITTINGS SPECIFICATION.
5. CONTRACTOR TO REFER ALL DISCREPANCIES TO DESIGNER. REFURBISHMENT AND PROTECTION OF EXISTING FEATURES TO BE RETAINED TO BE ASSESSED WITH THE HOTEL AND LOCAL ARCHITECT.
6. ALL WORK TO COMPLY WITH CURRENT BUILDING REGULATIONS. ANY DISCREPANCIES BETWEEN PROPOSALS WITH BUILDING REGULATIONS TO BE REFERRED TO THE DESIGNER AND LOCAL ARCHITECT.
7. TENDER DOCUMENTATION FOR COSTING PURPOSES ONLY. UNLESS MARKED 'FOR CONSTRUCTION' DRAWINGS ARE NOT TO BE USED FOR CONSTRUCTION.

PLANNING

ROLLER SHUTTER SPEC: SECURITY DIRECT, SECEUROSHIELD CONTINENTAL 75 20G- TUBE MOTOR SOLID CURTAIN SHUTTER YC750SM 500X160 YC752SM 600X160

BAR CLADDING SPEC: BLACKENED STELL FINISH TO BE SUPPLIED BY METALL FX FINISH TO BE MATT AND SUITABLE FOR EXTERNAL USE

COAT HOOK:

CHELSEA CLIP, BLACK, 11050, THE CHELSEA CLIP

P2	16/7/18	ROLLER SHUTTER SPECIFICATION
P1	21/05/18	ISSUED FOR PLANNING

Project

Casa Pastor Kings Cross

Client

Hart Bros Restaurants

Drawing Title

External Bar Details Roller Shutters

Scale

Varies

Date Created

18.01.18

Drawing Number

17007-306 P

Revision

P2


Revision Date

16.07.18

Drawn By AG

Checked By MC

Do not scale from drawing, all dimensions to be checked on site. Report omissions and discrepancies to the architect immediately



Michaelis Boyd Associates

108 Palace Gardens Terrace London W8 4RT

44 20 7221 1237 hello@michaelisboyd.com michaelisboyd.com

- CUT SIGNAGE, BACKLIT DETAIL

– FIRE RATED PLASTERBOARD

> _ OPENING IN SOFFIT TO ALLOW ACCESS FOR MAINTENANCE

– SHUTTER TRACK EITHER SIDE OF STRUCTURAL POST

SECURITY DIRECT

SeceuroShield Continental 75 22g - Tube Motor Shutter (YC752SM)



Configuration Summary

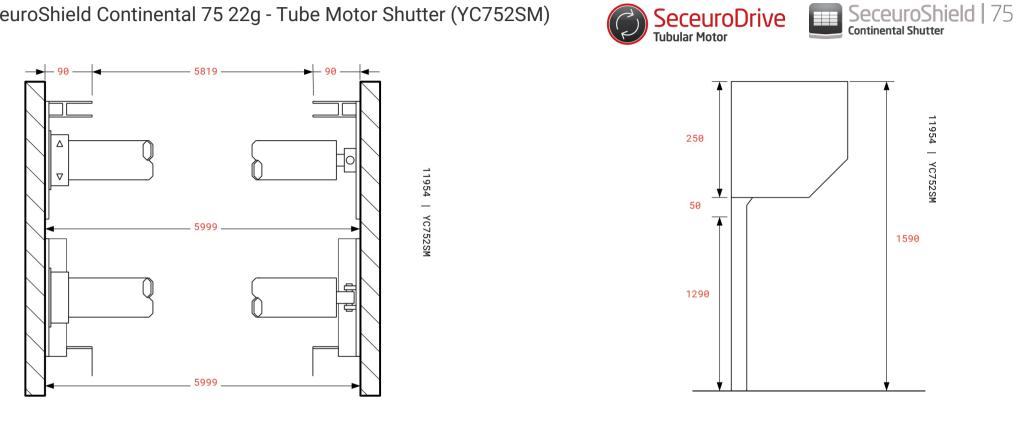
Clear Opening Width	5819	Overall Width	5999
Clear Opening Height	1290	Overall Height	1590
Drive End	Left	Fitting	Internal
End-plate Size	250	Channel	UPH250
Bottom Lath Height	50.00	Left Guide Length	1340
Visible Lath Count	17	Right Guide Length	1340
Drive Type	SeceuroDrive 240v 100Nm tube motor option with override - Standard		
	Safety brake not required with this configuration.		
	 Rigid extension override extension 	eye with 1100mm crook handle (exit: F)	
Shutter Application	Window		
Drive End Fitment	Reveal fitting		
Non-Drive End Fitment	Reveal fitting		

Options & Acccessories

Manual Override	Canopy	Colours	
Rigid extension override eye with 1100mm crook handle	Hood – 3 faced front cover	Curtain	Standard: Black (RAL9005) – Satin
Channel	Fascia – 2 faced back cover	Bottom Lath	Standard: Black (RAL9005) – Satin
UPH250 Bottom Lath	Curtain	Box Assembly	Standard: Black (RAL9005) – Satin
	Solid	Channels	Standard: Black (RAL9005) – Satin
T rail			
Control			
Somfy Inis Uno single pole switch			



SeceuroShield Continental 75 22g - Tube Motor Shutter (YC752SM)





YC750SM 500X160 SPECIFICATION ITEM. 2 - DOOR 2A

SeceuroShield Continental 75 20g - Tube Motor Shutter (YC750SM)



Configuration Summary

Clear Opening Width	4730	Overall Width	4910	
Clear Opening Height	1290	Overall Height	1590	
Drive End	Left	Fitting	Internal	
End-plate Size	250	Channel	UPH250	
Bottom Lath Height	50.00	Left Guide Length	1340	
Visible Lath Count	17	Right Guide Length	1340	
Drive Type	SeceuroDrive 240v 100Nm tube motor option with override - Standard			
	Safety brake not required with this configuration.			
	 Rigid extension override eye with 1100mm crook handle (exit: F) 			
Shutter Application	Window			
Drive End Fitment	Reveal fitting			
Non-Drive End Fitment	Reveal fitting			

Options & Acccessories

Manual Override	Canopy	Colours	
Rigid extension override eye with 1100mm crook handle	Hood – 3 faced front cover	Curtain Sta	andard: Black (RAL9005) – Satin
Channel	Fascia – 2 faced back cover	Bottom Lath Sta	andard: Black (RAL9005) – Satin
	Curtain	Box Assembly Sta	andard: Black (RAL9005) – Satin
UPH250	Solid	Channels Sta	andard: Black (RAL9005) – Satin
Bottom Lath			
T rail			
Control			

Somfy Inis Uno single pole switch

SECURITY DIRECT www.securitydirectuk.com

YC750SM 500X160 PLAN DRAWING ITEM. 2 – DOOR 2A

SeceuroShield Continental 75 20g - Tube Motor Shutter (YC750SM)

