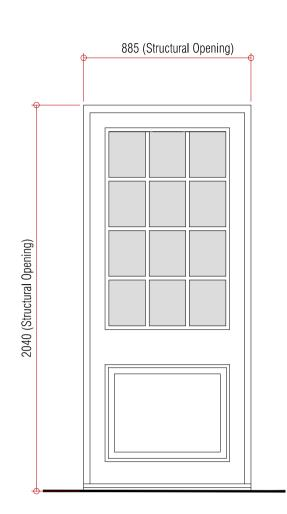
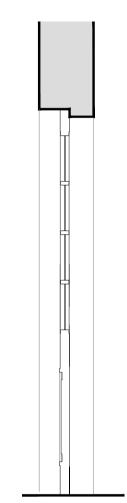
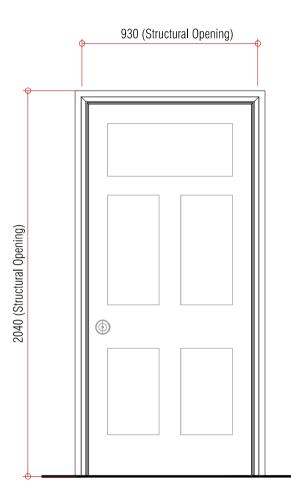


New Ground Floor Double Doors - Traditional Door

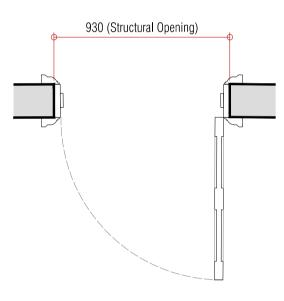










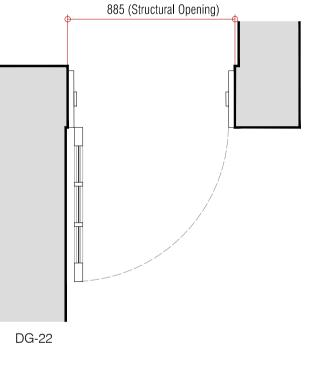




New Ground Floor Doors - Traditional Door

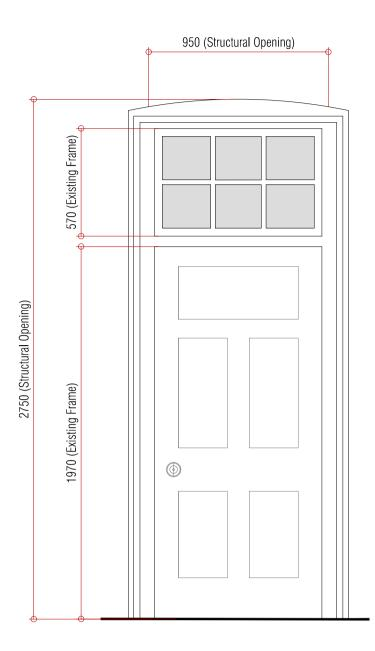
Door:	New softwood door with fielded panels.
	Style and detail to match existing.
Fire Doors:	New paint finish; colour TBC. FD30 door with intumescent fire / smoke seal fitted to head and sides of door and
Ironmondon	self-close.
Ironmonger	$\underline{\gamma}$:Carlisle Brass Delamain Range in Satin Nickel finish.
Architrave:	New architrave to match existing.
Note:	All works to be in accordance with
	Conservation Specifications.

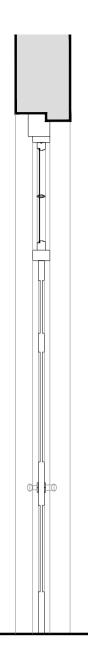
SCAL	E - 1:20	0	0.2	0.5		1 m
Rev:	Commer	nts:			By:	Date:

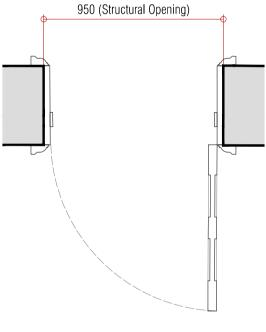


New Ground Floor Doors - Traditional Door

Door:	New hardwood door with glazed panels. Style and detail to match existing door type.
Ironmongery: Note:	Allow for new Banham Locks Range. All works to be in accordance with
	Conservation Specifications.







DG-24

New Ground Floor Doors - Traditional Door

Door:	New softwood door with fielded panels. Style and detail to match existing.
Fire Doors:	New paint finish; colour TBC. FD30 door with intumescent fire / smoke seal fitted to head and sides of door and self-close.
Ironmongery	<u>/:</u> Carlisle Brass Delamain Range in Satin Nickel finish.
Architrave:	New architrave to match existing.
Note:	All works to be in accordance with
	Conservation Specifications.

PLANNING						kyson
Client:				Studio		
- Project Title:				28 Scrutton Stre London UK	eet	
24 Heath Drive	London. NW3 7	SB		EC2A 4RP		
Drawing Title: Door Schedule 4			T: +44(0) 20 7 E: enquiries@l W: www.kyson			
Scale:	Date:	Drawn:	Checked:	Project No.:	Drawing No .:	Revision:
1:20@A1	JAN 18	ST	HV	508-16	6003	-