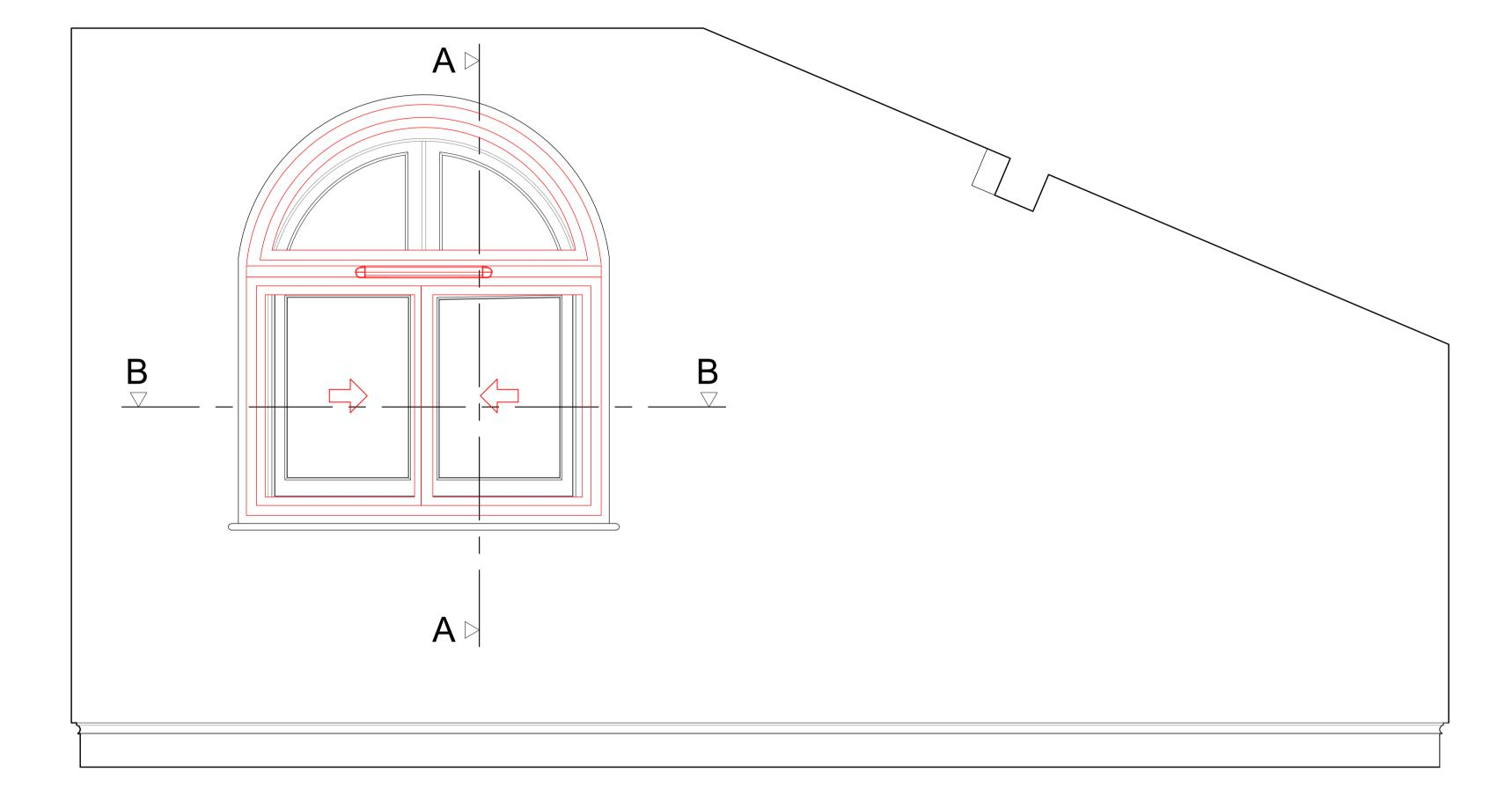
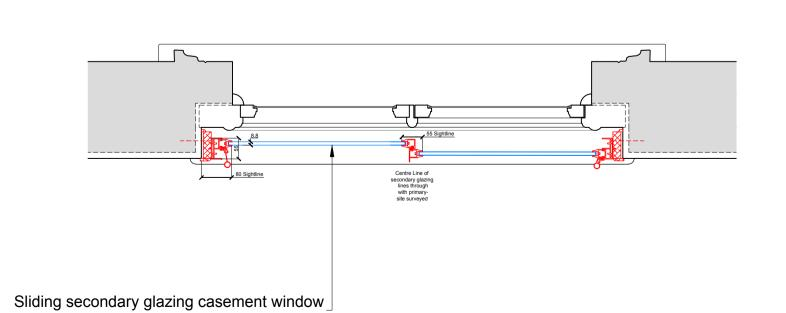
Internal Room Elevation Scale: 1:10



SECONDARY GLAZING SHOWN IN RED FOR VISUAL CLARITY ONLY

Plan Section B-B Scale: 1:10



2.0 13-11-2017 Updated with acoustic slot ventilator

Do not reproduce this drawing without written permission All dimensions are in millimetres unless stated otherwise



Canary Wharf London E14 5AB



Euston Road

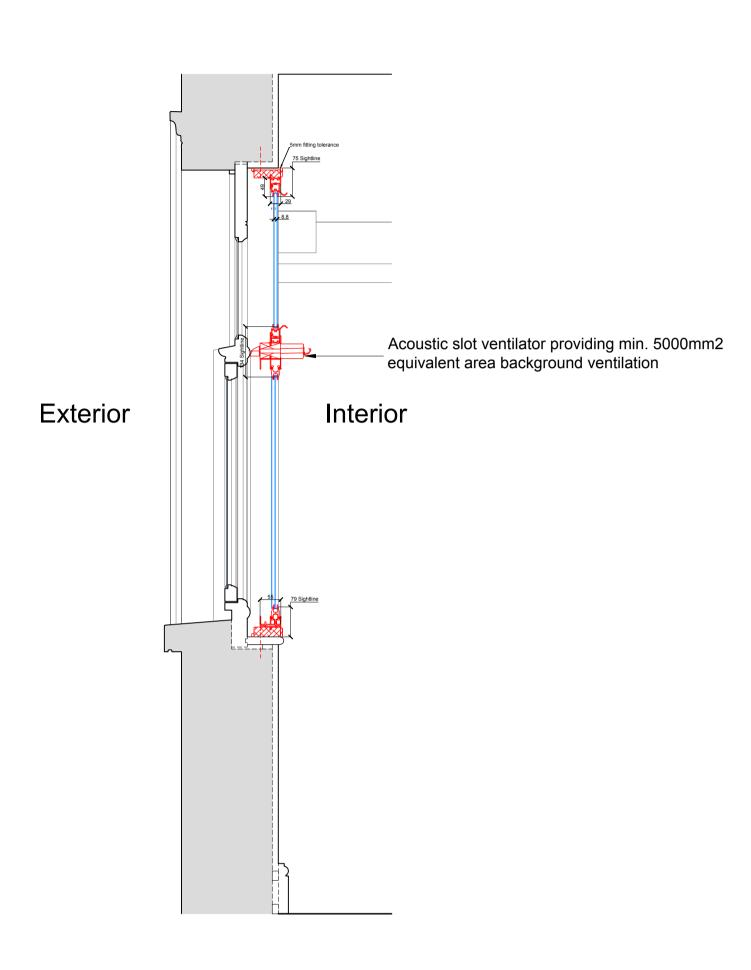
London NW1 3AN

Consultants in the repair and conservation of historic buildings, ancient monuments and their sites HOLLY COTTAGE LOWER STREET UPTON NOBLE SOMERSET BA4 6BB t. 01749 850 900

enquiries@ingram-consultany.co.uk www.ingram-consultancy.co.uk

34 Park Village East, Regents Park, London NW1 Ingram Consultancy Limited
HISTORIC BUILDING CONSULTANTS & CHARTERED SURVEYORS Second Floor Bedroom: PROPOSED Window Joinery Details -Sheet 4 of 6 Surveyed by: Presentation Scale:
as shown @ A1 Date: 13-11-2017 2016-005-34PVE-PR-SF-J-01 2.0

Section A-A through External Wall



Acoustic slot ventilators to be Greenwood 5000EA with 1 acoustic module fitted to the room side to providie min. 5000mm2 and to 39dB(A)