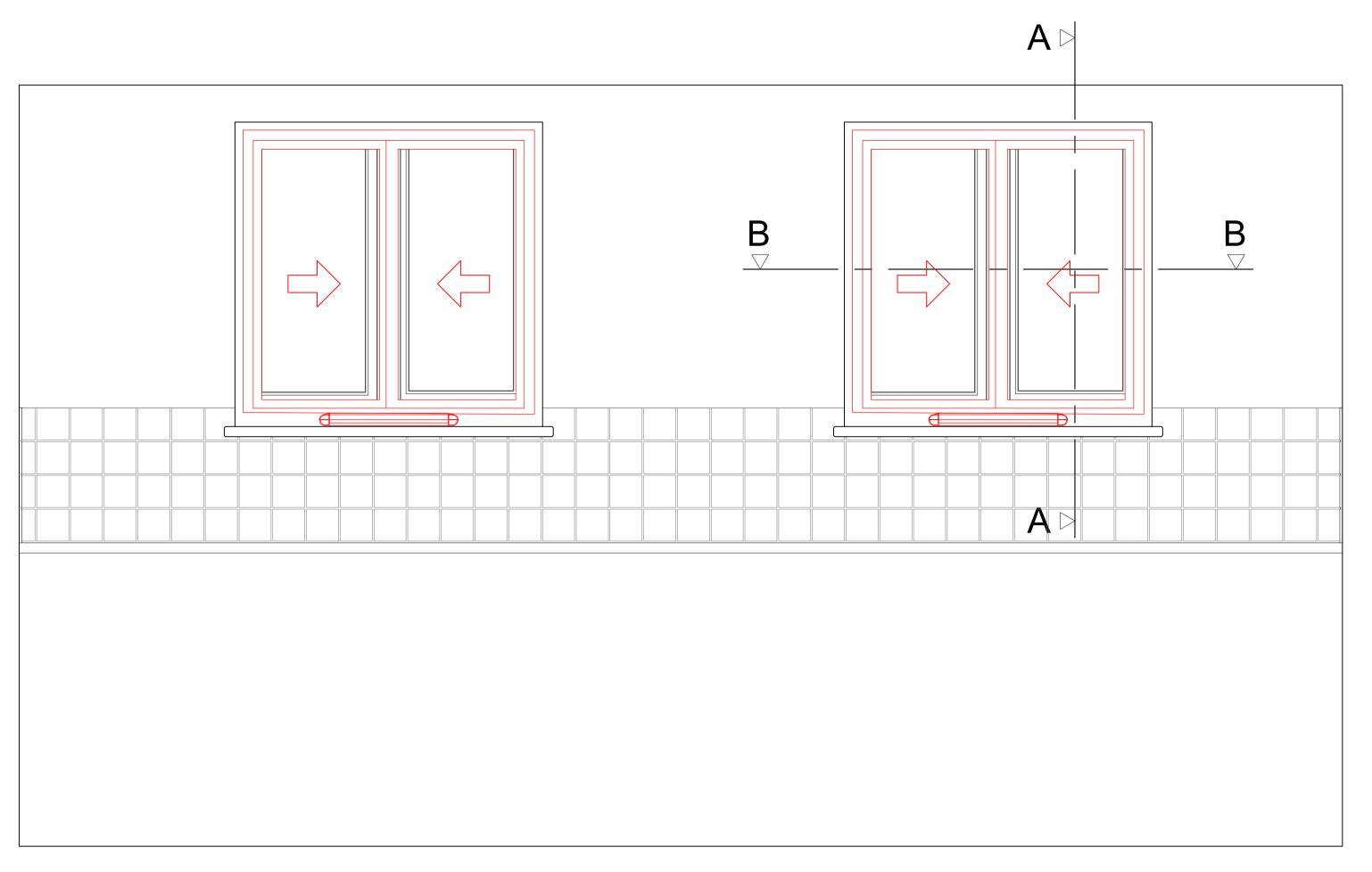
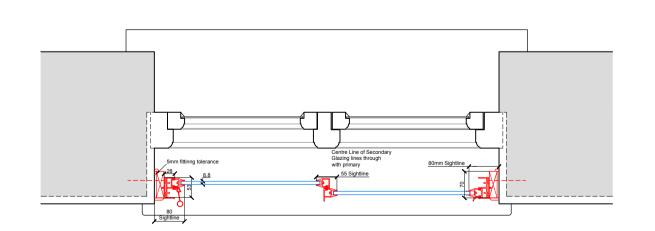

Internal Room Elevation Scale: 1:10



SECONDARY GLAZING SHOWN IN RED FOR VISUAL CLARITY ONLY

Plan Section B-B Scale: 1:10





Do not reproduce this drawing without written permission All dimensions are in millimetres unless stated otherwise



Canary Wharf London E14 5AB



London NW1 3AN

Ingram Consultancy Limited
HISTORIC BUILDING CONSULTANTS & CHARTERED SURVEYORS Consultants in the repair and conservation of historic buildings, ancient monuments and their sit

Exterior

Section A-A through External Wall

HOLLY COTTAGE LOWER STREET UPTON NOBLE SOMERSET BA4 6BB t. 01749 850 900 enquiries@ingram-consultany.co.uk www.ingram-consultancy.co.uk

Drawing Title:			
Ground Flo	oor Sitting Room	: PROPOSED Se	condary Glazing Details
Sheet 4 of	6		-
Surveyed by:	Drawn by:	Checked by:	Presentation Scale:
GA	GA	GR	as shown @ A1

Acoustic slot ventilator providing min. 5000mm2 equivalent area background ventilation

Interior