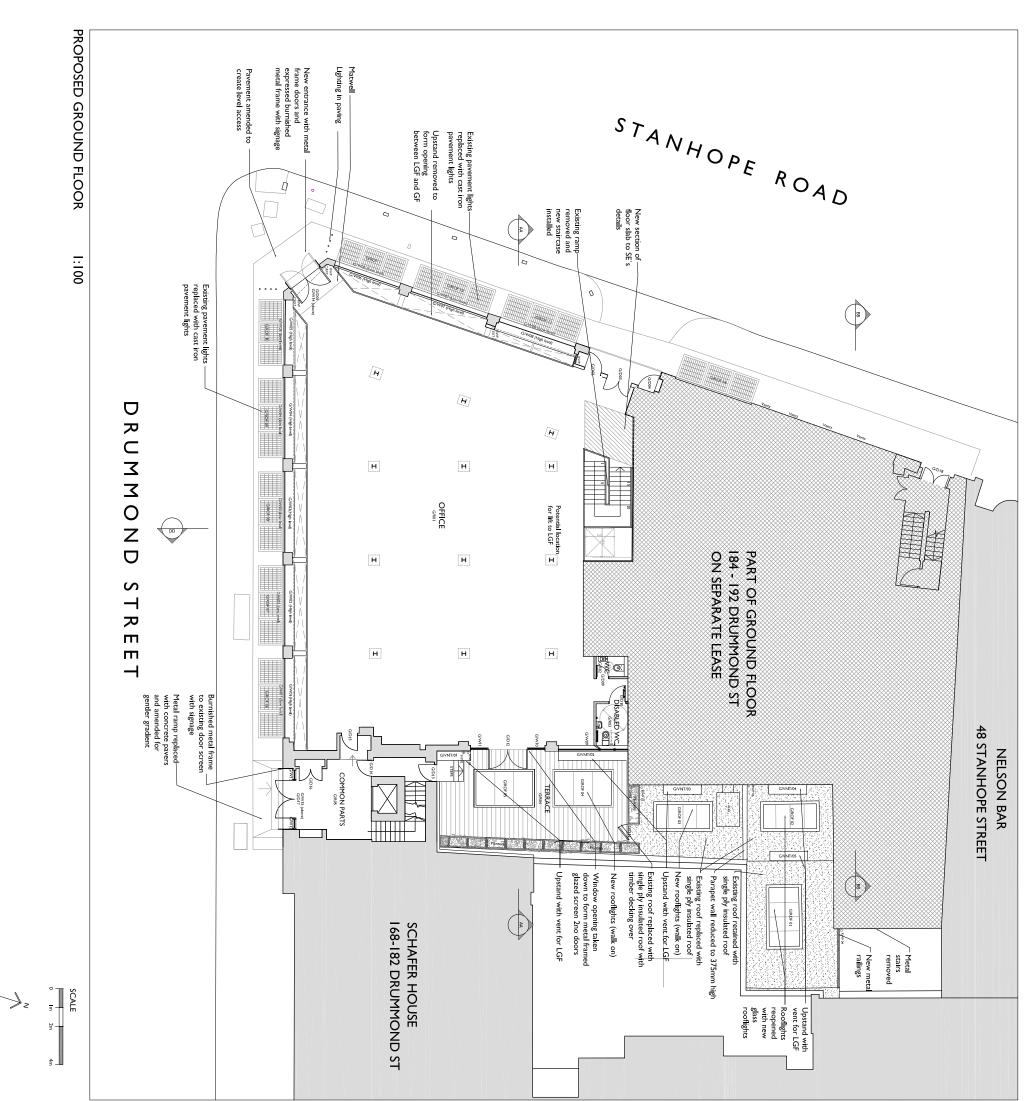
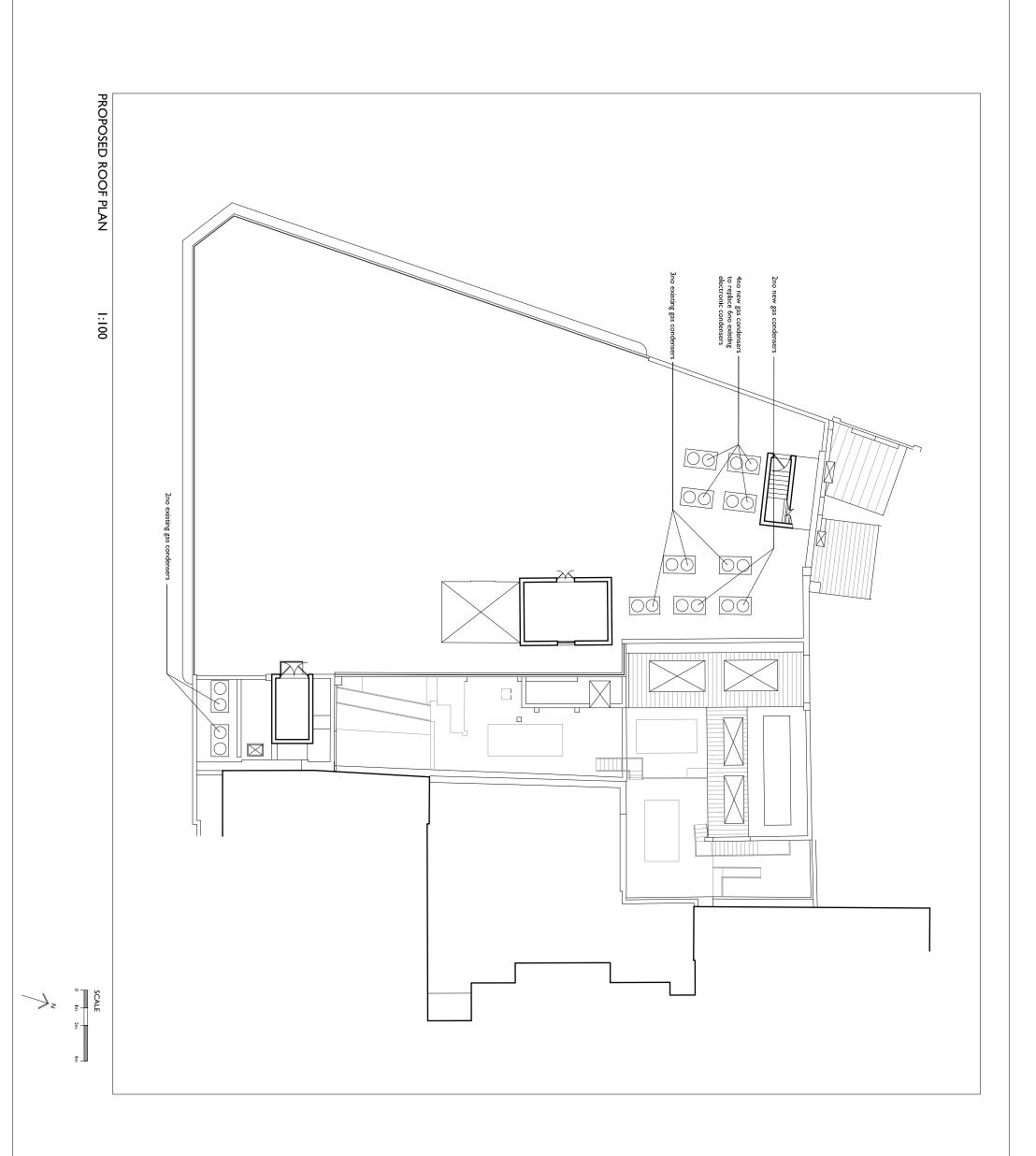


0 @AI / I:200 @A	Project 184-192 DRUMMOND ST, NWI	drawing name PROPOSED LOWER GROUND FLOOR	I6D PL PRO 0I D	PLANNING	Revisions Drawn By Checked By First Iss. 24/08/16 V0 Rev A 8/09/16 Rev B 15/09/16 Rev D 07/10/16 Rev D 07/03/17 doorset to Courtyard LG/R19	symbolkey	notes This drawing is submitted as part of a planning, listed building or conservation area consent application and is not intended for any other purpose. All plans, sections & deviations are based on measured reading and any scaled dimension should not be relied upon to give an accurate measurement.




								\sim	11		
urban m 9NEWBURYSTR project:@urban	scale 1:100 @A1	Project 184-192 DR	drawing name PROPOSED	drawing no I6D PL PRO	status PLANNING	Revisions First Iss. 24/08/16 Rev A 8/09/16 Rev B 15/09/16 Rev C 27/09/16 Rev C 27/09/16 Rev E 07/10/16 Rev E 07/03/17 Rev F 08/03/17				symbol key	notes This drawing is submit area consent applicatio All plans, sections & dimension should not t
urban mesh <i>design lid</i> SNEWBURY STREET, LONDON ECIA 7HU projecti@urbanmeth.com	1:100 @A1 / 1:200@A3	DRUMMOND ST, NW	D GROUND FLOOR	O 02	.,	Vents & railings amended railings and rooflights omit					eed as part of a planning. listed n and is not intended for any c evations are based on measure e relied upon to give an accur
T 02076000930		_	PLAN	т		Drawn By Checked By M J JB M J JB M J JB M J JB M J JB M J JB M J JB CR JB					building or conservation ther purpose. of readings and any scaled ate measurement.




urban mesh design lid snewbury street, London Ecila 7hu projects@urbanmeth.com	scale 1:100 @A1 / 1:200@A3	184-192 DRUMMOND ST, N	drawing name PROPOSED ROOF PLAN	I6D PL PRO 03	PLANNING	Revisions First Is: 08/09/16 Rev B 20/12/16 Rev C 21/12/16 Rev C 21/12/16	synbol key	notes This drawing is submitted as part of a planning, liste area constant application and is not intended for any All plans, sections & elevators are based on maximu- dimension should not be relied upon to give an accu
T 02076000930		NWI		C C		Drawn By Checked By VI JB VI JB VJ JB VJ JB		rted building or conservation ny other purpose. surred readings and any scaled currate measurement.

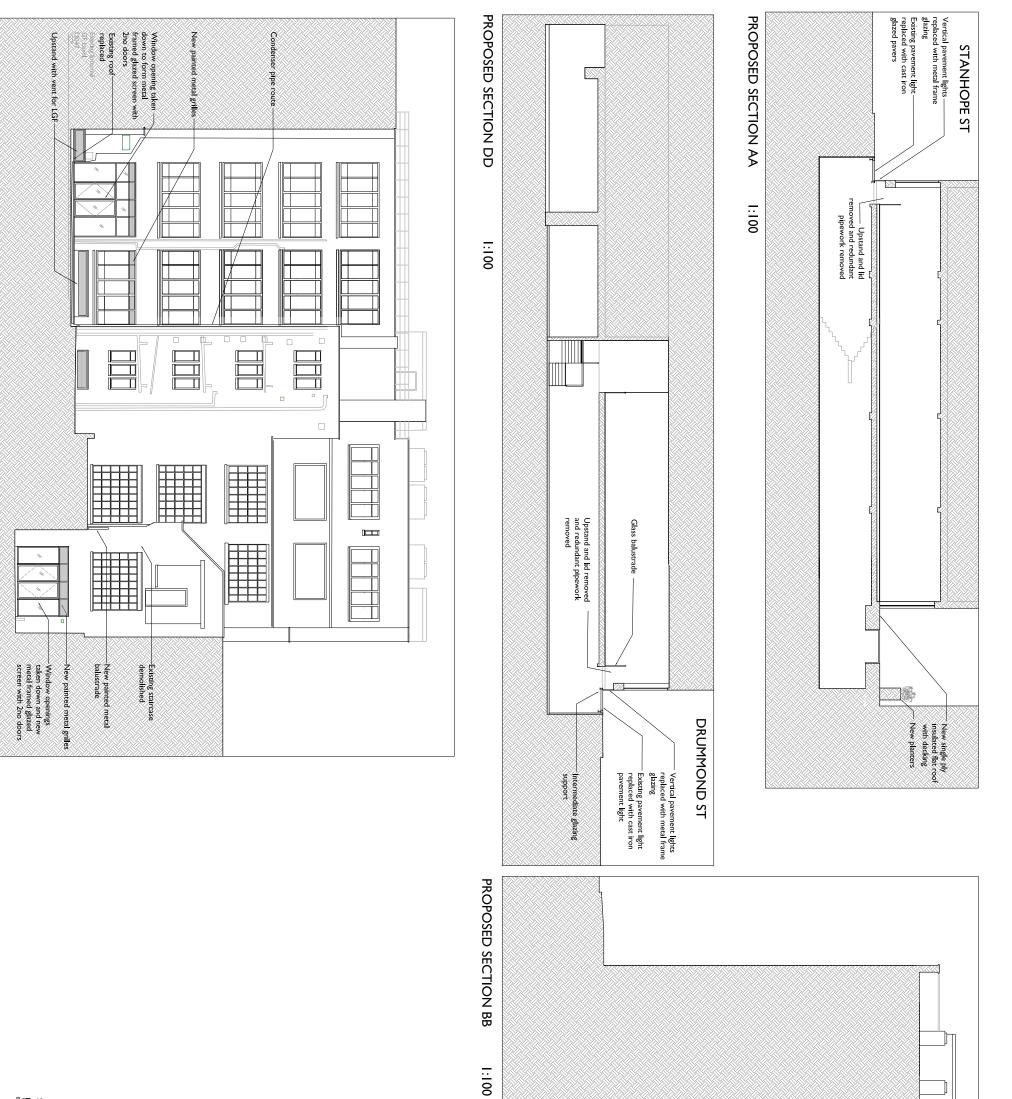
SCALE







scale		drawii	Revision First Iss Rev A Rev D Rev C Rev E Rev F	Symbol	This draw area cons All plans, dimensior
1:100 @A1 / 1:200 @A3 urban mesh design lid "NEWBURY STREET, LONDON ECIA 7H PROJECTI @UTBAMBER .COM	PROPOSED EL Jest 184-192 DRUM	SD PL PRO	sions Iss. 24/08/16 A 08/09/16 Ven B 15/09/16 D 07/10/16 C 07/10/16 C 07/03/17 stree F 08/03/17	bol Key	Ing is submitted ent application a sections & eleva should not be i
I:200 @A3 sh <i>design lid</i>	DRUMMOND ST, N		ts & railings amend t railings omitted		as part of a planning, lis nd is not intended for ar itions are based on meas relied upon to give an ac
Т 020	NWI	TRANK PROVIDENT	ed کو کو کو کو کو کو کو کو کو کو کو کو کو		sted building or conserv ny other purpose. sured readings and any : curate measurement.
76000930			ihecked By JB JB JB JB JB		ervation ny scaled t



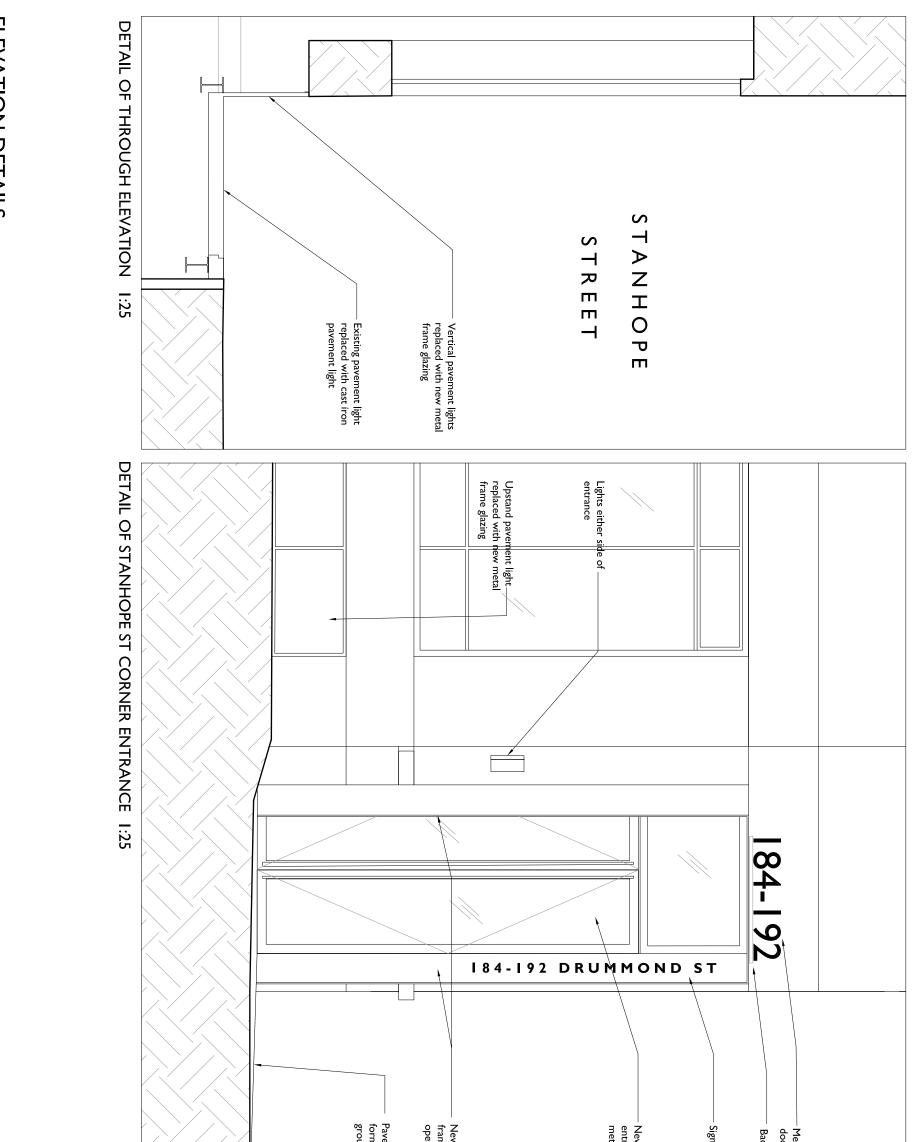
SCALE 2m

PROPOSED REAR ELEVATION

1:100

	an							
I:100 @A1 / 1:200@A3 urban mesh design lid Murwauky STREET. LONDON ECIA 7HU projecti@urbanneth.com		drawing name PROPOSED REAR ELEVATION &	I6D PL PRO 05	struus PLANNING	Revisions Dra First Iss. 24/08/16 Rev A 08/09/16 Vents & railings amended Rev B 15/09/16 Rev D 07/03/17 Doorset on rear elevation Rev D 07/03/17 Doorset on rear demolished Rev E 08/03/17 client comments		symbol key	notes This drawing is submitted as part of a planning, listed building or consen area consent application and is not intrended for any other purpose. All plans, sections & devations are based on measured readings and any dimension should not be relied upon to give an accurate measurement.
Т 02076000930		& SECTION	п		Drawn By Checked By V S J B V S J B V S J B B C R J B B B B B B B B B B B B B B			ling or conservation purpose. adings and any scaled neasurement.

ħ



ELEVATION DETAILS

					ement altered to n level access into und floor unit	w projecting metal ne around door ening	nage to metal frame w metal frame glazed tal frame tal frame	ick lighting to lettering	20			
A3 A3 UN mesh design lu UY STREET, LONDON, ECLA 7HU	project 184-192 DRUMMOND ST. NWI	drawing no rev 16G PL PRO 06 C dwg name PROPOSED ELEVATION DETAILS	status PLANNING	Revisions Drawn By Checked By First Iss. 15/09/16 WI OL Rev A 27/09/16 WI JB Rev B 07/10/16 WI JB Rev C 07/03/17 metal railings omitted CR JB						symbol key	NOTE: These PROPOSED drawings are an amalgamation of three separate surveys. There may be errors	notes All plans, sections & elevations are based on measured readings and any scaled dimension should not be relied upon to give an accurate measurement. Any discrepancies be reported immediately. To be read in conjunction with Strutural Engineers' drawings and Mechanical and Electrical drawings.