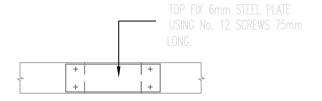
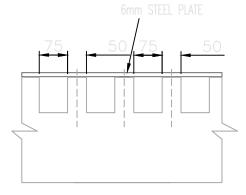


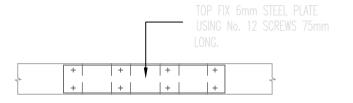
## NOTCH REPAIR DETAIL



PLAN ON NOTCH REPAIR



## MULTI-NOTCH DETAIL 2



PLAN ON MULTI-NOTCH REPAIR

## DO NOT SCALE

Use only written dimension. All dimension must be verified prior to works being put into hand and any discrepancies reported to the originator.

Health and Safety Information

	Details	Sign	Date
Asbestos Survey			
Structural Check/Lifting & Handling			
Site Survey			
Access and Egress/Site Compound			
Hazards Identified			

General Notes

REV	Details of Revision	Date	Sign



29a Montague Street, London WC1B 5BL

Tel: +44(0)20 7636 2885 Fax: +44(0)20 7255 1729

55 Gower Street London

Timber Notch Repairs

BB137 - 2017 - DT02

SEEM A3 Sep '17 PLANNING