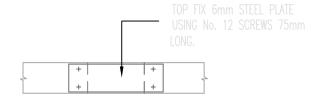
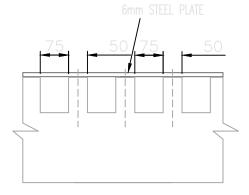


NOTCH REPAIR DETAIL

FOR NOTCHES LIPTO 25mm DEEP AND OVER SERVICES

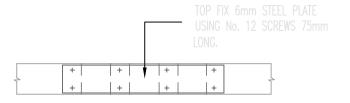


PLAN ON NOTCH REPAIR



MULTI-NOTCH DETAIL 2

FOR NOTCHES UPTO 25mm DEEP AND OVER SERVICES.



PLAN ON MULTI-NOTCH REPAIR

DO NOT SCALE Use only written dimension. All dimension must be verified prior to works being put into hand and any discrepancies reported to the originator. Health and Safety Information Sign Date Asbestos Survey Structural Check/Lifting & Handling Site Survey Access and Egress/Site Compound Hazards Identified General Notes Details of Revision Date Sign

THE BEDFORD ESTATES				
29a Montague Street, London WC1B 5BL Tel: +44(0)20 7636 2885 Fax: +44(0)20 7255 1729				
Project 6 Bayley Street				
Title Timber Notch Repairs				
Drawing No BB002 - 2017 - DT02				
Scale As Shown	Drawn SEEM	Checked	Co-ord chk	
Drawing size A3	Sep '17	Date	Date	
Status PLANNING				