KR05880

Camden High Street

Noise Impact Assessment...

Standard: British Standard 4142: 2014

Site: Camden High Street

Address: 231 Camden High Street

Camden

London

Postcode: NW1 7BU

Customer: DB Green Limited

Address: Brook House

Southdown Business Park

Brooks Road

East Sussex

Postcode: BN7 2BY

Issue: V1.1

Date: 4th August 2017

Status: Current Document

KR Associates (UK) Ltd

Quietly confident...



London: 0203 77 11 368 Manchester: 0161 30 20 593 Southampton: 02380 55 04 55

Revisions...

KR05880 Title		Camden High Street						
		Title	Noise Impact Assessment - Proposed Additional Plant					
Standard			E	British Standard 4142: 2014				
Issue	Date		Details of Revision					
		Description	Report issue for submission to Local Authority					
V1.1	04/08/2017	Signature	Samphia	lation .	Q.			
		Name	Ms. E. Samphier	Miss N Truman	Mr R Scrivener			
		Position	Consultant	Project Manager	Technical Director			

Disclaimer...

This report is strictly confidential and is designed to meet the requirements of the customer. It is not intended for and should not be relied upon by any third party and no responsibility is undertaken to any third party. No Liability is accepted outside the scope of this report in strict accordance with the standard terms and conditions.

KR Associates...

KR Associates (UK) Ltd (Company No. 04813349) registered office at 56 Bassett Green Road, Southampton. SO16 3DX.

London: 0203 77 11 368 Manchester: 0161 30 20 593 Southampton: 02380 55 04 55

Table of Contents....

1. Executive Summary	5
1.1. Instruction	5
1.2. Executive Summary (Repeated at Section 7)	5
1.2.1 Assessment Position	5
1.2.2 Background Noise Measurements	5
1.2.3 Criterion at Assessment Position	5
1.2.4 Mitigation Measures	6
1.2.5 Assessment of Noise Levels	6
1.2.6 Conclusions	6
2. Site Location	7
2.1. General Location of Site	7
2.2. Key Positions (Source, Assessment & Background)	8
2.3. Free Field Source Sound Pressure Levels at 10m	8
2.4. Locations and Distances of Individual Source Positions	g
3. Background Noise Measurements	10
3.1. 24-hour Background Measurements	10
3.2. Modal Analysis of Background Data	10
4. Criterion	11
4.1. National Planning Policy Framework: 2012 ("NPPF")	11
4.1.1 Paragraph 14 - Requirement of Grant Planning Permission	11
4.1.2 Paragraph 123 - Aim of Planning Decisions with respect to Noise	11
4.2. Noise Policy Statement for England: 2010 ("NPSE")	11
4.2.1 Noise Policy Aims	12
4.2.2 Lowest and Significant Observed Adverse Effects (LOAEL & SOAEL)	12
4.3. Night Noise Guidelines ("NNG")	12
4.3.1 Recommendation for Health Protection	12
4.4. ISO 1996 – Part 1: 2016	12
4.4.1 Designation of Day, Evening and Night Time	12
4.4.2 Adjustments to Specific Noise Levels	13
4.5. IEMA Guidelines for Environmental Noise Impact Assessment	13
4.5.1 Description of Effect of Change in Noise Level	13
4.6. WHO – Criterion for Community Noise	14
4.7. British Standard 4142:2014 ("BS4142")	14
4.7.1 Scope of Standard	14
4.7.2 Assessment of Noise	14
4.8. Local Authority	15
4.9. Combined Noise Criterion	15
5. Calculations of Noise Levels	16

5.1. ISO 9613 – Part 2:1996	16
5.1.1 Source Directivity (D _c)	16
5.1.2 Geometric Divergence (A _{div})	16
5.1.3 Ground Absorption (Agr)	16
5.1.4 Atmospheric Absorption (A _{atm})	16
5.1.5 Barrier Effect (A _{bar})	17
5.2. British Standard 4142: 2014 Feature Correction	17
5.3. Calculation of Plant Noise Levels	17
5.3.1 Day Time (07:00 to 19:00)	18
5.3.2 Evening (19:00 to 23:00)	18
5.3.3 Night Time (23:00 to 07:00)	18
6. Assessment of Noise Levels	19
6.1. Night Noise Guidelines	19
6.1.1 ISO 1996 Part 1: 2016	19
6.1.2 Assessment of Average Noise Levels (BS 4142: 2014)	19
7. Conclusions	20
7.1. Assessment Position	20
7.2. Background Noise Measurements	20
7.3. Criterion at Assessment Position	20
7.4. Mitigation Measures	20
7.5. Assessment of Noise Levels	20
7.6. Conclusions	20
7.7. Uncertainty	20
8. Appendix A - BS 4142:2014 Information to Be Reported	21
8.1. a) Competency	21
8.2. b) Source Under Investigation	21
8.3. c) Subjective Impression of Source at Assessment Position	21
8.4. d) Existing Contexts	22
8.5. e) Relative Positions	22
8.6. f) Noise Measurement Equipment Calibration	22
8.7. g) Noise Measurement Equipment Operation Test	23
8.8. h) Weather Conditions	23
8.9. i) Date and Time of Measurements	23
8.10. j) Measurement Time Interval	23
8.11. k) Reference Time Interval	23
8 12 Specific Noise / m) Background Noise / n) Rating / n) Assessment / n) Conclusions	23

1. Executive Summary....

1.1. Instruction

KR Associates (UK) Ltd have been instructed by DB Green Limited to undertake and environmental noise survey at the Camden High Street located at 231 Camden High Street, Camden in London to determine if the installation of the proposed plant will have a significant adverse impact in terms of noise on the local noise sensitive properties.

1.2. Executive Summary (Repeated at Section 7)

1.2.1 Assessment Position

The residential property situated above an adjoining store is located approximately between 13 m and 16 m from the external units located on the ground floor of site. An assessment has been carried out for the external units only as the internal units shall have no impact on the external existing noise levels.

1.2.2 Background Noise Measurements

Background noise measurements were taken at two individual external positions within the site. The first was located on the roof of the site whilst the second was located at the back of house.

Day Time (07:00 – 19:00)		Evening (19:00 – 23:00)			Night Time (23:00 – 07:00)			
L _{Amax,1h}	L _{Aeq,1h}	L _{A90,1h}	L _{Amax,1} h	L _{Aeq,1h}	L _{A90,1h}	L _{Amax,15m}	L _{Aeq,15m}	L _{A90,15m}
41 - 58 dB	51 - 71 dB	44 - 59 dB	53 - 55 dB	56 - 60 dB	55 - 57 dB	44 - 53 dB	47 - 58 dB	45 - 54 dB

1.2.3 Criterion at Assessment Position

NPPF Policy Aim (p 123)	Action	Night Noise Guidelines	ISO 1996: 2016 / IEMA	BS 4142: 2014
Significant Adverse Impact	Avoid	L _{night} 55 dB or more	L _{Aeq, t} +10 dB or more	+10 dB
Adverse Impact	Mitigate	L _{night} 40 – 55 dB	L _{Aeq, t} +3 to +9 dB	+5 dB
Improved Quality of Life	Ideal if Possible	L _{night} 40 dB or less	L _{Aeq, t} +2 dB or less	+0 dB

1.2.4 Noise Threshold

London Borough of Camden evaluate the impact of noise in terms of 'effect levels' which are described in the National Planning Policy Framework and Planning Practice Guidance.

- NOEL No Observed Effect Level
- LOAEL- Lowest Observed Adverse Effect Level
- SOAEL Significant Observed Adverse Effect Level

A basic criteria has been designed on a red, green and amber scale based on the type of noise and the sensitivity of the receptor.

In the case of British Standard 4142:2014 a 'Rating level' should be 10dB below the existing background noise levels.

KR05880 Issue: v1.1 Date: 04 August 2017 Page: 5 of 24

1.2.5 Mitigation Measures

No specific mitigation measures should be required for this site based on the assessment of all external and audible plant.

1.2.6 Assessment of Noise Levels

Day Time (07:00 – 19:00)		Evening (19:00 – 23:00)			Night Time (23:00 – 07:00)			
L _{Aeq,1h}	L _{A90,1h}	BS4142	L _{Aeq,1h}	L _{A90,1h}	BS4142	L _{Aeq,1h}	L _{A90,1h}	BS4142
41 dB	55 dB	-14 dB	41 dB	55 dB	-14 dB	Not Operating		

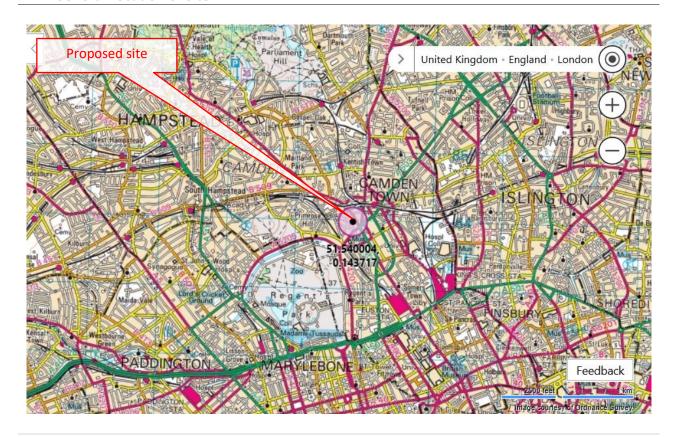
1.2.7 Conclusions

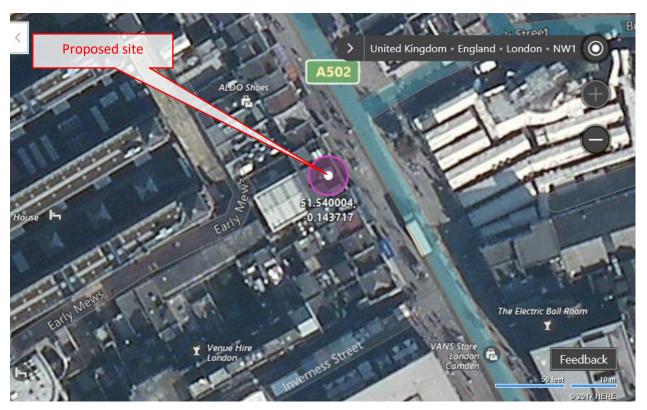
In accordance with paragraph 14 of the National Planning Policy Framework (2012) planning permission should be granted for the proposal as the benefits outweigh any significant adverse impacts in terms of noise from the installation of the proposed additional mechanical equipment.

KR05880 Issue: **v1.1** Date: **04** August 2017 Page: **6** of 24

2. Site Location...

2.1. General Location of Site

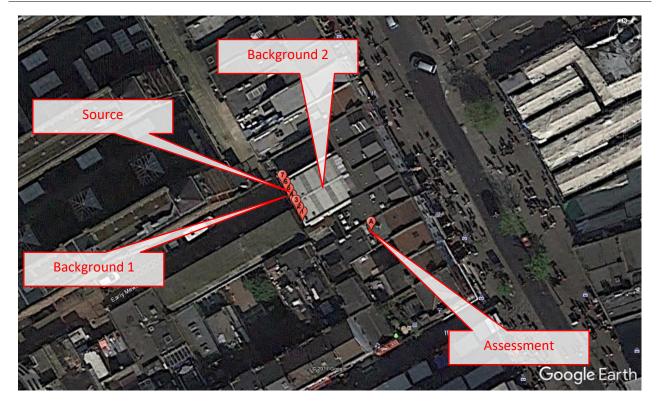




Site Plan (Imagery © Google 2016)

KR05880 Issue: v1.1 Date: 04 August 2017 Page: 7 of 24

2.2. Key Positions (Source, Assessment & Background)



Position	Description	Latitude	Longitude	Elevation
Source	External plant located on the ground floor of site	51.539898 ⁰	-0.143933°	1 m
Assessment	Residential property above adjoining stores	51.539882 ⁰	-0.143758 ⁰	6 m
Background	Measurements were taken at two external positions	50.000000°	1.0001000	1 m

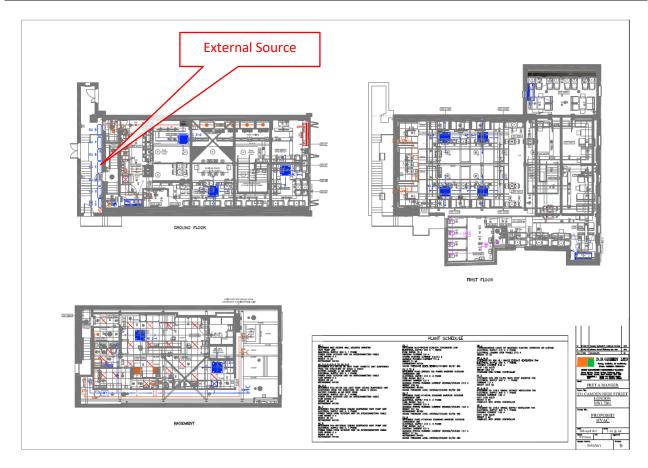
Site Plan (Imagery © Google 2016)

2.3. Free Field Source Sound Pressure Levels at 10m

Source	Description of Source	Sound Pressure Level at 10m – Annex C 13487: 2003				
300100	bescription of source	07:00 - 19:00	19:00 – 23:00	23:00 - 07:00		
Source 1	7 Number AC Units	L _{p(10)} 42 dB	L _{p(10)} 42 dB			
Source 2	Extract 1	L _{p(10)} 43 dB	L _{p(10)} 43 dB			
Source 3	Extract 2	L _{p(10)} 48 dB	L _{p(10)} 48 dB			
Source 4	Extract 3	L _{p(10)} 42 dB	L _{p(10)} 42 dB			
Combined Sou	und Pressure Level at 10m (1 Reflective Surface)	L _{p(10)} 51 dB	L _{p(10)} 51 dB			

KR05880 Issue: v1.1 Date: 04 August 2017 Page: 8 of 24

2.4. Locations and Distances of Individual Source Positions

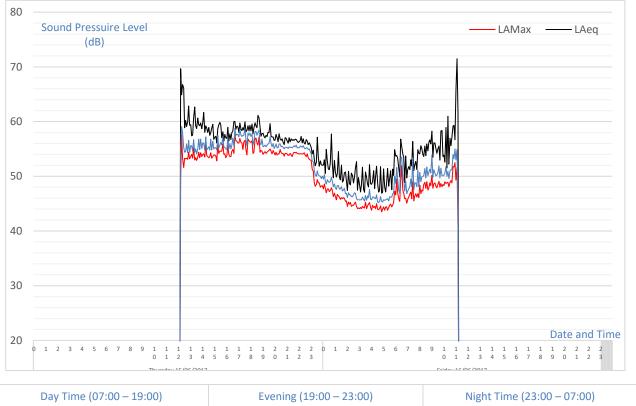


Position	Relative Distance	Latitude	Longitude	Elevation
Source 1	13 m to assessment position	51.539898 ⁰	-0.143933 ⁰	1 m
Source 2	14 m to assessment position	51.539906 ⁰	-0.143942 ⁰	1 m
Source 3	16 m to assessment position	51.539925 ⁰	-0.143960 ⁰	1 m
Source 4	17 m to assessment position	51.539945 ⁰	-0.143976 ⁰	1 m

KR05880 Issue: v1.1 Date: 04 August 2017 Page: 9 of 24

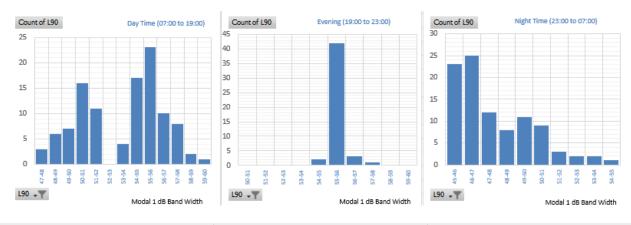
3. Background Noise Measurements...

3.1. 24-hour Background Measurements



Day Time (07:00 – 19:00)		Evening (19:00 – 23:00)			Night Time (23:00 – 07:00)			
L _{Amax,1h}	L _{Aeq,1h}	L _{A90,1h}	L _{Amax,1} h	L _{Aeq,1h}	L _{A90,1h}	L _{Amax,15m}	L _{Aeq,15m}	LA90,15m
41 - 58 dB	51 - 71 dB	44 - 59 dB	53 - 55 dB	56 - 60 dB	55 - 57 dB	44 - 53 dB	47 - 58 dB	45 - 54 dB

3.2. Modal Analysis of Background Data



Day Time (07:00 to 19:00)		Evening (19:00 to 23:00)		Night Time (23:00 to 07:00)	
Standard Deviation (σ)	3.24	Standard Deviation (σ)	0.40	Standard Deviation (σ)	2.10
Geometric Average	54 dB	Geometric Average	55 dB	Geometric Average	48 dB
Modal Value	55 dB	Modal Value	55 dB	Modal Value	46 dB

KR05880 Issue: v1.1 Date: 04 August 2017 Page: 10 of 24

4. Criterion...

4.1. National Planning Policy Framework: 2012 ("NPPF")

The National Planning Policy Framework ("NPPF") published in March 2012 sets out the Government's National Planning Policies for England and how these can be applied by local communities when developing their local plans or deciding planning application to best reflect the needs and priorities of the local communities. Current planning law requires Local Authorities to grant planning applications in accordance with the local development plan unless there are material considerations which require them to reach a different decision for sustainable developments.

4.1.1 Paragraph 14 - Requirement of Grant Planning Permission

"At the heart of the National Planning Policy Framework is a presumption in favour of sustainable development, which should be seen as a golden thread running through both plan-making and decision taking:

For decision-taking this means:

Approving development proposals that accord with the development plan without delay; and

Where the development plan is absent, silent or relevant policies are out-of-date, granting planning permission unless:

Any adverse impact of doing so would significantly and demonstrably outweigh the benefits, when assessed against policies in this Framework taken as a whole."

This report therefore will determine if there is a significant adverse impact in terms of noise from the development and then allow the Local Authority to grant planning permission unless they can demonstrate that the significant adverse impact would outweigh the benefits of the development.

4.1.2 Paragraph 123 - Aim of Planning Decisions with respect to Noise

Paragraph 123 of the NPPF provides the overall aims in terms of noise when determining planning applications.

"Avoid noise from giving rise to significant adverse impacts on health and quality of life as a result of new development;

mitigate and reduce to a minimum other adverse impacts on health and quality of life arising from noise from new development, including through the use of conditions..."

4.2. Noise Policy Statement for England: 2010 ("NPSE")

The "Noise Policy Statement for England" was published in March 2010 by Defra which expands on the requirements of paragraph 123 of the NPPF and clarifies the objectives on the need the manage noise to obtain sustainable developments for the future.

KR05880 Issue: v1.1 Date: 04 August 2017 Page: 11 of 24

4.2.1 Noise Policy Aims

The NPSE details the three main aims to meet the Governments long term vision:

"Through the effective management and control of environmental, neighbour and neighbourhood noise within the context of Government policy in sustainable development:

- Avoid significant adverse impact on health and the quality of life;
- Mitigate and minimise adverse impacts on health and quality of life; and
- Where possible, contribute to the improvement of health and the quality of life."

4.2.2 Lowest and Significant Observed Adverse Effects (LOAEL & SOAEL)

The NPSE provide clarity on the exact aims of the Policy by introducing the following concepts.

"LOAEL – Lowest Observed Adverse Effect Level

This is the level above which adverse effects on health and quality of life can be detected.

SOAEL - Significant Observed Adverse Effect Level

This is the level above which significant adverse effects on health and quality of life occur."

4.3. Night Noise Guidelines ("NNG")

The European Union and the World Health Organisation published the document "Night Noise Guidelines for Europe" in 2009.

4.3.1 Recommendation for Health Protection

"Below the level of 30 dB $L_{night, outside}$ no effects on sleep are observed except for a slight increase in the frequency of body movements during sleep due to night noise.

.... 40 dB Lnight, outside is equivalent to the lowest observed adverse effect level (LOAEL) for night noise.

Above 55 dB the cardiovascular effects become the major public health concern."

For reference the Lnight, outside is the average outside noise level over 8 hour calculated over a year (EU: 2002/49/EC).

4.4. ISO 1996 - Part 1: 2016

This document details the measurement and assessment of environmental noise and details the basic quantities and assessment procedures adopting the principle of Rating Noise Level which is the resultant noise level after various corrections have been applied.

4.4.1 Designation of Day, Evening and Night Time

The document provides guidance on the designation of day time and evening time in section 3.6.1. and 3.6.2:

KR05880 Issue: v1.1 Date: 04 August 2017 Page: 12 of 24

" $L_{day,12\ hours}$ equivalent continuous sound pressure level when the reference time interval is the day Note 2 – A day is normally 12 hours between 7h and 19 h....

 $L_{evening, 4 \ hours}$ equivalent continuous sound pressure level when the reference time interval is the day Note 2 – An evening is normally 4 hours between 19h and 23h

 $L_{night,8\ hours}$ equivalent continuous sound pressure level when the reference time interval is the night "Note 2 – A night is normally 8 hours between 23h and 07h

4.4.2 Adjustments to Specific Noise Levels

The following adjustments are detailed within table A.1 of Annex A which enable the calculation of the Rating Level from the Specific Noise level

Туре	Specification	Level Adjustment – dB
	Regular Impulsive	+ 5 dB
Source Character	Highly Impulsive	+ 12 dB
	Prominent Tones	+ 3 dB to + 6 dB
	Evening (19:00 to 23:00)	+5 dB
Time Period	Night Time (23:00 to 07:00)	+10 dB
	Weekend Day Time (07:00 to 19:00)	+5 dB

For reference the impulsivity and tones must be clearly audible at the assessment position and to this end the specific noise level must not be more than 3 dB below the existing residual noise level to allow the inclusion of the source character adjustment.

4.5. IEMA Guidelines for Environmental Noise Impact Assessment

The Institute of Environmental Management and Assessment ("IEMA") document entitled "Guidelines for Environmental Noise Impact Assessment" version 1.2 dated November 2014 describes the methodology for undertaking a noise impact assessment and an outline procedure for rating the significance of the likely impact based on the change in the overall noise levels.

4.5.1 Description of Effect of Change in Noise Level

Noise Level Change (dB)	Subjective Response	Significance
0.1 – 2.9	Barely perceptible	Minor Impact
3.0 – 5.9	Noticeable	Moderate Impact
6.0 – 9.9	Up to a doubling of loudness	Substantial Impact
10.0 or more	More than a doubling of loudness	Major Impact

KR05880 Issue: v1.1 Date: 04 August 2017 Page: 13 of 24

4.6. WHO – Criterion for Community Noise

The World Health Organisation document entitled "Guidelines for Community Noise" published in 1999 suggests that a maximum level of L_{AMax} 60 dB at a distance of 1m from a bedroom window is a suitable criterion to avoid sleep disturbance during the night time period. The document clarifies this is for a single event at paragraph 4.3.1. of the document. Usefully the document provides some overall guidance and commentary at paragraph 4.2.7.

"The annoyance response to noise is affected by several factors, including equivalent sound pressure level and the highest sound pressure level of the noise, the number of such events, and the time of day.....

During the daytime, few people are seriously annoyed by activities with LAeq levels below 55 dB; or moderately annoyed with LAeq levels below 50 dB.....

It is emphasized that for intermittent noise it is necessary to take into account the maximum sound pressure level as well as the number of events"

4.7. British Standard 4142:2014 ("BS4142")

4.7.1 Scope of Standard

In the assessment of the proposed plant, consideration has been given to the scope of British Standard 4142:2014, which in section 1, details applicability of this standard to rating assessing sound of an industrial and/or commercial nature.

"The determination of noise amount to a nuisance is beyond the scope of this British Standard.

The standard is not intended to be applied to the derivation of indoor sound levels arising from sound levels outside, or the assessment of indoor sound levels."

It is considered appropriate that both the background noise levels and the rating noise levels obtained fall within the scope of British Standard 4142:2014 by using outdoor sound levels to assess the effect of sound on local residents.

4.7.2 Assessment of Noise

British Standard 4142:2014 outlines a general consideration and 3 levels of impact based on the calculated assessment level:

"Typically, the greater [the] difference, the greater the magnitude of the impact.

- A difference of around +10 dB or more is likely to be an indication of a significant adverse impact, depending on the context.
- A difference of around +5dB is likely to be an indication of an adverse impact, depending on the context.
- Where the rating level does not exceed the background sound level, this is an indication of the specific sound source having a low impact, depending on the context."

KR05880 Issue: v1.1 Date: 04 August 2017 Page: 14 of 24

4.8. Local Authority

London Borough of Camden were unable to be contacted but based on the existing background levels the assessment will need to comply with British Standard 4142:2014.

4.9. Combined Noise Criterion

Taking the above documents into account it would be recommended that consideration is given to the following criteria:

NPPF Policy Aim (p 123)	Action	Night Noise Guidelines	ISO 9613: 2016 / IEMA	BS 4142: 2014
Significant Adverse Impact	Avoid	L _{night} 55 Db or more	L _{Aeq, t} +10 dB or more	+10 dB
Adverse Impact	Mitigate	L _{night} 40 – 55 dB	L _{Aeq, t} +3 to +9 dB	+5 dB
Improved Quality of Life	Ideal if Possible	L _{night} 40 dB or less	L _{Aeq, t} +2 dB or less	+0 dB

KR05880 Issue: v1.1 Date: 04 August 2017 Page: 15 of 24

5. Calculations of Noise Levels...

5.1. ISO 9613 - Part 2:1996

The International Standards Organisation ("ISO") published ISO 9613 – Part 2: 1996 entitled "Acoustics – Attenuation of sound during propagation outdoors – Part 2: General method of calculations" which details the corrections that are required to established the resultant noise levels of the existing and proposed plant at the assessment position.

5.1.1 Source Directivity (D_c)

A correction is made to account for the location of the source and the effect of additional reflective surfaces excluding the ground and is contained within section 6 of ISO 9613 – Part 2:1996.

Number of Surfaces	Correction in dB (D _c)
1 Reflective Surface	+3 dB
2 Reflective Surfaces	+6 dB
3 Reflective Surfaces	+9 dB

5.1.2 Geometric Divergence (Adiv)

A correction is made for the distance between the source and assessment position using the following formula defined in section 7.1 of ISO 9613-Part 2:1996.

Formula	Symbols
	A _{div} = Reduction due to Geometric Divergence (dB)
$A_{div} = 20 \cdot Log_{10} (d/d_0) + 11$	d = Distance from source to receiver (m)
	d_0 = reference distance (1m)

5.1.3 Ground Absorption (Agr)

A correction is made for the effect of the ground between the source and receiver depending on whether it is considered hard or soft ground.

Type of ground	Correction in dB (A _{gr})		
Hard Ground	+ 3 dB		
Soft Ground	+ 0 dB		

5.1.4 Atmospheric Absorption (A_{atm})

As the source was less than 100m from the receiver position (assessment position) no correction was made for atmospheric absorption.

KR05880 Issue: v1.1 Date: 04 August 2017 Page: 16 of 24

5.1.5 Barrier Effect (Abar)

A correction is made for any barrier in the direct line of site between the source and the assessment position and is detailed in section 7.4 of ISO 9613-Part 2:1996. For clarity the K_{met} meteorological correction has been ignored and C_2 equals 40 and C_3 equals 1.

Formula	Symbols
	A _{bar} = Effective barrier attenuation (dB)
	A _{gr} = Total Ground Absorption (dB)
$A_{bar} = 10 \cdot Log_{10} [3 + (40 \cdot \delta / \lambda) - A_g]$	*Note 1: Only apply the A_{gr} correction if $A_{gr} > 0$
	δ = Path difference (m)
*Note 1	a = Distance from source to barrier head (m)
	b = Distance from barrier head to assessment position (m)
where $\delta = a + b - r$	r = Distance from source to assessment position (m)
and $\lambda = c / f$	λ = Wavelength of sound (m)
	c = Speed of sound – Assumed to be 342 ms ⁻¹
	f = Octave band centre frequency (Hz)

5.2. British Standard 4142: 2014 Feature Correction

It is appropriate to add a character correction where there is a new source that cannot be measured in line with BS4142:2014. The 3 methods for approaching this are the subjective, objective, and reference methods. In this report the subjective method is used.

Section 9.2 Subjective Method	Perceptibility to noise sensitive façades	Correction
	Not tonal	+0
Tonality	Just perceptible	+2
Ranging from not tonal to prominently tonal	Clearly perceptible	+4
	Highly perceptible	+6
	Not impulsive	+0
Impulsivity Considering both the rapidity and any overall	Just impulsive	+3
change in sound levels	Clearly impulsive	+6
	Highly impulsive	+9
Readily Distinctive	Is not present	+0
Characteristic is neither tonal nor impulsive	Is present	+3
Intermittency	Is not present	+0
Identifiable "on/off" conditions	ls present	+3

5.3. Calculation of Plant Noise Levels

KR05880 Issue: v1.1 Date: 04 August 2017 Page: 17 of 24

5.3.1 Day Time (07:00 to 19:00)

		Source		ISO 9613 – Part 2: 1996 Corrections			S	Assessment
Ref	Description	L _w	D _c	A _{div}	Agr	A _{atm}	A _{bar}	Lp
1	7 Number AC Units	70 dB	+3 dB	-34 dB	+3 dB	-0 dB	-9 dB	34 dB
2	Extract 1	71 dB	+3 dB	-34 dB	+3 dB	-0 dB	-9 dB	34 dB
3	Extract 2	76 dB	+3 dB	-35 dB	+3 dB	-0 dB	-9 dB	38 dB
4	Extract 3	70 dB	+3 dB	-36 dB	+3 dB	-0 dB	-9 dB	31 dB
тот	Total Noise Levels	79 dB	-38 dB				41 dB	

5.3.2 Evening (19:00 to 23:00)

		Source	ISO 9613 – Part 2: 1996 Corrections			Assessment		
Ref	Description	L _w	D _c	A _{div}	Agr	A _{atm}	A _{bar}	Lp
1	7 Number AC Units	70 dB	+3 dB	-34 dB	+3 dB	-0 dB	-9 dB	34 dB
2	Extract 1	71 dB	+3 dB	-34 dB	+3 dB	-0 dB	-9 dB	34 dB
3	Extract 2	76 dB	+3 dB	-35 dB	+3 dB	-0 dB	-9 dB	38 dB
4	Extract 3	70 dB	+3 dB	-36 dB	+3 dB	-0 dB	-9 dB	31 dB
тот	Total Noise Levels	79 dB	-38 dB				41 dB	

5.3.3 Night Time (23:00 to 07:00)

The proposed plant will not be operating during the night time period.

KR05880 Issue: v1.1 Date: 04 August 2017 Page: 18 of 24

6. Assessment of Noise Levels...

6.1. Night Noise Guidelines

Night Noise Guidelines	Day Time - 07:00 to 19:00	Evening – 19:00 to 23:00	Night Time – 23:00 to 07:00
Specific Sound	L _{Aeq,1 hour} 41 dB	L _{Aeq,1 hours} 41 dB	
NPPF – Improve Quality of Life	Less than L _{Aeq,1 hour} 40 dB	Less than L _{Aeq,1 hour} 40 dB	Not Operating
NPPF – Paragraph 123	Does Not Comply	Does Not Comply	

6.1.1 ISO 1996 Part 1: 2016

ISO 1996 – Part 1: 2016	Day Time - 07:00 to 19:00	Evening – 19:00 to 23:00	Night Time – 23:00 to 07:00
Specific Sound	L _{Aeq,1 hour} 41 dB	L _{Aeq,1 hours} 41 dB	
Adjustment - Regular Impulsive	+0 dB	+0 dB	-
Adjustment – Tonal	+0 dB	+ 0 dB	-
Adjustment - Time Period	+0 dB (Day Time)	+5 dB (Evening)	_
Rating Levels	L _{Aeq,1 hour} 41 dB	L _{Aeq,1 hours} 41 dB	Not Operating
Residual Sound Levels	L _{Aeq,1 hour} 54 dB	L _{Aeq,1 hours} 55 dB	Not Operating
Rating + Residual	L _{Aeq,1 hour} 54.2 dB	L _{Aeq,1 hours} 55.2 dB	_
Increase in Residual Noise	+ 0.2 dB	+ 0.2 dB	_
IEMA Significance	+2 dB (No Impact)	2 dB (No Impact)	-
NPPF – Paragraph 123	Complies	Complies	

6.1.2 Assessment of Average Noise Levels (BS 4142: 2014)

BS 4142: 2014	Day Time - 07:00 to 19:00	Evening – 19:00 to 23:00	Night Time – 23:00 to 07:00
Residual Noise Levels	L _{Aeq,1 hours} 54 dB	L _{Aeq,1 hours} 55 dB	
Specific Noise Levels	L _{Aeq,1 hours} 41 dB	L _{Aeq,1 hours} 41 dB	-
Impulsivity Feature	+0 dB	+0 dB	-
Tonality Feature	+0 dB	+0 dB	-
Rating Noise Levels	L _{Aeq,1 hours} 41 dB	L _{Aeq,1 hours} 41 dB	Not Operating
Background Noise Levels	L _{A90,1 hours} 55 dB	L _{A90,1 hours} 55 dB	-
BS 4142 Assessment	-14 dB	-14 dB (Low Impact)	-
NPPF – Paragraph 123	-0 dB (Low Impact)	-0 dB (Low Impact)	-
Uncertainty (95% Confidence, k=2)	+- 1.92 dB	+- 1.64 dB	-

KR05880 Issue: v1.1 Date: 04 August 2017 Page: 19 of 24

7. Conclusions...

7.1. Assessment Position

The nearest assessment position is the residential property above the adjoining stores which is located between 13 m and 16 m from the external plant located on the ground floor of site.

7.2. Background Noise Measurements

Day	Day Time (07:00 – 19:00)		Evening (19:00 – 23:00)		Night Time (23:00 – 07:00)			
L _{Amax,1h}	L _{Aeq,1h}	L _{A90,1h}	L _{Amax,1} h	L _{Aeq,1h}	L _{A90,1h}	L _{Amax,15m}	L _{Aeq,15m}	LA90,15m
41 - 58 dB	51 - 71 dB	44 - 59 dB	53 - 55 dB	56 - 60 dB	55 - 57 dB	44 - 53 dB	47 - 58 dB	45 - 54 dB

7.3. Criterion at Assessment Position

NPPF Policy Aim (p 123)	Action	Night Noise Guidelines	ISO 9613: 2016 / IEMA	BS 4142: 2014
Significant Adverse Impact	Avoid	L _{night} 55 dB or more	L _{Aeq, t} +10 dB or more	+10 dB
Adverse Impact	Mitigate	L _{night} 40 – 55 dB	L _{Aeq, t} +3 to +9 dB	+5 dB
Improved Quality of Life	Ideal if Possible	L _{night} 40 dB or less	L _{Aeq, t} +2 dB or less	+0 dB

7.4. Mitigation Measures

No specific mitigation measures should be required for this site.

7.5. Assessment of Noise Levels

Day 1	Γime (07:00 – 1	.9:00)	Ever	ning (19:00 – 23	3:00)	Night	Time (23:00 –	07:00)
L _{Aeq,1h}	L _{A90,1h}	BS4142	L _{Aeq,1h}	L _{A90,1h}	BS4142	L _{Aeq,1h}	LA90,1h	BS4142
41 dB	55 dB	-14 dB	41 dB	55 dB	-14 dB	Not Operating		

7.6. Conclusions

In accordance with paragraph 14 of the National Planning Policy Framework (2012) planning permission should be granted for the proposal as the benefits outweigh any significant adverse impacts from the installation of the proposed additional mechanical equipment.

7.7. Uncertainty

Day Time (07:00 – 19:00)	Evening (19:00 – 23:00)	Night Time (23:00 – 07:00)
+-1.92 dB (k=2, 95% Confidence)	+-1.64 dB (k=2, 95% Confidence)	+-1.81 dB (k=2, 95% Confidence)

KR05880 Issue: v1.1 Date: 04 August 2017 Page: 20 of 24

8. Appendix A - BS 4142:2014 Information to Be Reported...

8.1. a) Competency

	Name	Role	Competency
1)	Ms. E. Samphier	Trainee Consultant	Currently undertaking the IOA Diploma
	Mr. R. Scrivener	Director	Master of Science Degree in Acoustics and Noise Control (MSc) Member of the Institute of Acoustics (MIOA)

8.2. b) Source Under Investigation

	Source Number		Description			
1)	Source 1	7 Number AC Units				
	Source 2	Extract 1 Extract 2				
	Source 3					
	Source 4	Extract 3				
	Description of Source	Source Location	Hours of Operation	Mode of Operation		
	Source 1		07:00 - 23:00	Continuously on Demand		
	Source 2	External plant located on the ground floor of site				
	Source 3					
2) 3)	Source 4					
4) 5)	Description of Operation	Period	Conditions	Load		
		Day Time (07:00 to 19:00)	Ambient Temp 32°C	Maximum Load (100%)		
_	All Sources	Evening (19:00 to 23:00)	Ambient Temp 28°C	Part Load (60%)		
		Night Time (23:00 to 07:00)	Ambient Temp 24°C	Part Load (40%)		
	Description of Premises	Commercial premises located amongst a parade of commercial based properties with so residential properties situated above.				

8.3. c) Subjective Impression of Source at Assessment Position

1)	Dominance	Source will not be dominant at residential facade
-/	Audibility	Source will not be audible at residential facade
2)	Residual Noise Sources	Residual noise due to local road traffic

KR05880 Issue: v1.1 Date: 04 August 2017 Page: 21 of 24

8.4. d) Existing Contexts

	Type of Receptor	Period	Sensitivity	Description
		Day Time (07:00 to 19:00)	Low	Noise can disturb outside amenity space and internal living space
1)	Residential	Evening (19:00 to 23:00)	Moderate	Noise can interrupt people trying to get to sleep
		Night Time (23:00 to 07:00)	High	Noise can disturb sleeping

8.5. e) Relative Positions

		Reside	ntial property above adjoining stor	res			
1)	Assessment Position	BS 4142:2014 Criteria	Details	Compliance with Criteria			
		Section 6	1.0m from façade (external)	Position is valid			
2)	Source Measurement		and power levels were supplied by evels were established in accordan				
	Justification	The client sup	plied the noise levels for the propo	osed plant			
	Background Position	Measureme	Measurements were taken at two external positions				
		BS 4142:2014 Criteria	Details	Compliance with Criteria			
		Section 6.2	3.5m to any reflecting surface	Complies			
2)		Section 6.2	Height 1.2m to 1.5m	Complies			
3)	Justification	Section 6.2	1st floor 1m to facade	Not applicable			
		Section 6.2	Measurement Height	3.5			
		Section 0.2	Distance to Reflecting Surface	1.0			
		In order to record remote ba	ote background levels the noise meter had to be left in a secure				
		position. The position represented the assessment position with the constraints of the site.					
4)	Topography, surfaces etc.	Hard and Flat					
5)	Relative Distances	The plant is located approx	kimately 13.3 m to 15.7 m from the	e assessment position.			
6)	Dimensioned sketch		See maps and images				

8.6. f) Noise Measurement Equipment Calibration

1)	Туре	Sound Level Meter	Microphone	Calibrator
-,	Турс	KRE/002/01 - 2250	KRE/002/03 - 4189	KRE/002/04 -4231
2)	Manufacturer	Bruel and Kjaer	Bruel and Kjaer	Bruel and Kjaer
3)	Serial Number	2479672	2470299	2463714
4)	Certificate Number	Certificate: 09233	Certificate: 09233	Certificate: 676
4)	Calibration Date=	07-Jun-16	07-Jun-16	07-Jun-16

KR05880 Issue: v1.1 Date: 04 August 2017 Page: 22 of 24

8.7. g) Noise Measurement Equipment Operation Test

1)	Ref. Level of Calibrator	94 dB
2)	Meter Reading Before	94 dB – Meter operation checked. Meter in good working order.
-/	Meter Reading After	94 dB - Meter operation checked. Meter in good working order.

8.8. h) Weather Conditions

1)	Wind Speed	See weather information
1)	Wind Direction	variable
2)	Temperature Inversion	Unlikely to have occurred
3)	Precipitation	None
4)	Fog	None
5)	Wet Ground	Not within the measurement
6)	Frozen Ground or Snow	Not within the measurement period
7)	Temperature	16-24
8)	Cloud Cover	Partly Cloudy

8.9. i) Date and Time of Measurements

1)	Source Measurements	Unknown
	Background Measurements	15-Jun-17

8.10. j) Measurement Time Interval

1)	Source Measurements	T _m = 15 minutes	
	Background Measurements	Day Time (07:00 to 19:00)	T _m = 12 hours
		Evening (19:00 to 23:00)	T _m = 4 hours
		Night Time (23:00 to 07:00)	T _m = 8 hours

8.11. k) Reference Time Interval

1)	Reference Time Interval	Day Time (07:00 to 19:00)	T _r = 1 hour
		Evening (19:00 to 23:00)	T _r = 1 hour
		Night Time (23:00 to 07:00)	T _r = 15 minutes

8.12. I) Specific Noise / m) Background Noise / n) Rating / o) Assessment / p) Conclusions

These details are all included within the body of the report and are not replicated within this section.

KR05880 Issue: v1.1 Date: 04 August 2017 Page: 23 of 24





London: 0203 77 11 368 Manchester: 0161 30 20 593 Southampton: 02380 55 04 55