ITEM 01 (Qty 2)


New pictorial panels to existing gibbet.

New GK green panel to fit into top of gibbet with 3D half crown and built up letters.

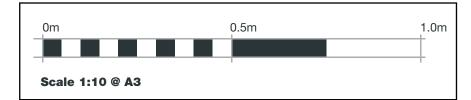
Pictorial panel to display a gold vinyl background with raised 2D 'plough' content.

Remove TW footer.

Illuminated by 2No. black cowl lights.



0m .5m 1m 1.5m 2m Scale 1:20 @ A3



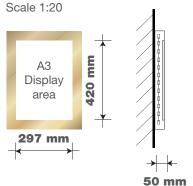
ITEM 02 (Qty 2)

Antique effect plaque.
An engraved and infilled brass plaque complete with a timber backing board.
Scale 1:10



ITEM 03 (Qty 2)

An internally illuminated A3 brass menu case. LED illumination.



ITEM 04A (Qty 1)

A new non illuminated fascia sign to replace existing. Scale 1:25

THIS FASCIA REQUIRES 6no. 150mm STAND OFF BRACKETS



SHEET 1 OF 4

PLANNING

GREENE KING

THE PLOUGH

27 MUSEUM STREET LONDON WC1A 1LH

123970 (Rev B)

10/08/17 - SRL



ALL FASCIAS NEED 20mm UPSTAND ADDING



.5m 1m 1.5m 2m Scale 1:20 @ A3

Typical lighting position for ITEMS 04C, 04D & 04E (fixed above the black cornice line)

380

ITEM 04C (Qty 1)

A new externally illuminated fascia sign to replace existing. Scale 1:20







mm

380



3085 mm ALL FASCIAS NEED 20mm UPSTAND ADDING



A new externally illuminated fascia sign to replace existing. Scale 1:20





ALL FASCIAS NEED 20mm UPSTAND ADDING

ITEM 04E (Qty 1)

A new externally illuminated fascia sign to replace existing. Scale 1:20







380 mm THE PLOUGH

ALL FASCIAS NEED 20mm UPSTAND ADDING

5460 mm

SHEET 2 OF 4

PLANNING

GREENE KING

THE PLOUGH 27 MUSEUM STREET LONDON

WC1A 1LH


123970 (Rev B)

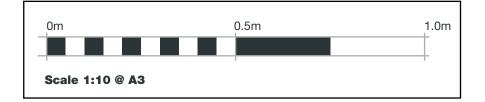
10/08/17 - SRL



ITEM 05 (Qty 1)

Replace existing curved history board. Flat aluminium panel bent around corner inside black frame. Fixed around edges with brass screws and caps. Scale 1:10





SHEET 3 OF 4

PLANNING

GREENE KING

THE PLOUGH

27 MUSEUM STREET LONDON WC1A 1LH

123970 (Rev B)

10/08/17 - SRL





GREENE KING

THE PLOUGH
27 MUSEUM STREET
LONDON

123970 (Rev B)

10/08/17 - SRL

WC1A 1LH



IN THE PLOUGH WAR