### make

1202\_Gloucester Lodge\_Planning Application **Drawing List -Application D Total Number of Drawings Issued** 21 Issued **Schedules** PD0000 **Drawing List** A1 00 - 01 - - - 02 03 04 05 **Location and Site Plan** PD0010 Existing site plan A1 00 - 01 - - - - - -PD0011 Proposed site plan 1:1250 A1 00 - 01 - - - - - -**Existing GA Plans, Elevations and Sections** PD0999 Existing lower ground - 01 - - - - - -PD1000 1:50 Existing upper ground - 01 - - - - - - -**PD1000A** Existing upper ground forecourt 1:50 A1 00 - 01 - - - - - -PD1001 Existing first floor 1:50 A1 00 - 01 - - - - - -PD1002 Existing second floor 1:50 A1 00 - 01 - - - - - -PD1003 Existing roof plan A1 00 - 01 - - - - - -PB1100 Existing elevation 01 1:50 A1 00 - 01 - - - - - -PD1101 Existing elevation 02 - 01 - - - - - -PD1200 Existing section E 1:50 A1 00 - 01 - - - - - -PD1201 Existing section B 1:50 A1 00 - 01 - - - - - -PD1202 Existing section A 1:50 - 01 - - - - - - -PD1203 Existing section C A1 00 - 01 - - - - - -PD1204 Existing section F A1 00 - 01 - - - - - -Existing section D PD1205 A1 00 - 01 - - - - - -**Demolition GA Plans. Elevations and Sections** PD1499 Demolition lower ground floor plan A1 - - 00 - - 01 - - - 02 PD1500 Demolition ground floor plan A1 - - 01 - - - - - - 02 A1 - - 00 - - - - - - 01 PD1501 Demolition first floor plan 1:50 A1 - - 00 - - - - - - 01 PD1502 Demolition second floor plan A1 - - 00 - - - - - - 01 PD1503 Demolition roof plan PD1601 Demolition elevation 02 1:50 A1 - - 00 - - - - - -\_ \_ \_ \_ \_ \_ \_ \_ \_ PD1701 Demolition section B 1:50 A1 - - 00 - - - - - -PD1703 A1 - - 00 - - - - - -Demolition section C 1:50 PD1704 Demolition section F 1:50 A1 - - 00 - - - - - -**Proposed GA Plans, Elevations and Sections** PD1998 Proposed basement A1 00 - 01 - 02 03 - - - 04 PD1999 A1 00 01 02 - - 03 04 05 - - 06 Proposed lower ground 1:50 PD2000 Proposed upper ground A1 00 01 02 - - - - - - 03 PD2000A A1 00 01 02 - - - 03 - - 04 Proposed upper ground forecourt PD2001 Proposed first floor 1:50 A1 00 01 02 - 03 - - - - 04 PD2002 A1 00 01 02 - - - - - 03 Proposed second floor 1:50 Proposed roof plan A1 00 01 02 - - - - - 03 PD2003 PB2100 Proposed elevation 01 A1 00 - 01 - - - - - 02 1:50 A1 00 - 01 - - - - - 02 PD2101 Proposed elevation 02 1:50 PD2200 A1 00 - 01 - - - - - 02 Proposed section E 1:50 PD2201 Proposed section B A1 00 01 02 03 - - - - - 04 PD2202 Proposed section A A1 00 01 02 - - - - - 03 A1 00 - 01 - - - - - 02 PD2203 Proposed section C 1:50 A1 00 01 02 03 - - - - - 04 PD2204 Proposed section F 1:50 A1 00 01 02 - 03 04 05 - - 06 07 PD2205 Proposed section D 1:50 Typical raised garden section A1 - - - - - - - 00 - -PD3910

General Notes

1. Dimensions are in millimetres unless stated otherwise.

2. Levels are in metres AOD unless stated otherwise.

3. Dimensions govern. Do not scale off drawing.

4. All dimensions to be verified on site before proceeding.

5. All discrepancies to be notified in writing to Make Limited.

© Make Limited 2015

)5	18.07.17	S.73 Minor amendment	KG
)4	16.11.16	Planning submission	KG
3	15.11.16	Planning submission	KG
2	08.11.16	Planning submission	KG
)1	12.08.16	Planning submission	KG
0	30.06.16	For Pre-application	JC
Rev	Date	Reason For Issue	Chk

#### **PLANNING**

DRAWING STATUS

# make

32 Cleveland Street, London, W1T 4JY

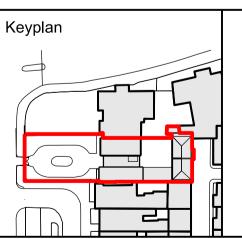
tel +44 (0) 20 7636 5151

info@makearchitects.com

www.makearchitects.com

Client

Mr M Namaki 56 Cumberland Terrace London NW1 4HJ



North

Project

Gloucester Lodge Regents Park

Drawing Title Drawing List

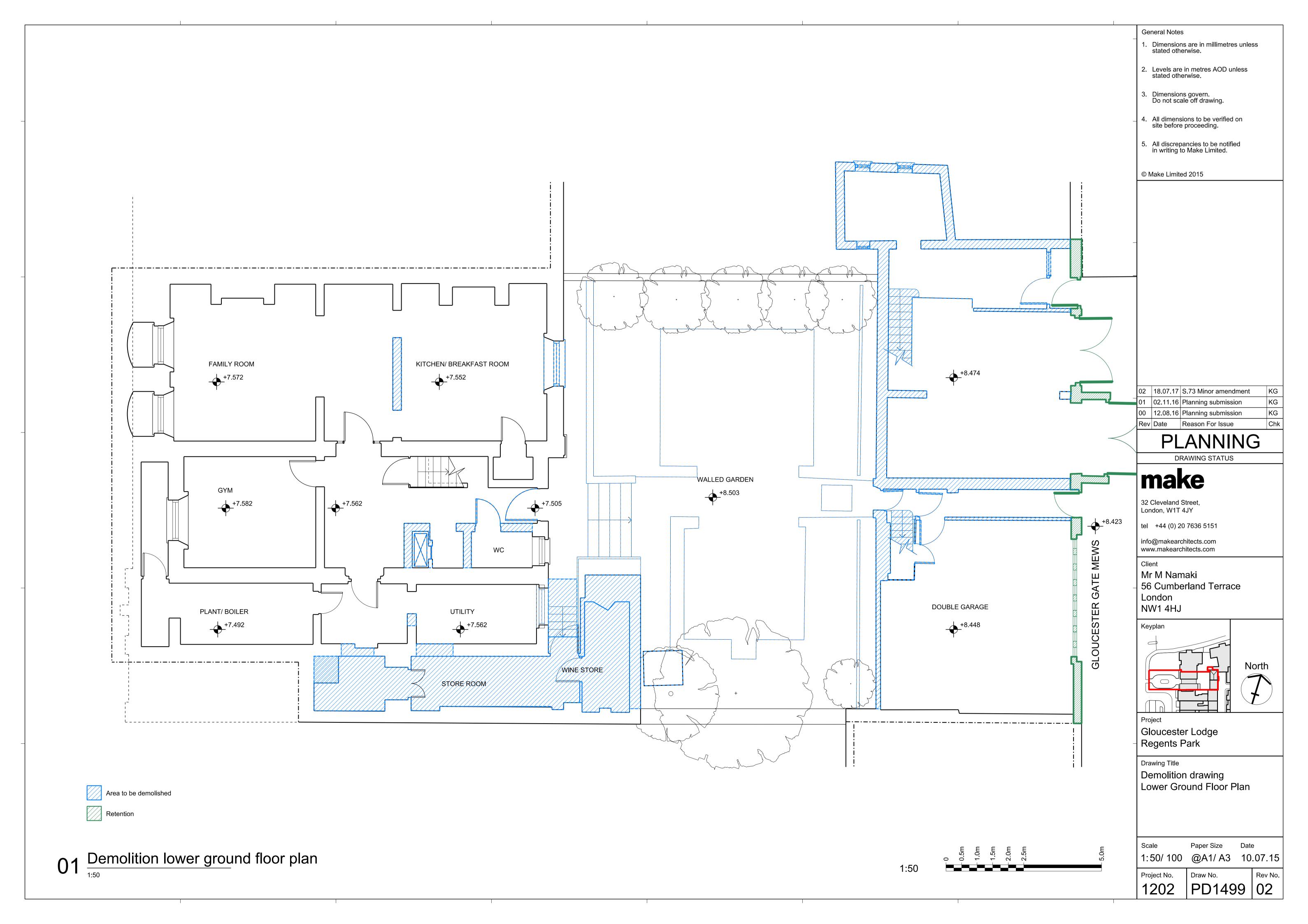
Scale NTS Paper Size Date @A1/ A3 10.07.15

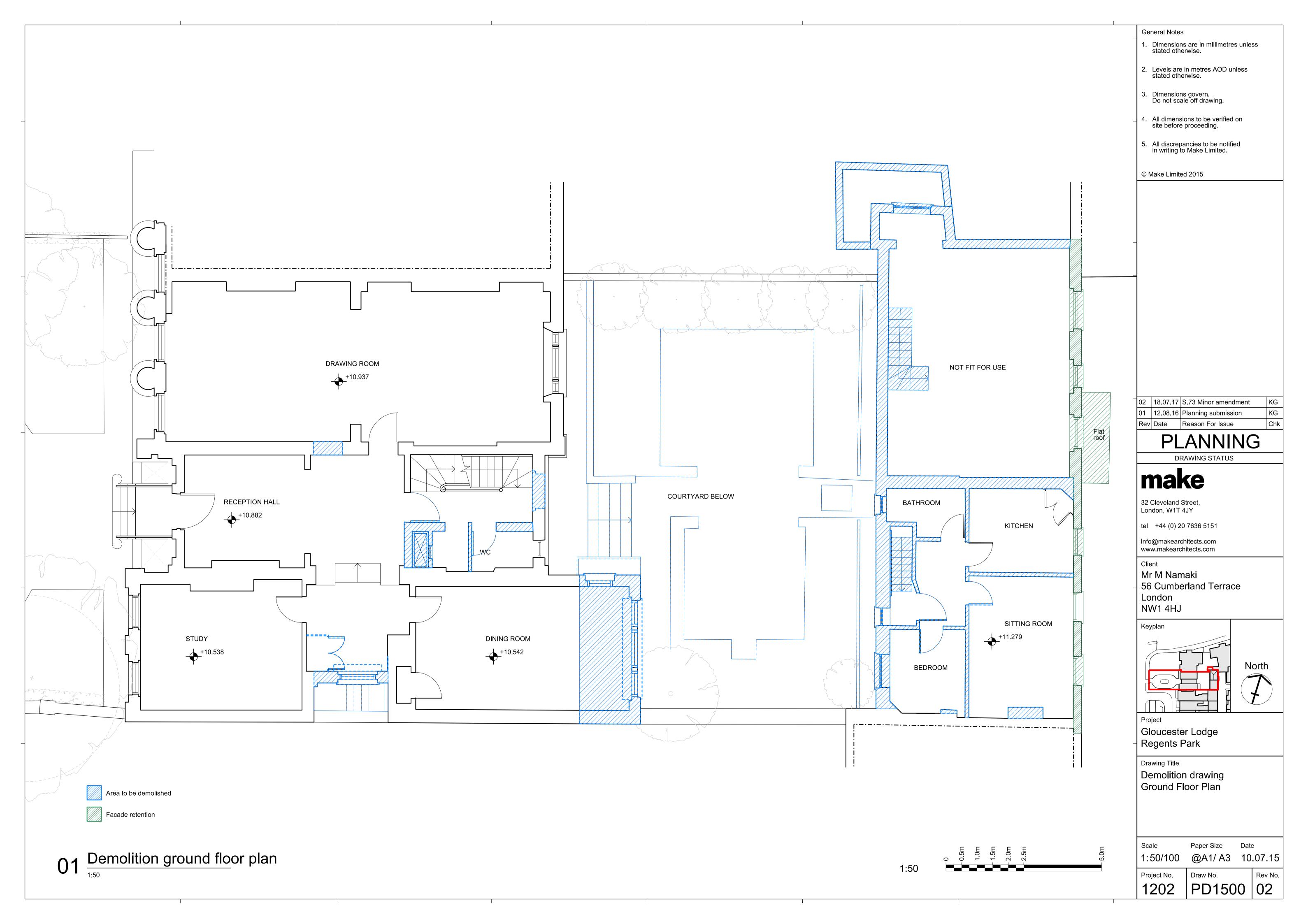
Rev No.

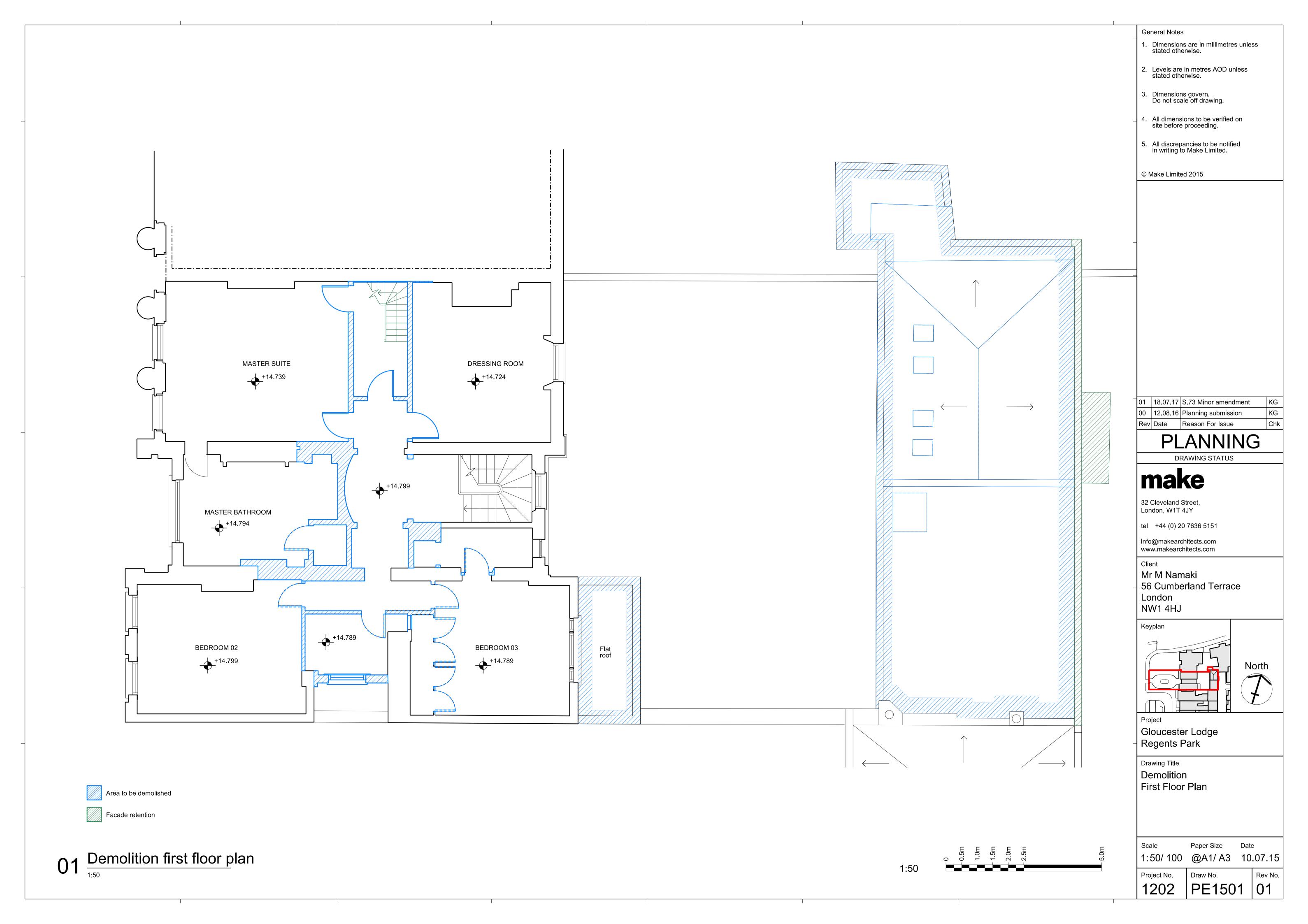
Draw No. Project No. 1202

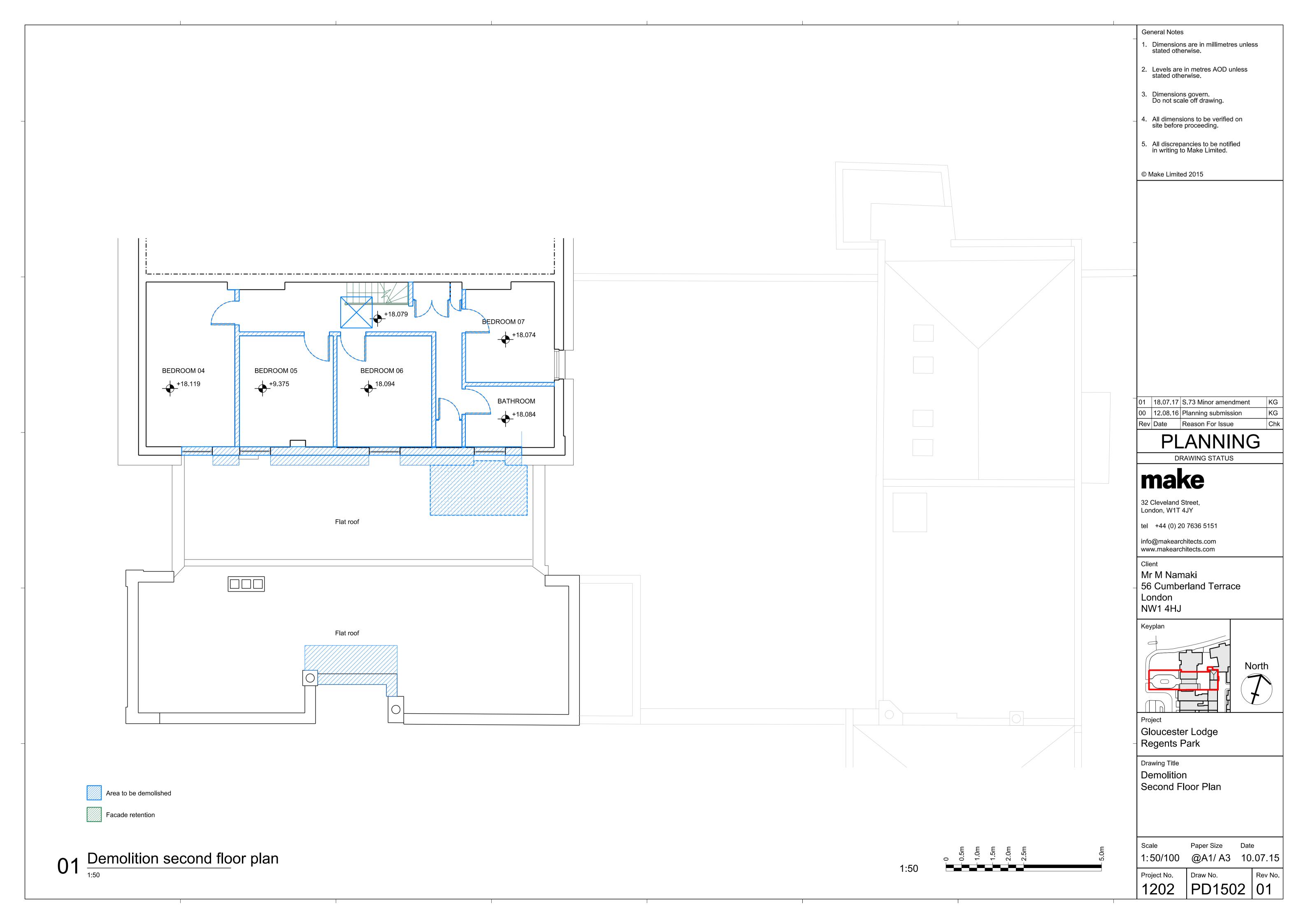
|PD0000 | 05

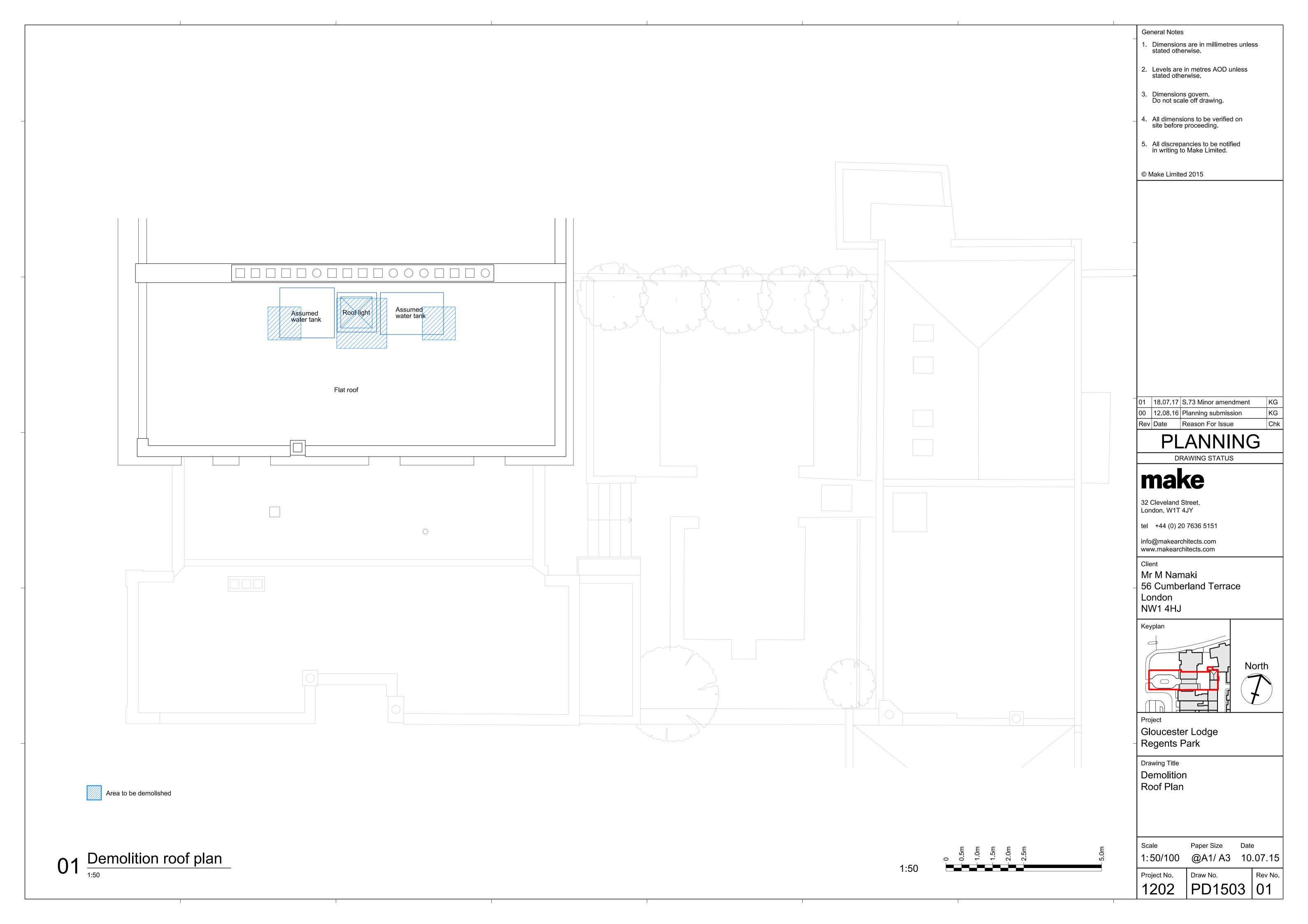
01 Drawing list

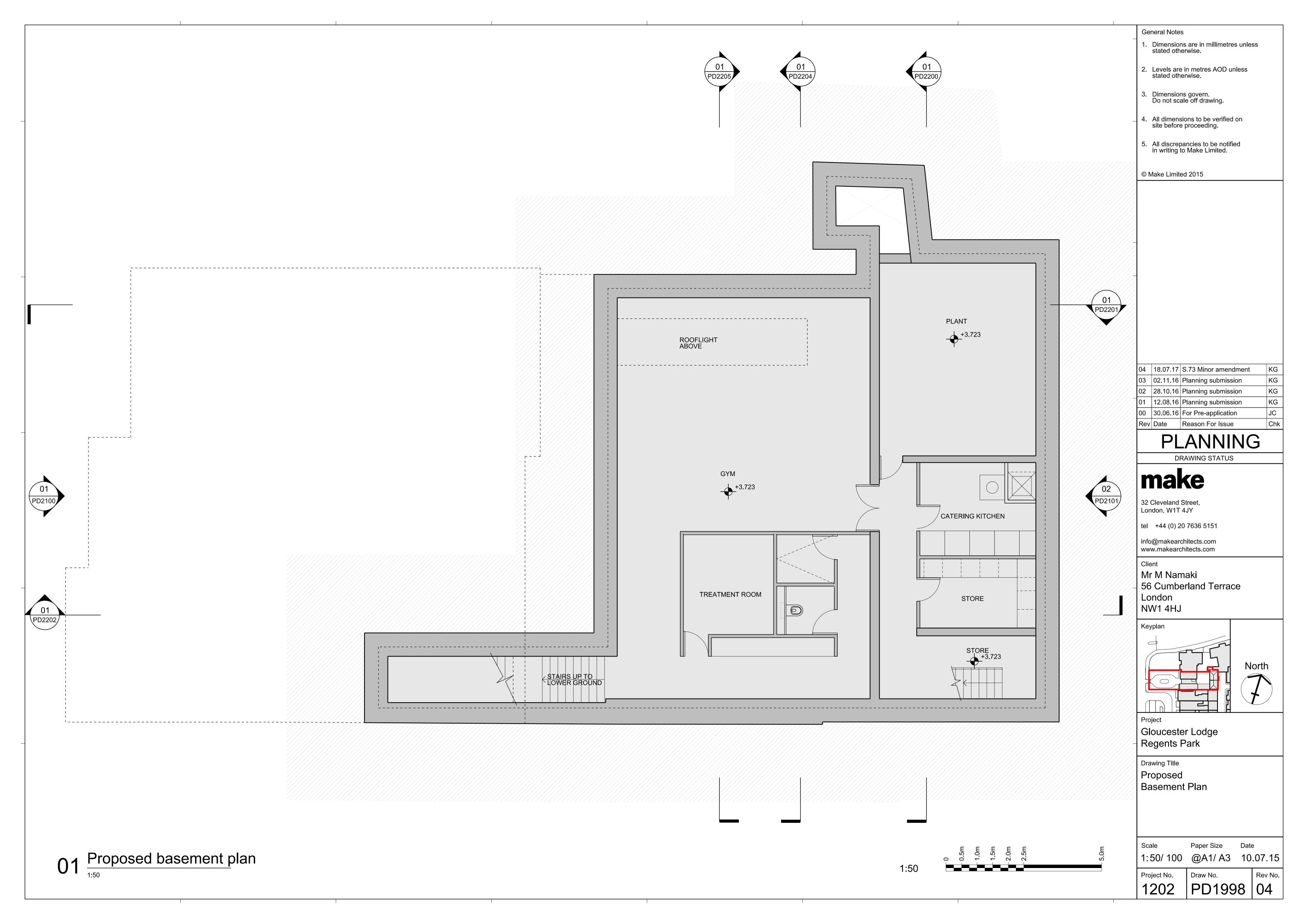


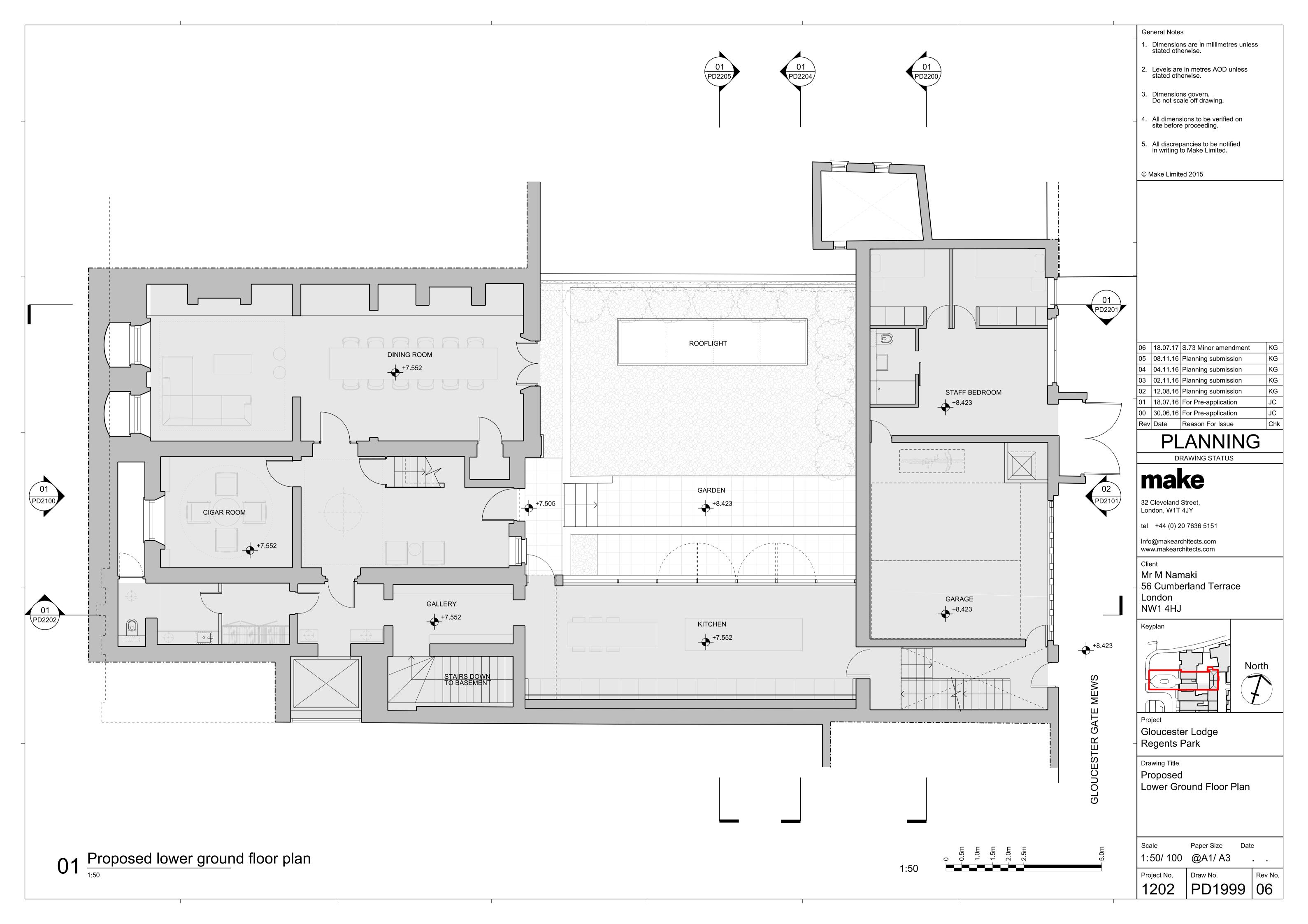


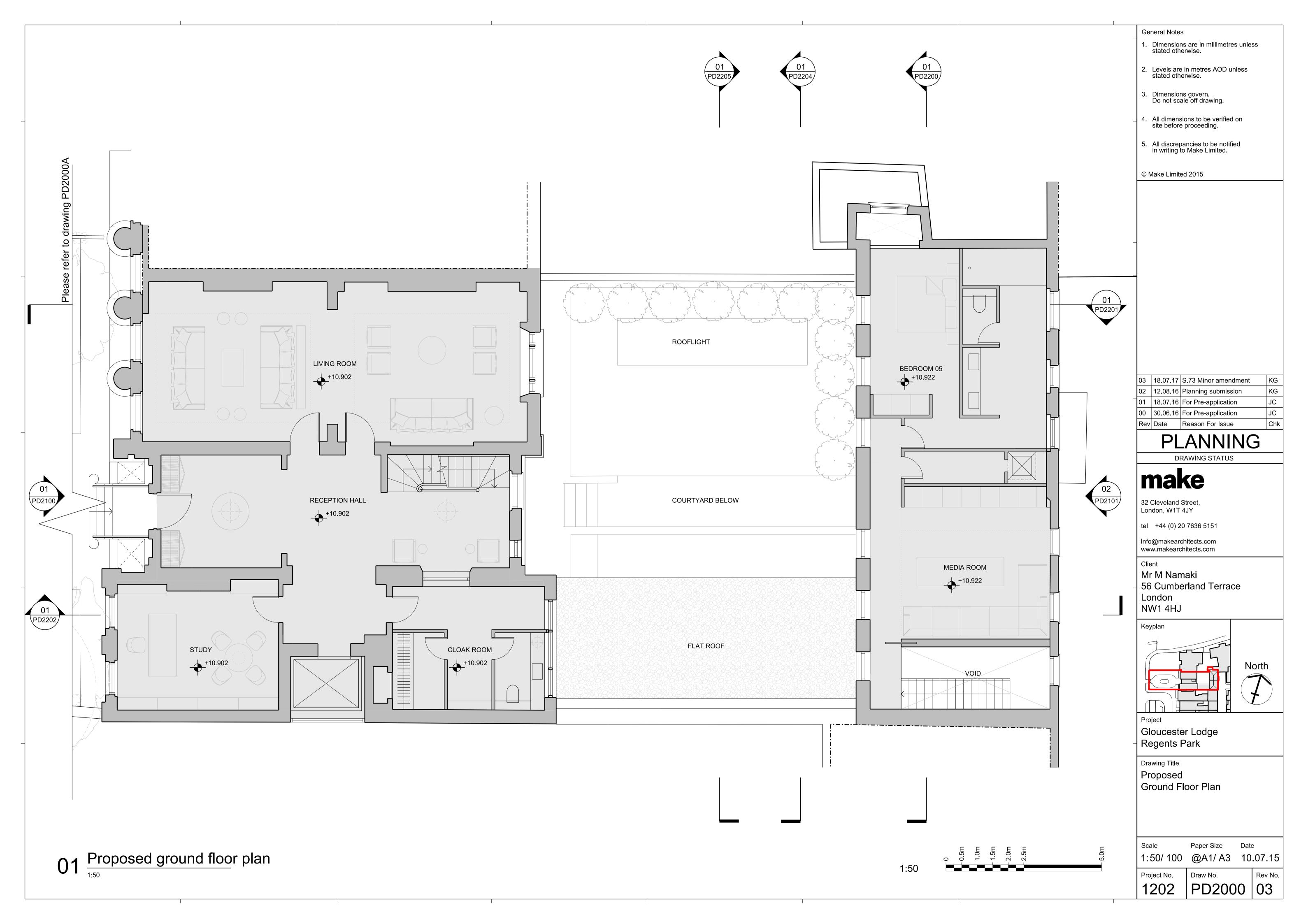


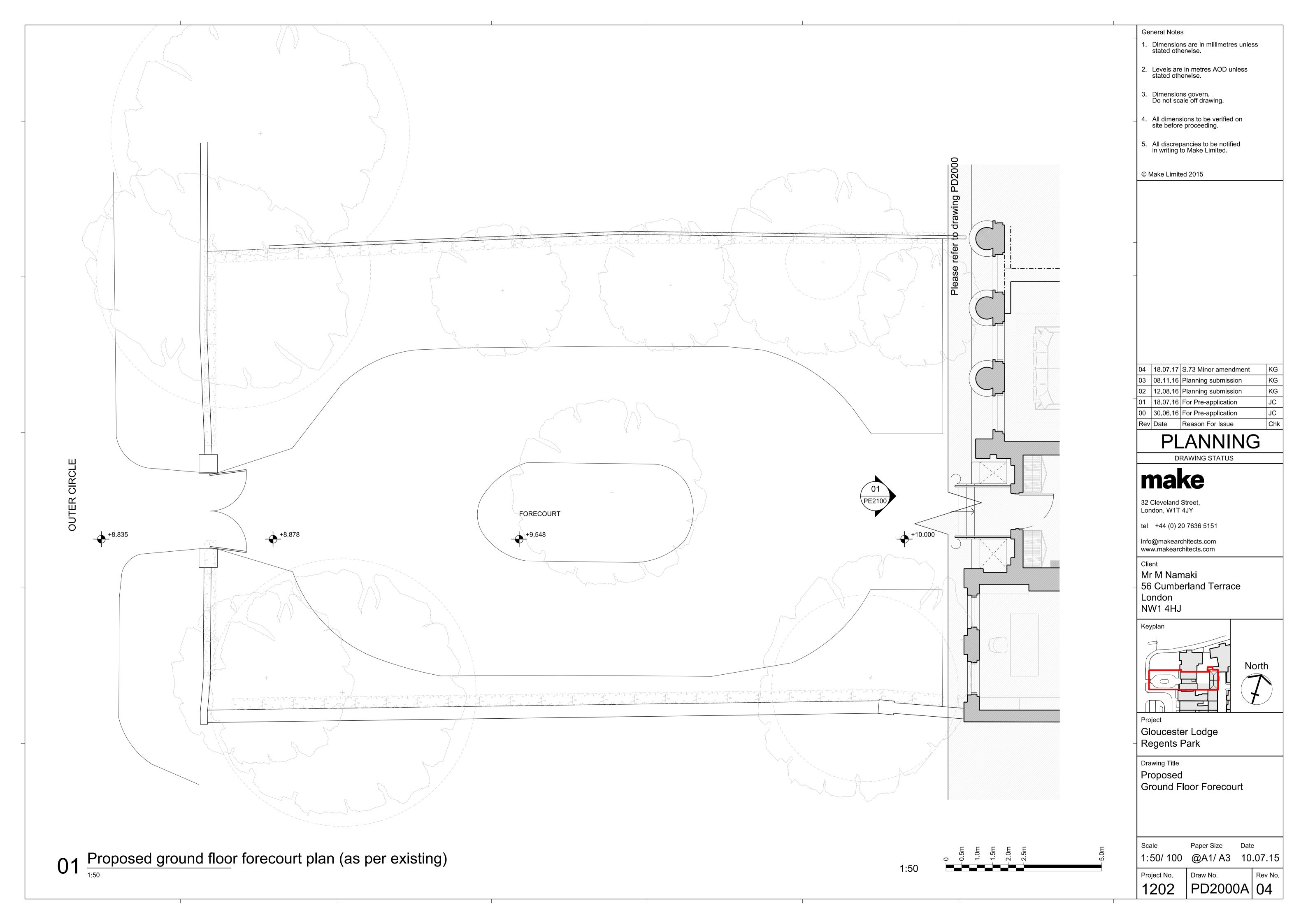


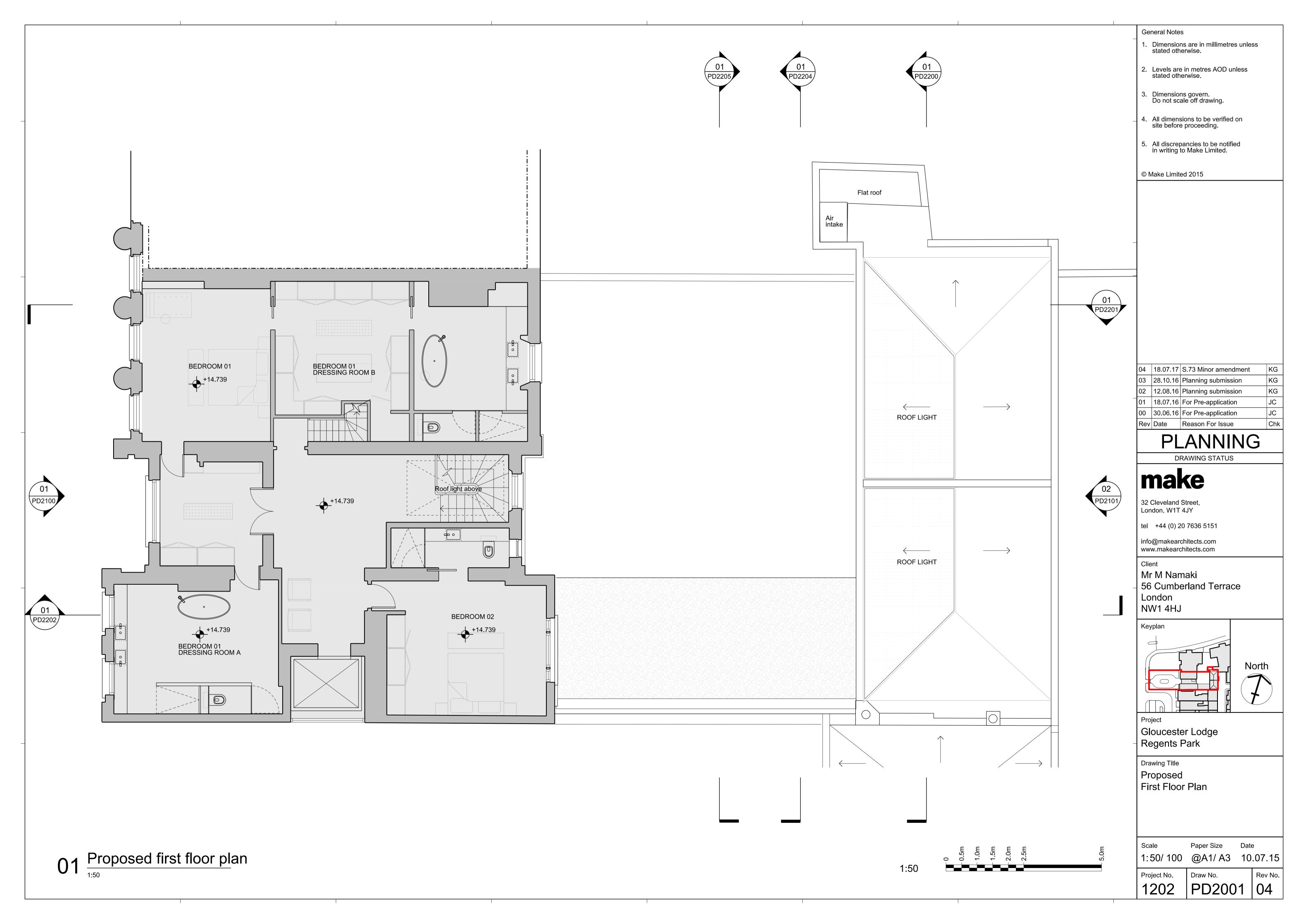


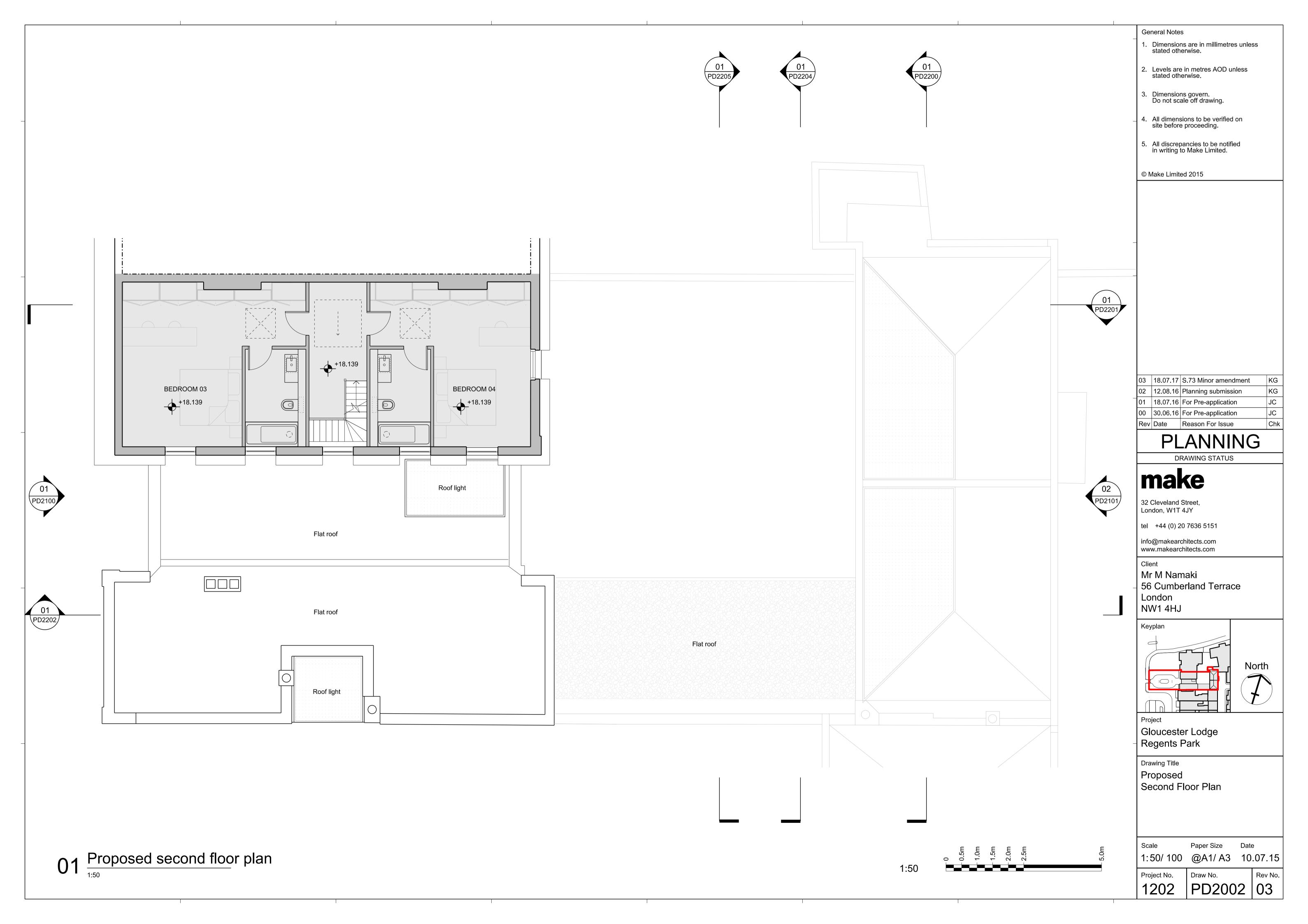


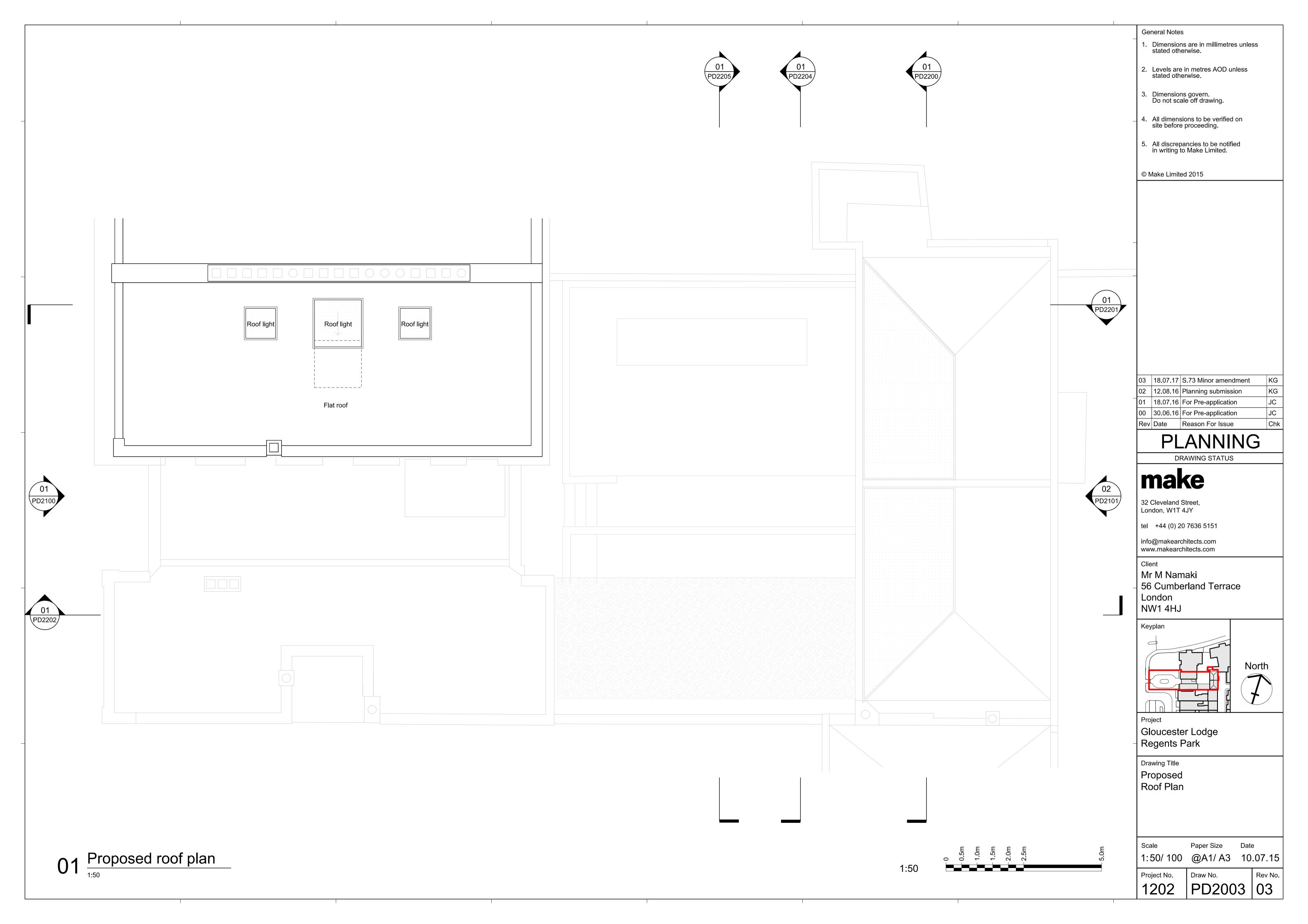














PAINTED PLASTER

© Make Limited 2015

General Notes

1. Dimensions are in millimetres unless

02 | 18.07.17 | S.73 Minor amendment 01 | 12.08.16 | Planning submission 00 30.06.16 For Pre-application Rev Date Reason For Issue

## **PLANNING**

DRAWING STATUS

# make

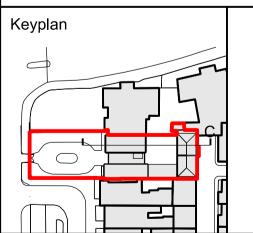
London, W1T 4JY

tel +44 (0) 20 7636 5151

info@makearchitects.com www.makearchitects.com

Mr M Namaki 56 Cumberland Terrace

NW1 4HJ



North

Gloucester Lodge Regents Park

Drawing Title

Proposed Elevation 01

1:50/100

Paper Size Date @A1/ A3 10.07.15

Project No. Draw No.

Rev No. |PD2100 | 02



PAINTED PLASTER

PAINTED BRICKWORK

03) BRICK

04) METAL

TILED ROOF

TIMBER SASH WINDOW

TIMBER

08 GLASS

General Notes

1. Dimensions are in millimetres unless stated otherwise.

2. Levels are in metres AOD unless stated otherwise.

Dimensions govern. Do not scale off drawing.

4. All dimensions to be verified on site before proceeding.

5. All discrepancies to be notified in writing to Make Limited.

© Make Limited 2015

02	18.07.17	S.73 Minor amendment	KG
01	12.08.16	Planning submission	KG
00	30.06.16	For Pre-application	JC
Rev	Date	Reason For Issue	Chk

#### **PLANNING**

DRAWING STATUS

## make

32 Cleveland Street, London, W1T 4JY

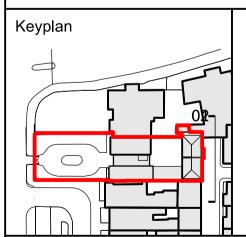
tel +44 (0) 20 7636 5151

info@makearchitects.com www.makearchitects.com

Client

Mr M Namaki 56 Cumberland Terrace London

NW1 4HJ



North

Rev No.

Gloucester Lodge Regents Park

Drawing Title

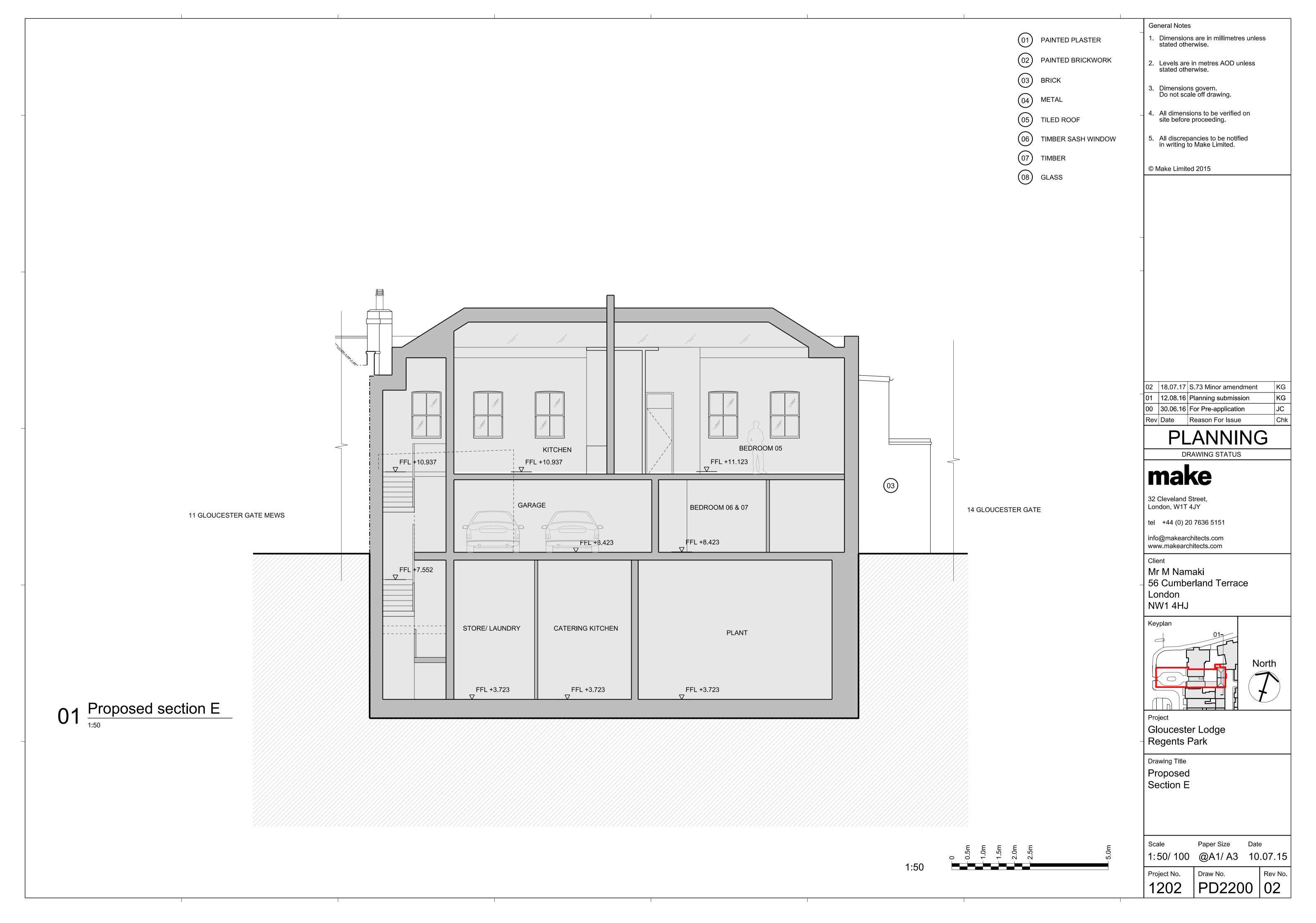
Proposed Elevation 02

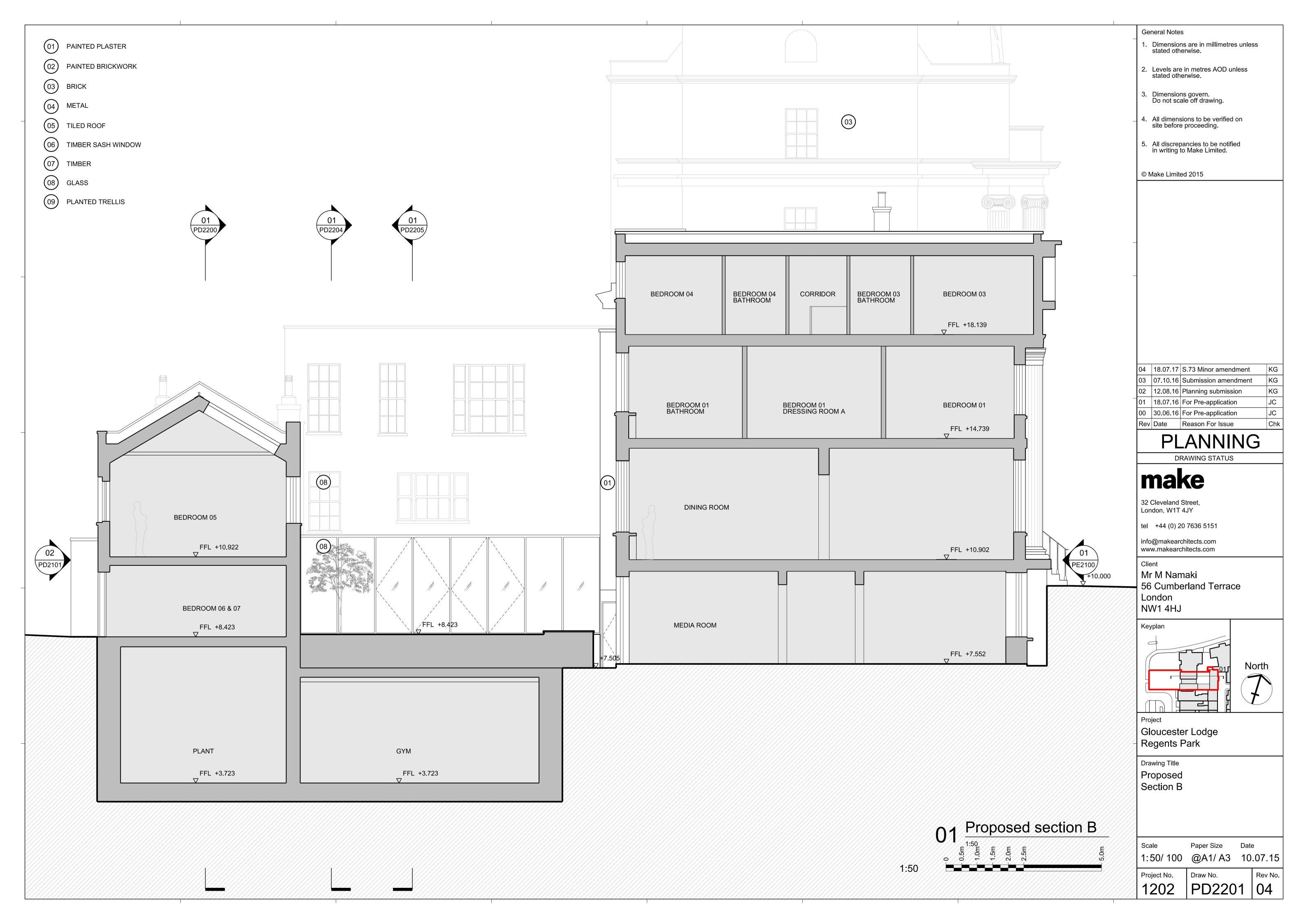
Paper Size Date Scale

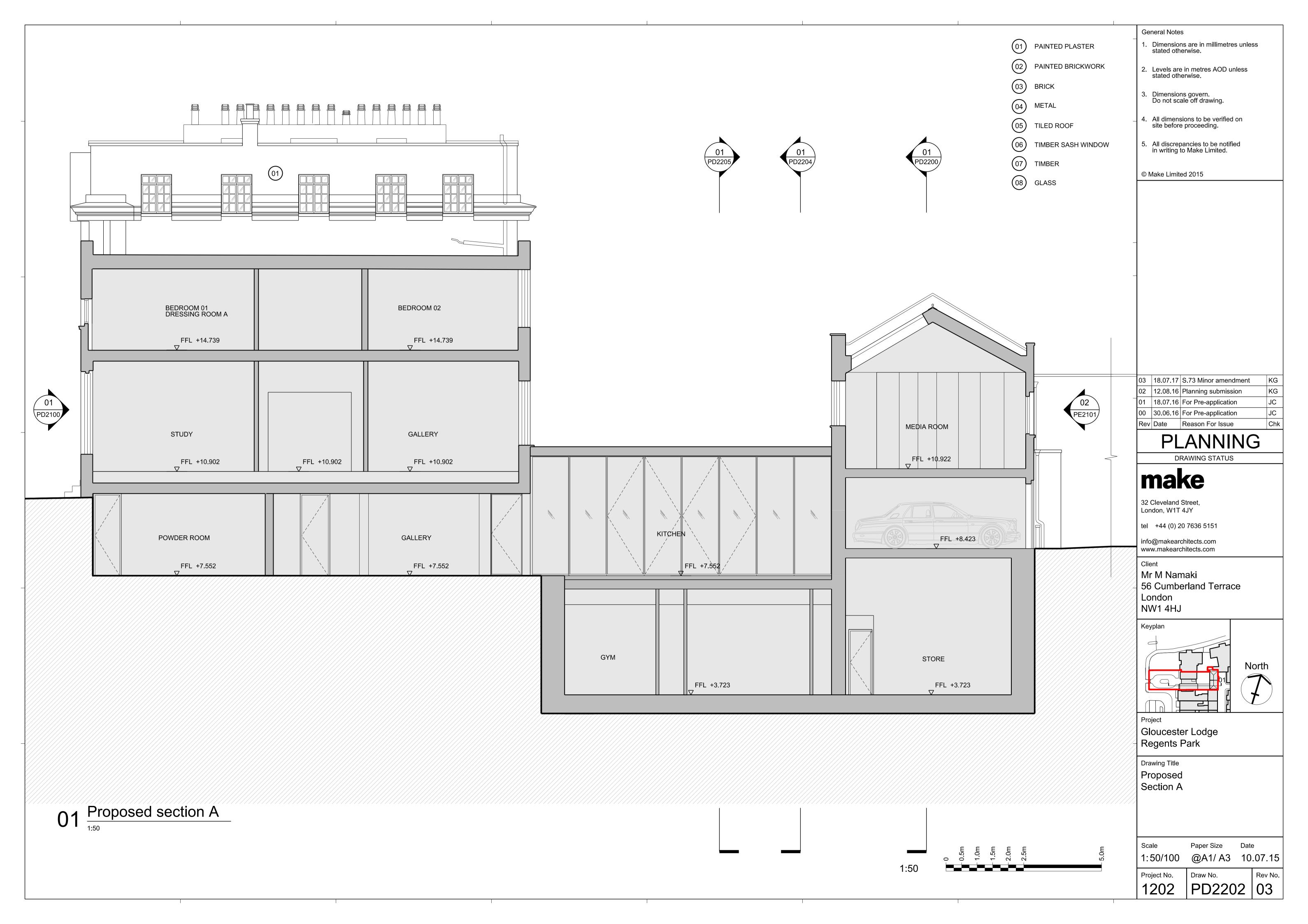
1:50/ 100 @A1/ A3 10.07.15

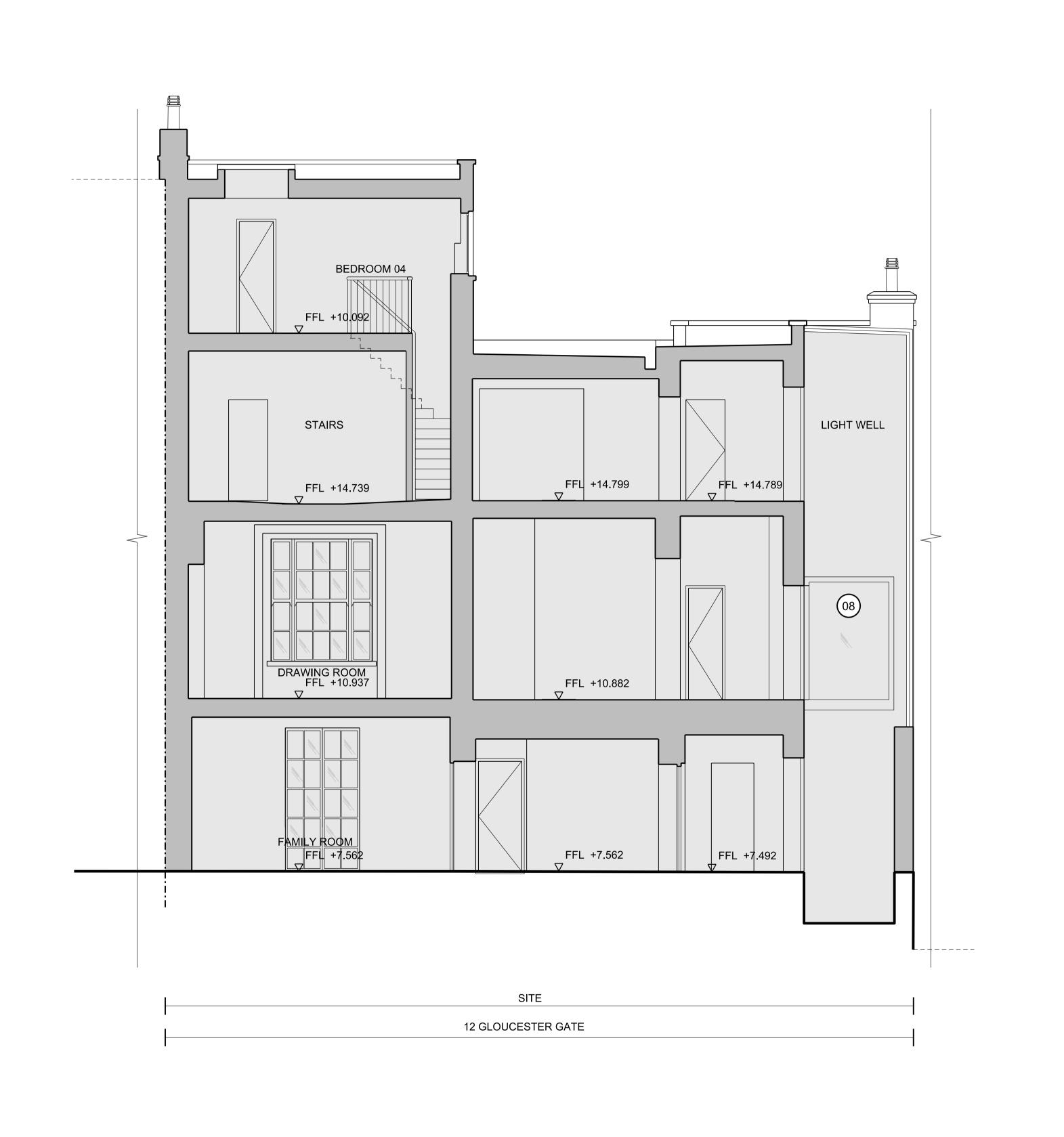
Project No. Draw No. PD2101 02

1:50









 $01 \frac{\text{Proposed section C}}{\frac{1:50}{}}$ 

PAINTED PLASTER

PAINTED BRICKWORK

03) BRICK

TILED ROOF

TIMBER SASH WINDOW

TIMBER

08 GLASS

1. Dimensions are in millimetres unless stated otherwise.

2. Levels are in metres AOD unless stated otherwise.

Dimensions govern. Do not scale off drawing.

General Notes

4. All dimensions to be verified on site before proceeding.

5. All discrepancies to be notified in writing to Make Limited.

© Make Limited 2015

)2	18.07.17	S.73 Minor amendment	KG
)1	12.08.16	Planning submission	G
00	30.06.16	For Pre-application	S
Rev	Date	Reason For Issue	Chk

### **PLANNING**

DRAWING STATUS

## make

32 Cleveland Street, London, W1T 4JY

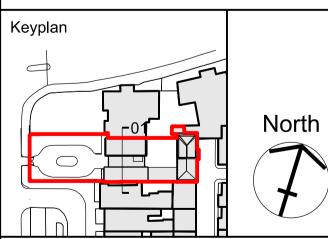
tel +44 (0) 20 7636 5151

info@makearchitects.com www.makearchitects.com

Client

Mr M Namaki 56 Cumberland Terrace London

NW1 4HJ



Gloucester Lodge Regents Park

Drawing Title

Proposed Section C

Scale

Paper Size Date 1:50/ 100 @A1/ A3 10.07.15

Rev No.

Project No. Draw No. PD2203 02

