


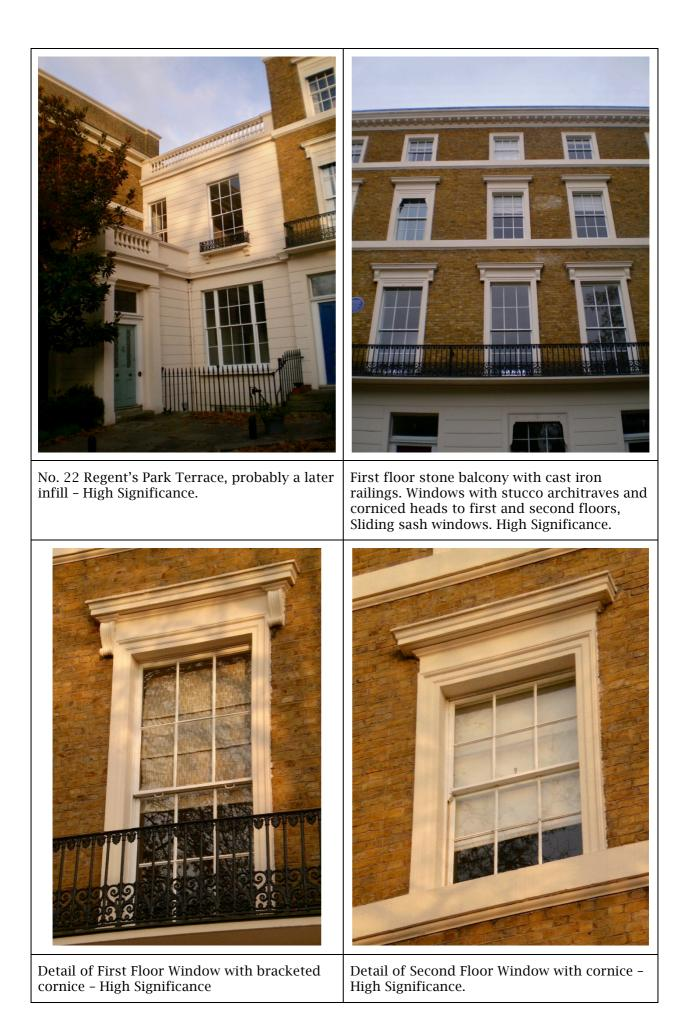
York Stone Paving and Granite Kerbs - Medium Significance. Note: wide cemented joints indicate that paving has been relaid in modern times.

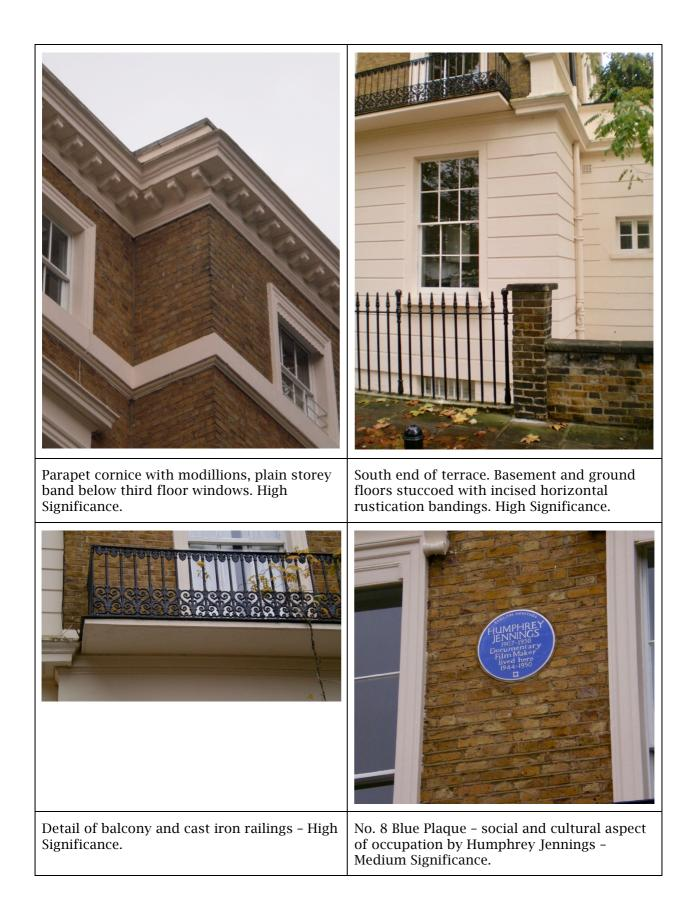


Regent's Park Terrace front elevation viewed from the north, overall - High Significance.



Regent's Park Terrace view from the south, overall - High Significance.









Original Basement lightwell and entrance step's railings & gate to basement steps – High Significance.

Foliated pointed finials to common rails and ball tipped foliated finial to queen post – High Significance.

Original Basement lightwell railings terminated at a brick pillar. Original brick garden wall to No. 1 with brick dentils and Portland stone coping – High Significance.



Foliate moulding to queen post – High Significance.