

REV. DATE

DESCRIPTION

02. NORTH WALL 1 - SLAB DETAIL

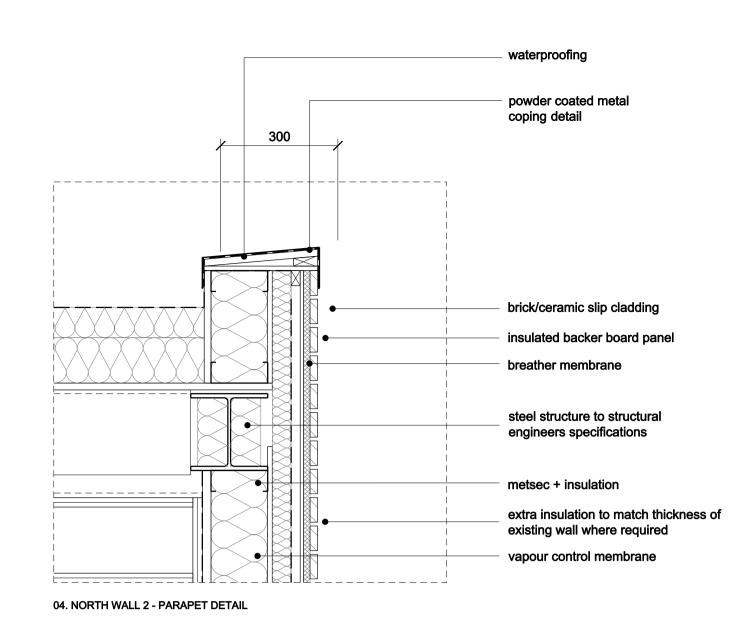
REV. DATE DESCRIPTION

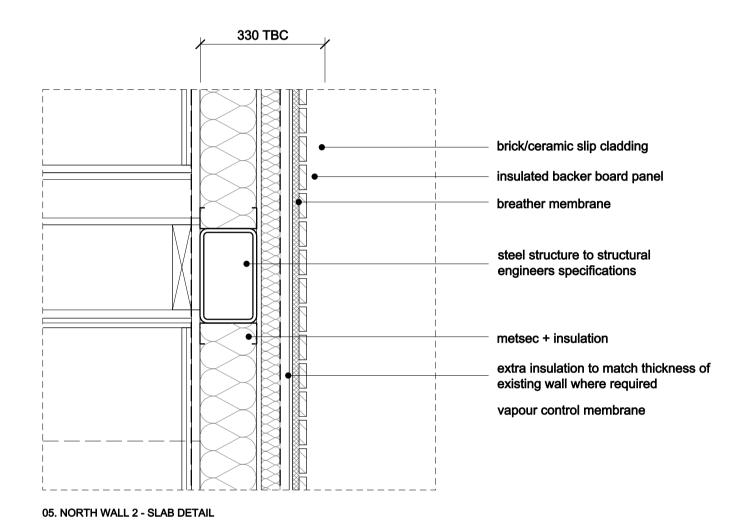
30.09.2016 ISSUED FOR TENDER

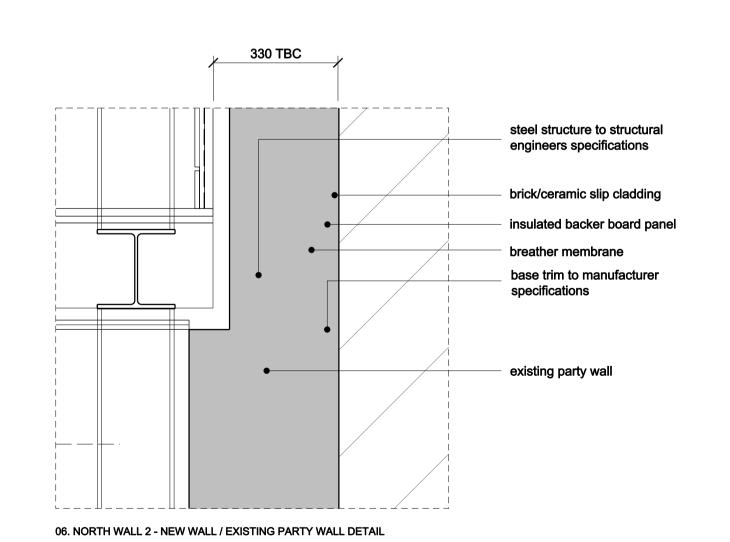
 A
 05.10.2016
 ISSUED FOR TENDER

 B
 17.10.2016
 ISSUED FOR TENDER

C 09.02.2017 STAGE 5 ISSUE







| | ES: L DIMENSIONS IN MM UNLESS OTHERWISE STATED IIS DRAWING IS TO BE READ IN CONJUNCTION WITH ALL RELEVANT CONTRACT DOCUMENTS IIS DRAWING IS TO BE READ IN CONJUNCTION WITH ALL ENGINEER'S DRAWINGS IN OT SCALE FROM THIS DRAWING PORT ANY ERRORS, CONTRADICTIONS, & OMISSIONS TO THE ARCHITECT AS SOON AS POSSIBLE HEN THIS DRAWINGS IS ISSUED IN .DWG FORMAT IT IS AN UNCONTROLLED VERSION ISSUED TO ENABLE THE RECIPIENT TO PREPARE THEIR WN DRAWINGS FOR WHICH THEY ARE SOLEY RESPONSIBLE. IT IS BASED ON BACKGROUND INFORMATION CURRENT AT TIME OF ISSUE. N ADAMS ARCHITECTS ACCEPTS NO LIABILITY FOR ANY SUCH ALTERATIONS OR ADDITIONS TO OR DISCREPANCIES ARISING OUT OF CHANGES SUCH BACKGROUND INFORMATION WHICH OCCUR AFTER IT IS ISSUED BY BEN ADAMS ARCHITECTS. | Ben Adams Architects | | ects \blacksquare | DRAWING NAME: |
|--|---|---|-----------|---------------------|---------------|
| | | Third Floor T 020 7633 0000 99 Southwark Street benadamsarchitects.co.uk London SE1 0JF info@benadamsarchitects.co.uk | | | PROJECT NAME: |
| | | JOB NO: | | 15-035 | |
| | | SCALE: | 1:20 @ A3 | 1:10 @ A1 | DRAWING NO: |
| | | STAGE: | | STAGE 5 | |

NOTES:

Scale Bar

EXTERNAL WALLS DETAILS

MINERVA HOUSE

A800/C

 Contractor designed elements are shown indicatively only for the purpose of defining design intent, including but not limited to technical performance, dimensional constraints, alignments, appearance, colour and finish. The contractor is to develop the detailed design of these elements and design responsibility, including for CDM purposes, rests with the contractor.

 Submit fabrication drawings and samples to Ben Adams Architects for review of their general conformity with the design concept prior to manufacture.
 Refer to the Design Responsibility Matrix for this project for further details.

- For finishes, specifications and further details refer to outline specifications

- Size of steel supports and structural elements are indicative only