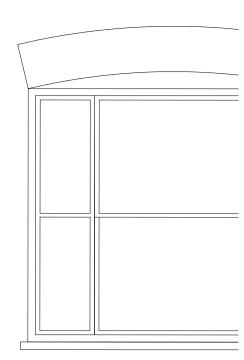
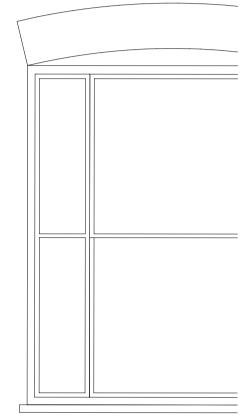
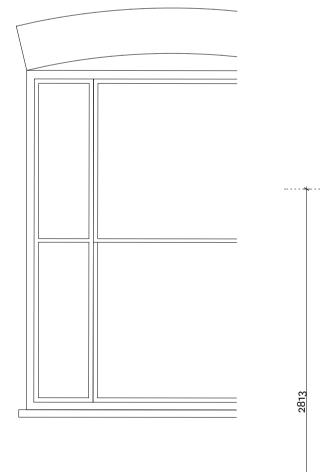
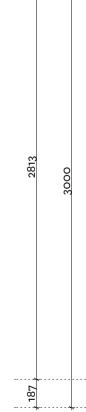


Do not scale, work to annotated dimensions only. Read drawings in conjunction with relevant consultants' drawings. Confirm all dimensions before commencement of work. Apparent discrepancies to be raised with Friend & Co. before commencement of works.









1:25 @ A1 om 0.25 0.5



| DWG N°./REV. | | | 080/- | | |
|-----------------------------|-----------|----------------------|--------------------|------------|------------------------|
| Title | . Exis | ting: GA | : Elevation: | Rear Exten | sion: |
| | From Rear | | | | |
| Date. 17/03, Note. PRE-A | | /2017 APPLICATION | | Scale. | 1:50 @ A3 1:25 @ A1 |
| | | | | | |
| Project. | | 81 Guilfo | rd Street - Flat 1 | | |
| Status. | | 0+ | oncept Design | | |



2.5m

167 Foundling Court, WC1N 1AN T.+44 0 20 7713 7593 F.+44 0 20 7713 7594 E. friend@friendandcompany.co.uk www.friendandcompany.co.uk Friendandcompany.Architects

1