HERBAL HOUSE

Planning Samples Guide 01

03rd May 2017

BuckleyGrayYeoman | 2017

This document has been compiled as a guide to the samples which will be submitted to London Borough of Camden as partial discharge of Planning Condition 2.

The Planning Condition 2:

Detailed drawings, or samples of materials as appropriate, in respect of the following, shall be submitted to and approved in writing by the local planning authority before the relevant part of the work is begun:

a) Details including sections at 1:10 of all windows (including jambs, head and cill), ventilation grills, external doors and gates;

b) Manufacturer's specification details of all facing materials (to be submitted to the Local Planning Authority) and samples of those materials (to be provided on site).

c) Details including sections of photovoltaic panels at roof level; The relevant part of the works shall be carried out in accordance with the details thus approved and all approved samples shall be retained on site during the course of the works.

Note that this document contains details and samples relating to the new crittal windows and repairs to the external facade.

The outstanding information: sectional drawing through the PV panels and sample of the new external louvres and gates to the substation, will be submitted by way of a separate document as soon as the design is coordinated with the relevant subcontractors.

ample Schedule - Planning												
	Awaiting											
	Rejected											
	In Manufacture											
	Approved											
Specification teference (refer to T- sheet)	Summary	Location	Action?	Control sample (pre procurement)	- Sample from supply chain	Approved on site	Description of Control Sample	Required for Planning Condition Discharge	Approved by Architect	Approved by client	Latest date required	STATUS
	NEW FACING MATERIALS											
n/a	Crittal style window	Existing Opening 1st - 4th floor					500 x 500mm sample of glazing with frame	~				
n/a	Metal spandrel below crittal style windows	Back Hill and Herbal Hill Façade					500mm x 500mm sample	~				
n/a	Black metal louvres	Back Hill and Herbal Hill Façade at existing substation and generator extract					500mm x 500mm sample	~				
n/a	Brickwork repair	Location tbc by architect					New red and blue brick repair with mortar	~				
	NOTE: Glazing drawing details are to be provided as part of Condition 2a.											

A schedule of planning samples was presented to the Design Officer Neil Collings during the Planning Amendments Consultation Process

INTRODUCTION

CONTENTS

I. The Window drawings

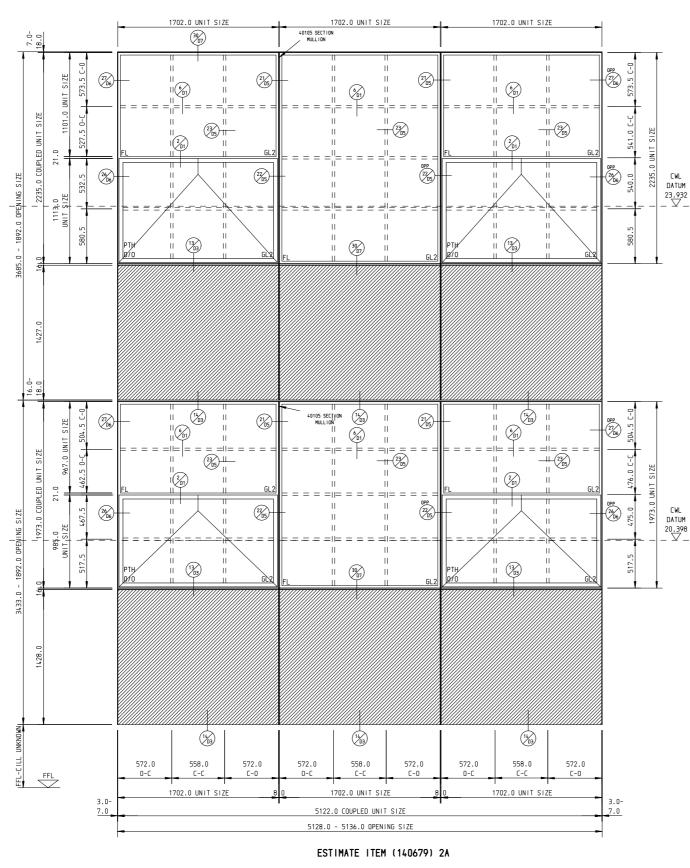
2. Glazing samples

3. Metal Spandrel sample

4. Facade repairs



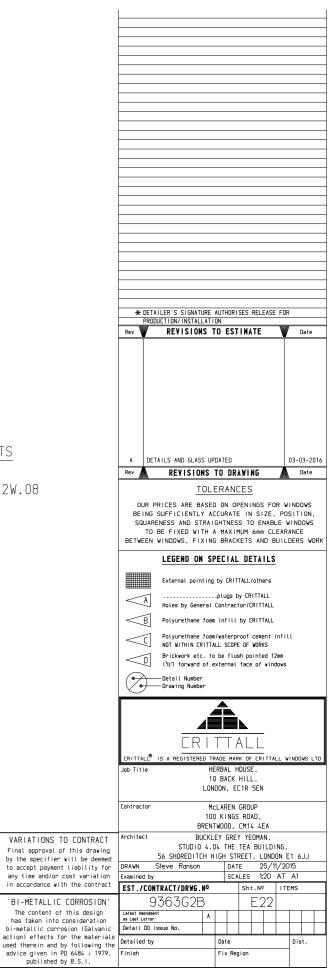
THE WINDOW DRAWINGS PROPOSED ELEVATION KEY



OUTSIDE ELEVATIONS


This drawing is the property of CRITTALL WINDOWS Ltd. It is a confidential document and must not be copied, used or its contents divulged without prior written consent.

THE WINDOW DRAWINGS TYPICAL IST / 2ND FLOOR WINDOW ELEVATIONS IW.08, 2W.08



UNITS

1W.08, 2W.08



OUTSIDE ELEVATIONS

TYPICAL IST / 2ND FLOOR WINDOW CILL AND HEAD DETAIL

0

B

#

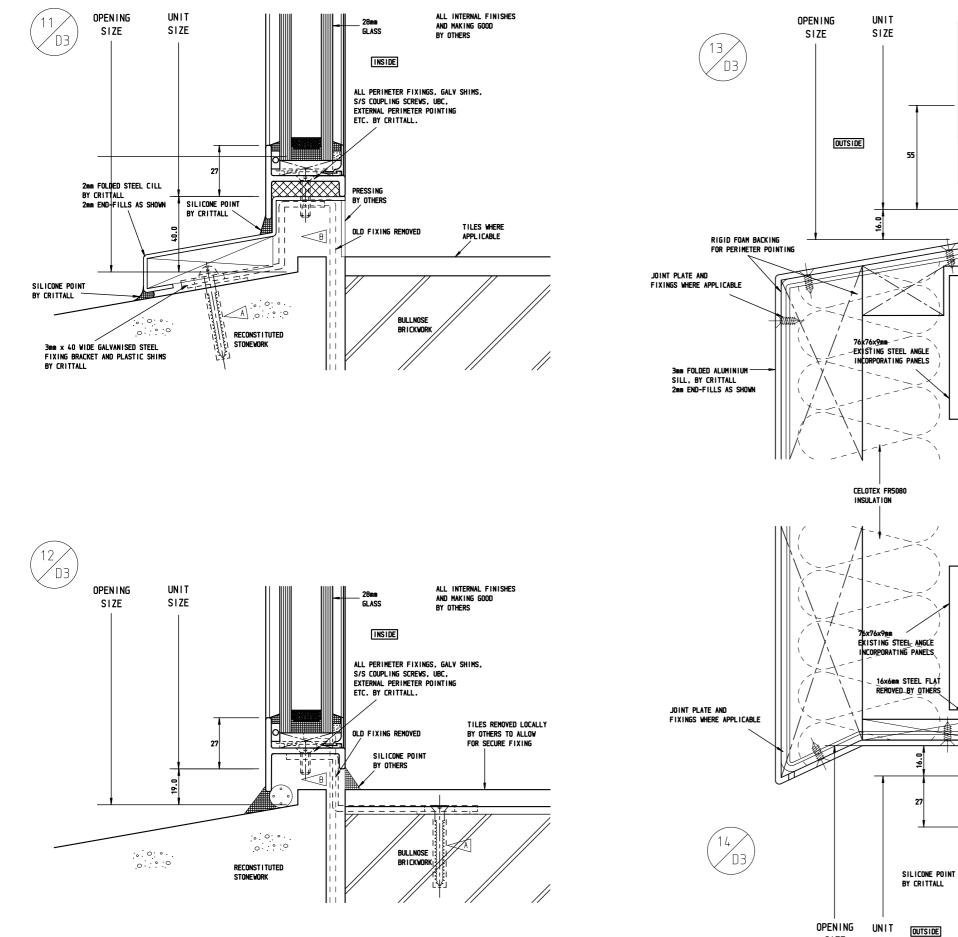
i li

цЦ

< B

SIZE

SIZE



THE WINDOW DRAWINGS ALL INTERNAL FINISHES AND MAKING GOOD IW.08, 2W.08

BY OTHERS

_ 28mm Glass

INSIDE

ALL PERIMETER FIXINGS. GALV SHIMS. S/S COUPLING SCREWS, UBC, EXTERNAL PERIMETER POINTING ETC. BY CRITTALL.

PRESSING

BY OTHERS

0.0

· · o

CONCRETE

INSIDE


ALL PERIMETER ELXINGS. GALV SHIMS.

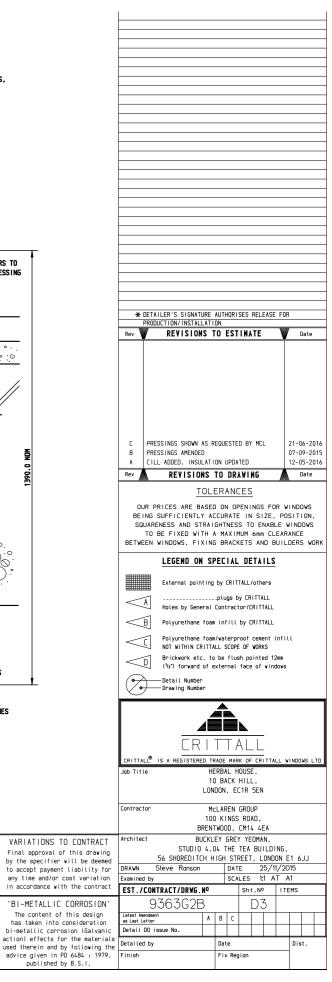
S/S COUPLING SCREWS, UBC,

ETC. BY CRITTALL.

28mm GLASS

EXTERNAL PERIMETER POINTING

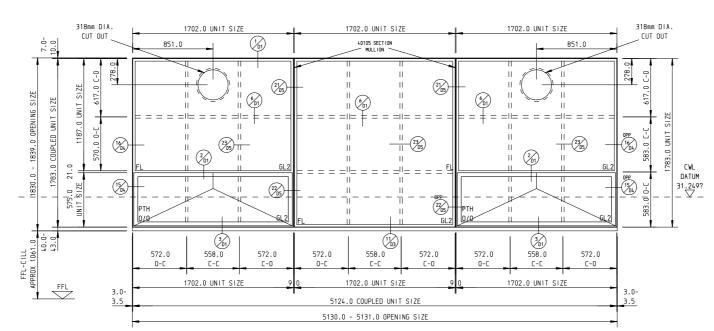




This drawing is the property of CRITTALL WINDOWS Ltd. It is a confidential document

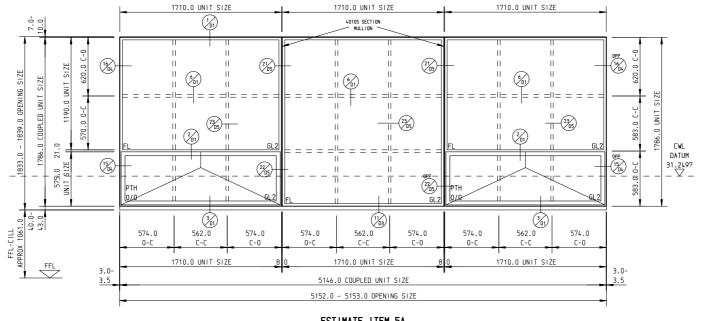


and must not be copied, used or its contents divulged without prior written consent.



ESTIMATE ITEM 6A

1 OFF REQUIRED AS SHOWN 4W.09

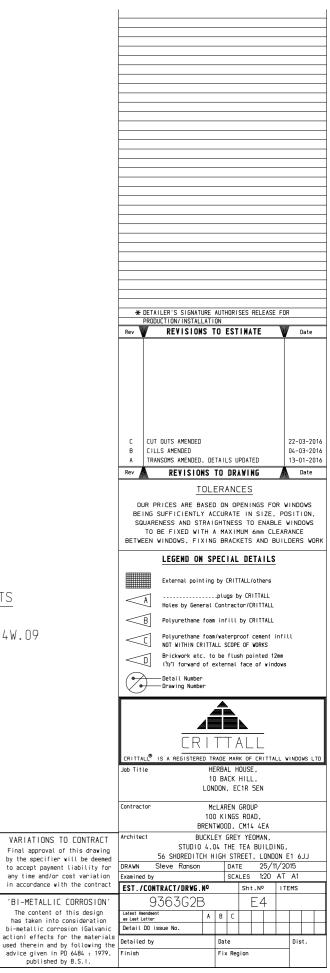


ESTIMATE ITEM 5A

1 OFF REQUIRED AS SHOWN 4W.08

C CRITTALL WINDOWS LTD. 2012

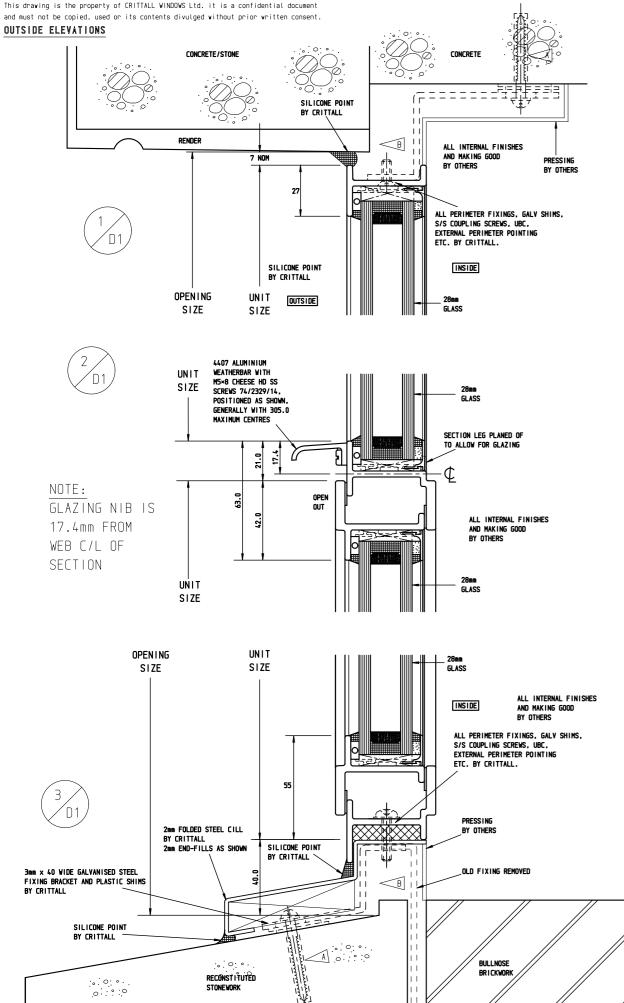
THE WINDOW DRAWINGS TYPICAL 3RD / 4TH FLOOR WINDOW ELEVATIONS 4W.08, 4W.09



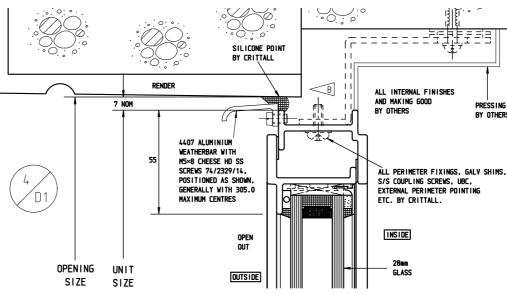
UNITS

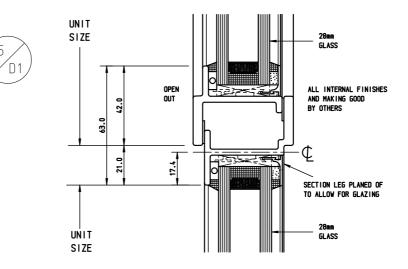
4W.08, 4W.09

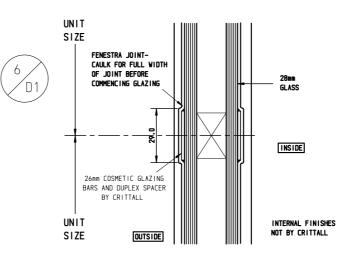
This drawing is the property of CRITTALL WINDOWS Ltd. it is a confidential document and must not be copied, used or its contents divulged without prior written consent.



THE WINDOW DRAWINGS TYPICAL 3RD / 4TH FLOOR WINDOW CILL AND HEAD DETAIL 4W.08, 4W.09









NOTE: GLAZING NIB IS 17.4mm FROM WEB C/L OF SECTION

	L									
		DETAILER'S SIGNATU			ISES	RELE	EASE	FOR		
	Rev	REVISION			T I 14	ATE		WIW	D	
	Rev	KEVISION	3	0 23		AIC		-	Dat	.e
Ε:										
ZING NIB IS										
4mm FROM										
C/L OF										
TION	с	PRESSINGS SHOWN	AS R	EQUEST	ED B	Y MCI	-		21-06-	2016
	B	DETAIL 3 & 6 AMEN CILL ADDED	NDED						13-05- 25-02-	
	Rev	REVISIO	VS	TO DI	SVAI	NG			Da1	
		un.						AWA.		
	TOLERANCES OUR PRICES ARE BASED ON OPENINGS FOR WINDOWS BEING SUFFICIENTLY ACCURATE IN SIZE, POSITION,									
	SQUARENESS AND STRAIGHTNESS TO ENABLE WINDOWS TO BE FIXED WITH A MAXIMUM 6mm CLEARANCE									
	BETWE	EN WINDOWS, FI)								WORK
		LEGEND ON	SF		LD	ETA	ILS			
		External poin								
	Aplugs by CRITTALL Holes by General Contractor/CRITTALL									
	B Polyurethane foam infill by CRITTALL									
	Polyurethane foam/waterproof cement infill									
	<	NOT WITHIN CR	ITTA	LL SCO	PE OF	WORK	S			
	$\left <\right.$	D Brickwork etc (½²) forward								
	\bigcirc									
) Drawing Numbe								
			4Ê							
			1	T-T		1				
					ΑL					
	Job Tit	LL [®] IS A REGISTERE		RADE M/			TTA	.L W	INDOWS	LTD
	505 110		10	D BACK	HIL	L,				
			LON	DON, I	EC1R	5EN				
	Contrac	tor								
		BF) KING FWOOD,			A			
VARIATIONS TO CONTRACT	Archite			EY GR				NC		
Final approval of this drawing by the specifier will be deemed		STUDIO 56 SHOREDITC							1 6J_	,
by the specifier vill be deemed to accept payment liability for DRAWN Sleve Ronson DATE 25/11/2015										
any time and/or cost variation Examined by SCALES 1:1 AT A1 in accordance with the contract EST./CONTRACT/DRVG.Nº Sht.Nº ITEMS							_			
'BI-METALLIC CORROSION'		9363G2E				D1	_	- 10		
The content of this design	Latest An	endment		вс	+					$\neg \uparrow$
has taken into consideration bi-metallic corrosion (Galvanic	as Last L Detail	_{etter} DO issue No.			+				+	+
action) effects for the materials used therein and by following the	Detaile	d by		Date					Dist.	
advice given in PD 6484 : 1979, published by B.S.I.	Finish			Fix R	egion					
postibled by bidili										



This sample will be couriered to the London Borough of Camden Planning Office, following receipt of a registration number for the sample submittal.

The sample shows 3 elements that we would like to present:

- Section of the Ground floor clear glazing
- Mullion that will support the Ground floor glazing (internally)
- Section of the crittal window glazing



Ground Floor Glazing

Ground Floor Glazing Mullion

Typical Crittal Window

THE GLAZING SAMPLE PHOTOGRAPH + PHYSICAL SAMPLE

Samples of the proposed glazing have been sourced for presentation to London

THE GLAZING SPANDREL SAMPLE PHOTOGRAPH + PHYSICAL SAMPLE


A sample of the new insulated spandrel panel below the 1st and 2nd floor crittal windows has been sourced for presentation to London Borough of Camden.

This sample will be couriered to the London Borough of Camden Planning Office, following receipt of a registration number for the sample submittal.



THE MASONRY REPAIR SAMPLE PHOTOGRAPH

Sample of the external facade repairs have been carried out. Photographs are attached of the facade before and after the repairs




Masonry repair before



Masonry repair after




Masonry repair before



Concrete cill repair before



Masonry repair after



Concrete cill repair after

BuckleyGrayYeoman

Studio 4.04 The Tea Building 56 Shoreditch High Street London E1 6JJ

T +44 20 7033 9913 F +44 20 7033 9914 E mail@buckleygrayyeoman.com W buckleygrayyeoman.com