
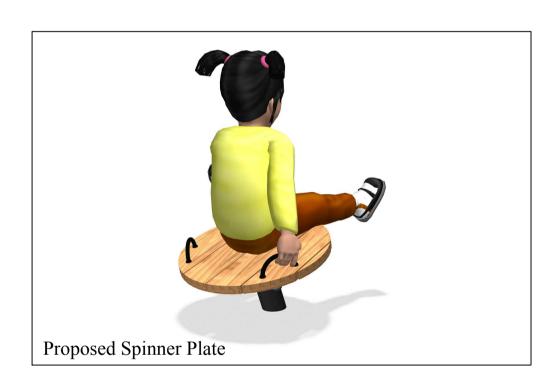


Images of proposed play equipment, as supplied by kompan or similar











Proposed Waterlilies stepping stone, balancing play feature to be set within pebble feature

Soft Landscape Legend

Proposed site boundary



Existing trees to be removed



Existing trees to be retained and protected during

Proposed tree planting within breedon gravel. See




Proposed specimen shrub planting



Proposed shrub planting to receive 75mm bark mulch after planting operations



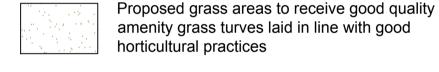
Proposed hedge planting to be planted in a double staggered row 300mm apart and at 500mm centres in each row. To be maintained at 1m height, and to a height in line with sub-station where adjacent to sub-station. Box hedge to be planted in a single row at 0.3 centres and maintained to 0.5m in height



Proposed mixed herbaceous planting to be planted in groups of 3-5no. of each species, and



Proposed wildflower grassland areas to be Mead3 and Wild3 seed mix as supplied by meadomania.co.uk or similar



horticultural practices Proposed grassmatta as supplied by Matta products or similar. To be installed in line with critical fall heights and



Ecology Enhancements

ENBS1176 and ENBS1177

Proposed bat box to be schwegler 2FN or similar

Proposed bird box to be schwegler 1B or similar

Proposed insect house to be a ladybird tower

Proposed sparrow terrace to be schwegler 1SP or similar

Proposed swift box to be Schwegler 17A or similar



SPECIFICATION

Landscape Specification.

All works generally, to comply with the written Soft

Capping layer to be provided by excavating to a

depth of 1m and importing 700mm subsoil and

300mm topsoil, unless specific requirements for tree pits as detailed within landscape specification.

NOTE: DO NOT SCALE FROM DRAWING

22.11.16 Client comments 14.04.16 Add sub-station 26.02.16 VE updates Rev Date Details



Arboriculture Landscape Architecture ACD at these offices:

Rodbourne Rail Business Centre, Grange Lane, Malmesbury, SN16 0ES Tel: 01666 825646

Courtyard House, Mill Lane, Godalming, GU7 1EY Tel: 01483 425714

Suite 6, Crescent House, Yonge Close, Eastleigh, SO50 9SX Tel: 02382 026 300 email: mail@acdenv.co.uk www.acdenvironmental.co.uk

Lovell Partnerships Limited

scheme: Regent's Park Estates Newlands

client: Lovell Partnerships Ltd drawing: Soft Landscape Proposals date: September 2015 scale: 1:100@A1

drawing no: LOV20035-11C sheet 1of2 drawn: JNT checked: JS

Copyright of ACD Environmental Ltd. All rights described in Chapter IV of the Copyright, Designs and Patents Act 1988 have been generally asserted: 2011. Copyright of this plan remains with ACD until all fees have been paid in full.

Planting Schedule

	41 No
Betula pendula	T 1 1 1 1 1 1
	'No.
Acer griseum 400-450cm Counted Extra Heavy Standard :Clear Stem min. 200 :2x :RB 1	No.

Shrubs Species Name	Height	Pot Size	Specification	Density	No.
Buxus sempervirens	40-60cm	5-7.5L	Bushy :C	0.3Ctr	168 N
Choisya 'Aztec Pearl'	30-40cm	3L	Bushy:C	4/m²	8 No.
Euonymus fortunei 'Emerald 'n' Gold'	30-40cm	3L	Bushy:C	4/m²	22 No
Hebe franciscana 'Variegata'	30-40cm	3L	Bushy:C	4/m²	27 No
Hypericum 'Hidcote'	30-40cm		Bushy:C	4/m²	7 No.
Lavandula angustifolia 'Twickel Purple'	30-40cm	3L	Bushy:C	4/m²	22 No