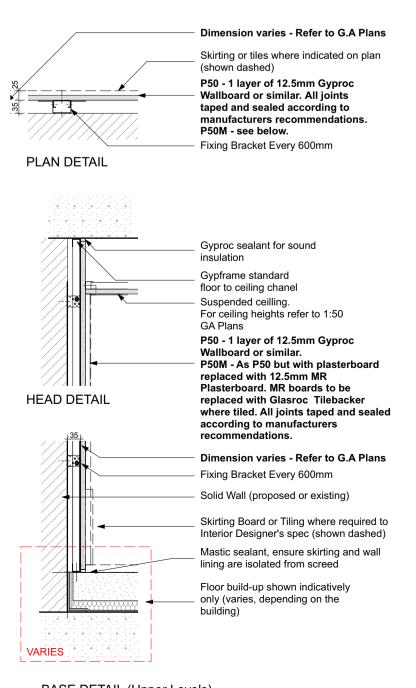
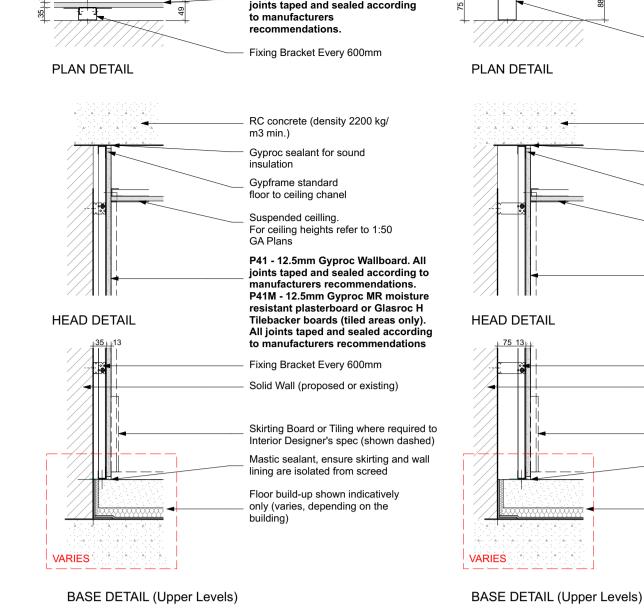


BASE DETAIL (Upper Levels)

TYPE P44 P44M - Lining to cavity wall



BASE DETAIL (Upper Levels) **TYPE P50 P50M -** Lining / Sacrificial Wall

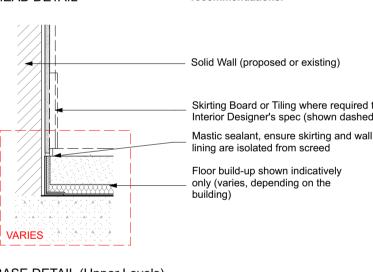


Skirting or tiles where indicated on plan

P41 - 12.5mm Gyproc Wallboard, All

TYPE P41 P41M - Sacrificial Wall Skirting or tiles where indicated on plan P45 - 12.5mm Gyproc SoundBloc P45M - 12.5mm SoundBloc MR Board on dabs on. All joints taped and sealed according to manufacturers recommendation

PLAN DETAIL PLAN DETAIL RC concrete (density 2200 kg/m3 min.) Gyproc sealant for sound insulation Suspended ceilling. For ceiling heights refer to 1:50 GA Plans P45 - 12.5mm Gyproc SoundBloc on P45M - 12.5mm SoundBloc MR Board on dabs on. All joints taped and sealed according to manufacturers **HEAD DETAIL HEAD DETAIL** Solid Wall (proposed or existing) Skirting Board or Tiling where required to Interior Designer's spec (shown dashed)



BASE DETAIL (Upper Levels) **TYPE P45 P45M -** Typical lining to RC, blockwork columns, 

Skirting (shown dotted)

P51 - 15mm Gyproc Wallboard. All joints taped

P51M - 15mm Gyproc MR moisture resistant

plasterboard. All joints taped and sealed


and sealed according to manufacturers

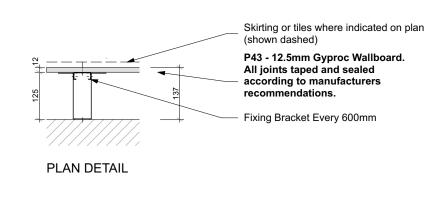
Skirting (shown dotted) 8mm Newton membrane 508 Mesh system to receive plaster finish PLAN DETAIL

**TYPE P52 P52M -** Drained Cavity with plaster finish.

TYPE P46 - Plaster to Leisure Area (SPA). (Not to pool)

BASE DETAIL (Upper Levels)





Skirting or tiles where indicated on plan

P42 - 12.5mm Gyproc Wallboard, All

ioints taped and sealed according to

manufacturers recommendations.

Fixing Bracket Every 600mm

RC concrete (density 2200

Gyproc sealant for sound insulation

For ceiling heights refer to 1:50

P42 - 12.5mm Gyproc Wallboard. All

joints taped and sealed according to

P42M - 12.5mm Gyproc MR moisture

joints taped and sealed according to

Skirting Board or Tiling where required to

Interior Designer's spec (shown dashed)

Mastic sealant, ensure skirting and wall

Tilebacker boards (tiled areas only). All

manufacturers recommendations.

resistant plasterboard or Glasroc H

manufacturers recommendations

Fixing Bracket Every 600mm

lining are isolated from screed

Floor build-up shown indicatively

Skirting or tiles where indicated on plan

P46 - Thistle HardWall by British

Gypsum, nom. 11-12mm

RC concrete (density 2200

Suspended ceilling.

1:50 GA Plans

For ceiling heights refer to

Gypsum, nom. 11-12mm

P46 - Thistle HardWall by British

Solid Wall (proposed or existing)

lining are isolated from screed

only (varies, depending on the

Floor build-up shown indicatively

Skirting Board or Tiling where required to

Interior Designer's spec (shown dashed)

Mastic sealant, ensure skirting and wall

only (varies, depending on the

building)

TYPE P42 P42M - Sacrificial Wall

Solid Wall (proposed or existing)

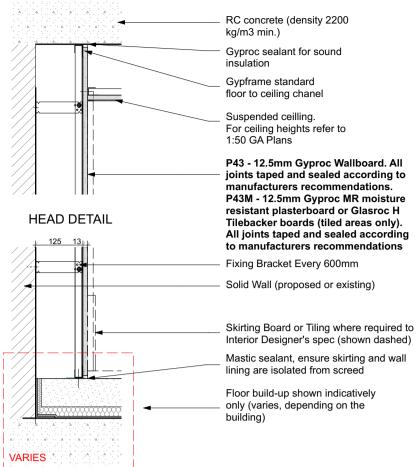
kg/m3 min.)

**GA Plans** 

Gypframe standard

Suspended ceilling.

floor to ceiling chanel

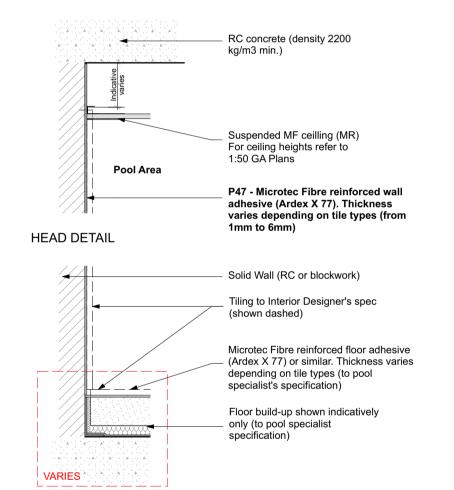


TYPE P43 P43M - Sacrificial Wall Tiling to Interior Designer's spec (shown dashed) Pool Area

BASE DETAIL (Upper Levels)

P47 - Microtec Fibre reinforced wall adhesive (Ardex X 77). Thickness varies depending on tile types (from 1mm to 6mm)

PLAN DETAIL



BASE DETAIL (Upper Levels) **TYPE P47 -** Tiling to Pool Area Finishes Legend :
External and Separating Wall Lining Types:
Type P1. External Metsec Wall - 2 layers of 15mm British Gypsum Soundbloc on Vapour Control layer. All joints to be taped and jointed, giving a smooth and seamless finish ready for decoration

Type P1M. As type P1, but with outer layer replaced with 15mm

Type P2M2. As type P2, but with outer layers replaced with 15mm Gyproc Soundbloc Moisture Resistant plasterboard (both sides)

Type P3 / P3A. Independent Wall Lining. Generally to cores - Width Varies, depending on wall height - 70 / 92mm Gyplyner 'IWL' at 600mm centres with 1 laver of 15mm British Gypsum Gyproc SoundBloc. Fully filled with unfaced mineralwool with min. density 10kg/m3 between studs. All joints to be taped and jointed, giving a smooth and seamless finish, ready for decoration.

Type P3M / P3A-M. As type P3, but with outer layer replaced with

Type P4. Thermal Lining to existing buildings (upper floors) -Gyplyner Universal GL1 channels at 600mm centres (packed with 50mm Kooltherm K12 board - insulation notched where required) with 32.5mm Kooltherm K118 (20mm rigid insulation with 12.5mm Plasterboard with integrated VCL). All joints to be taped and jointed giving a smooth and seamless finish, ready for decoration. 32.5mm

Type P43. Typical Sacrificial Wall (Generally for WC Drainage runs)

Type P8. Thermal Independent Wall Lining with Drained cavity Wallboard on 92 I studs. Fully filled with unfaced mineralwool,

coat (Gyproc Soundcoat Plus). All joints to be taped and jointed giving a smooth and seamless finish, ready for decoration. Type P44M. As type P44 but with the layer of Plasterboard replaced

with Gyproc Moisture Resistant plasterboard to 'wet' area. Type P45 - Typical Lining to RC, blockwork columns. walls -

Internal Linings & Boxing Types:
Type P40. Typical Boxing and False Wall - 70mm Gypframe 'C' studs

Type P40M. As type P40 but with the layer of Plasterboard replaced

Type P41. Typical Sacrificial Wall - Gyplyner Universal GL1 channel

layer of 12.5mm British Gypsum wallboard. All joints to be taped and

Type P41M. As type P41 but with the layer of Plasterboard replaced

with offset of 35mm at 600mm centres (GL2 fixing brackets) with 1

jointed, giving a smooth and seamless finish, ready for decoration.

Type P42. Typical Sacrificial Wall (Generally for 40mm Drainage

600mm centres (GL2 fixing brackets) with 1 layer of 12.5mm British

Type P42M. As type P42 but with the layer of Plasterboard replaced

Gyplyner Universal GL1 channel with offset of 125mm at 600mm

centres (GL9 fixing brackets) with 1 layer of 12.5mm British Gypsum

Type P43M. As type P43 but with the layer of Plasterboard replaced

Type P44. Lining to cavity brick, separating walls - 1 layer of 12.5mm British Gypsum wallboard on 10mm adhesive dabs on 8mm parge

wallboard. All joints to be taped and jointed, giving a smooth and

Gypsum wallboard. All joints to be taped and jointed, giving a smooth

runs) - Gyplyner Universal GL1 channel with offset of 75mm at

at max, 600mm centres with 1 layer of 12.5mm British Gypsum

with Gyproc Moisture Resistant plasterboard to 'wet' area.

and seamless finish, ready for decoration.

smooth and seamless finish, ready for decoration

Wallboard to one side. All joints to be taped and jointed, giving a

12.5mm Gyproc SoundBloc on dabs. All joints to be taped and jointed, giving a smooth and seamless finish ready for decoration.

Type P45M - As type P45 but with outer layer replaced by 12 5mm SoundBloc MR Board on dabs. All joints to be taped and jointed. giving a smooth and seamless finish ready for decoration.

Type P46. Plaster to Leisure Area (not to pool). Thistle HardWall by British Gypsum, nom. 11-12mm.

Type P47. Tiling to pool Area. Microtec Fibre reinforced floor adhesive (Ardex X 77) or similar. Thickness varies depending on tile

types (to pool specialist's specification)

prior to commencement of work.

Type P48/P49. Assumed plaster repair or Lime Plaster repair respectively to existing Walls. Extent of existing damage to be assessed on site - removal to be agreed. New plaster to match existing. Plaster to be feathered with existing and made good. If type of plaster does not correspond as noted, please contact the architect

Type P50. Variable Lining / Sacrificial Wall - Gyplyner Universal GL1 channel with offset of 35mm at 600mm centres (GL2 fixing brackets) with 1 layer of 12.5mm British Gypsum wallboard. All joints to be taped and jointed, giving a smooth and seamless finish, ready for

**Type P50M.** As type P50 but with the one side of Plasterboard eplaced with Gyproc Moisture Resistant plasterboard to 'wet' area.

Type P51. Drained Cavity with Gyplyner Universal (Generally within Basements) GL1 channel with 1 layer of 12.5mm British Gypsum wallboard, fully filled with insulation (mineral wool) . All joints to be taped and jointed, giving a smooth and seamless finish, ready for

Type P51M. As type P51 but with Plasterboard replaced with Gyproc Moisture Resistant plasterboard to 'wet' area.

**Type P52.** Drained Cavity with mesh system (generally within basements) with 10mm Cavity membrane & 15mm Plaster finish to manufactures recommendations

**Type P53.** Assumed existing plasterboard on studwork - Remove and replace plasterboard on both sides with 12.5mm British Gypsum Wallboard. **General Notes:** 

1. All types noted below are based on the British Gypsum range. 'Similar and approved' products will be considered by the client. Any alterations to the specifications below are to be approved by the

2. Drylining drawings are to be read in conjunction with all relevant

3. Moisture resistant plasterboard is to be used in all wet areas (Kitchens, Bathrooms, En-suites and Utility Cupboards). Areas requiring moisture resistant board are identified with the 'M' prefix in the partition type. Tiled surfaces: MR Plasterboard to be replaced with 12.5mm Glasroc H Tilebacker boards.

4. 18mm WBP plywood support patresses on proprietary service plates are to be provided in the following areas:

i. Kitchens (Full height) ii.Bathrooms (A band between 300-1800mm) iii.Living Rooms (1500mm(wide) x 1035mm(high) behind wall mounted TV positions, exact locations to be agreed on site with

AQP GA and M&E consultant drawings.

5. Additional noggings/supports etc are to be provided as necessary for radiators, kitchen units, wall mounted TVs, shower mixers & diverters, etc.

6.Deflection head details are indicated at partition heads giving min. vertical deflection allowance of 25mm. Extra deep flange channels and packing to be provided in accordance with manufacturers

7.All necessary beads etc. to be provided.

and seamless finish, ready for decoration.

## General Internal Suspended Ceiling [Newbuild]:

British Gypsum Casoline MF ceiling system finished with 1 no. 12.5mm Wallboard in 'dry areas' and 12.5mm moisture resistan wallboard in 'wet areas'. Gypframe MF8 strap hangers to be fixed to u/s of concrete soffit with Gypframe M12 soffit cleats. Proprietary primary and secondary support grids to be provided at centres in accordance with manufacturers standard details. All perimeter channels etc. to be provided in accordance with manufacturers standard details. All joints to be taped and jointed, giving a smooth

Gyproc Soundbloc Moisture Resistant plasterboard.

Type P2. Typical Gypwall Quiet IWL Separating Wall - 2 layers of 15mm British Gypsum Soundbloc or similar to each side. All joints to be taped and jointed, giving a smooth and seamless finish ready for

Type P2M. As type P2, but with outer layer replaced with 15mm

Gyproc Soundbloc Moisture Resistant plasterboard ('wet' side).

15mm Gyproc SounBloc Moisture Resistant plasterboard ('wet' side)

Cooltherm K118 to window returns.

Type P4M. Thermal Lining to existing buildings to Wet areas (upper floors) - Gyplyner Universal GL1 channels at 600mm centres with 32.5mm timber studs, 82.5mm Kooltherm K12 board - insulation notched where required with 12.5mm Gyproc Wallboard Moisture Resistant. All joints to be taped and jointed, giving a smooth and seamless finish, ready for decoration.

Type P5 & P5M. SVP Boxing. 2 no. layers 15mm SoundBloc plasterboard, on 60mm Gypframe studwork generally to svp casings. All joints to be taped and jointed, giving a smooth and seamless finish, ready for decoration. Pipework to be wrapped in 50mm unfaced mineral wool. NB. 15mm Soundblock MR to replace outer layer of boxing in 'Wet' areas (Bathrooms, WCs, Utility Cupboards, Kitchens, etc). Boxings to be fully filled with insulation when adjoining solid party walls.

Type P6. Separating Wall Gypwall Quiet IWL (Community Facility) -2 no. layer of 15mm British Gypsum Duraline (both sides). All joints to be taped and jointed, giving a smooth and seamless finish ready for decoration.

Type P7. Service Riser Wall (Shaftwall) FR60 minutes - 2 layers Fireline, 25mm Isowool APR1200, 20mm Gyproc coreboard on Gypframe 60 studs at 600mm centres. All joints to be taped and jointed, giving a smooth and seamless finish ready for decoration.

(generally to existing buildings - Basements) - Gyplyner IWL at 600mm centres with 1 layer of 12.5mm British Gypsum Gyproc density 10kg/m3 between studs. All joints to be taped and jointed, giving a smooth and seamless finish, ready for decoration.

Gyproc Wallboard Moisture Resistant plasterboard. Type P9. Load-bearing studwork to external Wall (Rosalind Franklin)

Type P8M. As type P8, but with Wallboard replaced with 12.5mm

2 no. layers of 15mm British Gypsum Soundbloc on Vapour Control layer. All joints to be taped and jointed, giving a smooth and seamless finish ready for decoration

Type P9M. As type P9, but with Soundbloc replaced with 15mm Gyproc Soundbloc Moisture Resistant plasterboard.

Type P10. Separating Wall Gypwall Quiet IWL (Pavilions) - 2 no. layer of 15mm British Gypsum Soundbloc or similar to each side. All joints to be taped and jointed, giving a smooth and seamless finish ready for decoration

Type P10M. As type P10, but with one side of Soundbloc replaced with 15mm Gyproc Soundbloc Moisture Resistant plasterboard ('wet'

**Type P10M2**. As type P10, but with outer layers replaced with 15mm Gyproc Soundbloc Moisture Resistant plasterboard (both sides)

Type P11. As type P4, but with additional membraine Newton Lath or similar fixed directly to masonry wall to the height of approx 1200mm from the FFL. Slots to be incorporated to top and bottom of the lining

**Internal Partitions:** 

Type P20. Internal Partition width 97mm. 70mm Gypframe 'C' studs at max. 600mm centres with 1 layer of 12.5mm British Gypsum Gyproc SoundBloc to both sides. All joints to be taped and jointed, giving a smooth and seamless finish, ready for decoration.

Type P20M. As type P20, but with one side of SoundBloc replaced with 12.5mm Gyproc Soundbloc Moisture Resistant plasterboard Type P20M2. As type P20, but with both layers replaced with

12.5mm Gyproc Soundbloc Moisture Resistant plasterboard (both

Type P21. Internal Partition width 155mm. 92mm Gypframe 'C' studs at max. 600mm centres with 1 layer of 12.5mm British Gypsum Gyproc SoundBLoc on 18mm Plywood to both sides. All joints to be

Type P21M. As type P21, but with one side of SoundBloc replaced with 12.5mm Gyproc Soundbloc Moisture Resistant plasterboard

taped and jointed, giving a smooth and seamless finish, ready for

Type P21M2. As type P21, but with both layers replaced with 12.5mm Gyproc Soundbloc Moisture Resistant plasterboard (both

Type P22. Timber stud braced wall. 100mm timber studs at 600mm centres with 1 layer of 18mm Plywood to each side and 1 layer of 12.5mm Gyproc SoundBloc plasterboard to both sides. All joints to be taped and jointed, giving a smooth and seamless finish, ready for

Type P22M. As type P22, but with one side of SoundBloc replaced with 12.5mm Gyproc Soundbloc Moisture Resistant plasterboard Type P23. Timber stud braced wall. 140mm timber studs at 600mm

centres with 1 layer of 18mm Plywood to both sides and 1 layer of 12.5mm Gyproc SoundBloc plasterboard to both sides. All joints to be taped and jointed, giving a smooth and seamless finish, ready for

Type P23M.As type P23, but with one side SoundBloc replaced with 12.5mm Gyproc Soundbloc Moisture Resistant plasterboard ('wet'

Type P24. Internal Partition width 122mm. 70mm Gypframe 'C' studs at max, 600mm centres with 2 layers of 12.5mm British Gypsum Gyproc SoundBLoc to each side. All joints to be taped and jointed, giving a smooth and seamless finish, ready for decoration.

Type P24M.As type P24, but with one side of SoundBloc replaced with 12.5mm Gyproc Soundbloc Moisture Resistant plasterboard

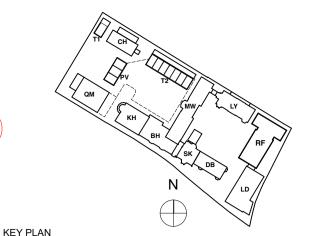
Wall with 1 layer of 12.5mm British Gypsum Gyproc Wallboard. All joints to be taped and jointed, giving a smooth and seamless finish ready for decoration.

Type P25M.As type P25, but with 'wet' side plasterboard replaced with 12.5mm Gyproc Wallboard Moisture Resistant board.

Type P26M. Internal Partition width 129mm. 92mm Gypframe 'C' studs at max. 600mm centres with 1 layer of 12.5mm Gyproc Soundbloc Moisture Resistant plasterboard on 12mm Plywood to one side with 1 layer of 12.5mm Gyproc Soundbloc Moisture Resistant plasterboard on opposite side. All joints to be taped and jointed, giving a smooth and seamless finish, ready for decoration.

12mm Plywood to both sides. 

DIMENSION AT ORIGINAL SHEET SIZE Contractors must check all dimensions on site. Only figured dimensions are to be worked from. Discrepancies must be reported to the Architect before proceeding. This drawing is Copyright



Floor build-ups may vary depending on the location. Basement and Ground Floor accommodation will have different floor build-up which derives from the u-value and waterproofing requirements. For floor build-ups refer to the drawing: 9000-DRG-11GN-DE001

Putty Pads for electrical sockets / radiator pipe drop detail within Party wall

Timber studs to door opening within partitions.

For access panel detail refer to British Gypsum Standard ceiling Gyproc

FOR TENDER

REVISION

DR'N CH'KD DATE

Issued for Constructio P-Number descriptions Added/Revised



MOUNT ANVIL LTD



DATE

MRR

September 2016

**DRAWN BY** 

KIDDERPORE AVENUE

Generally Applicable

Dry Lining Details 3

DRAWING No.

Type P25. Timber Stud Wall (Queen Mothers Hall) 100mm Stud SCALE 1:10 @ A1

Type P26M2. Internal Partition width 141mm. As P26M but with

15 230 9000-DRG-00GN-DE032 A&Q PARTNERSHIP (LONDON) LTD THE LUX BUILDING, 2-4 HOXTON SQUARE, LONDON N 1 6 NU Tel: 020 7613 2244 Fax: 020 7613 2642 Email:london@aqp.co.uk

ARCHITECTURE DESIGN MASTERPLANNING INTERIORS