
## TEMPORARY ASPHALT SURFACING (WESTERN ENTRANCE)

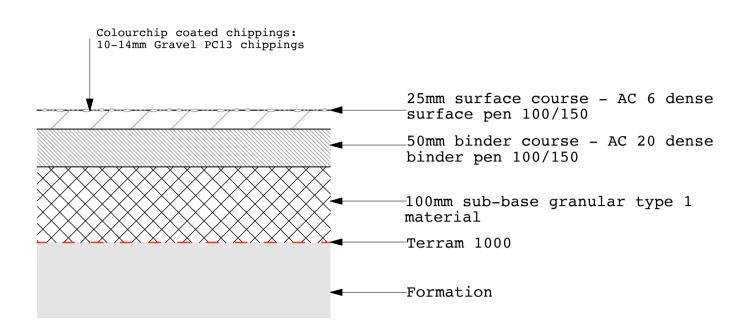
DETAIL 107A

Asphalt Access Road \_Vehicular



DETAIL 107B

Asphalt Access Road \_Pedestrian



COLOURCHIP COATED CHIPPINGS: to be spread evenly over surface and rolled into hot ashphalt at time of laying.


## Chippings:

PEDESTRIAN (Detail 107B) (Engineers drawing Type D14) PC13, 10/14mm Gravel (Flint Gravel aggregate with PSV of 36)

VEHICULAR (Detail 107A) (Engineers drawing Type D13) PC9, 14mm Harden Red (Red Granite with PSV of 62)

Spread @ 5.0kg/m2 in accordance with manufacturer's instructions. Supplier www.ayton.co.uk

14mm Harden Red (Red Granite with PSV of 62)



Tarmac Access Road \_Vehicular

10/14mm Gravel (Flint Gravel aggregate with PSV of 36)



Tarmac Access Road \_Pedestrian

- Do not scale from drawings. - To be read in conjuntion with all relevant Architects', Services and Structural Engineers' drawings. - All existing site, tree and building information has been compiled from

Notes

different sources. - All dimensions to be checked on site. Revisions

PLANNING CONDITION ISSUE

Kingsgate Liddell Project Project No.

Client

KL037 Revision Camden council

Date 18.01.2017 1:5 @ A1 Scale

Drawing Name. Western Access: Temporary asphalt surface KL037.F.SD.107

3A Iliffe Yard LONDON SE17 3QA Telephone +44 (0)207 703 3270

www.jcla.co.uk

Notes