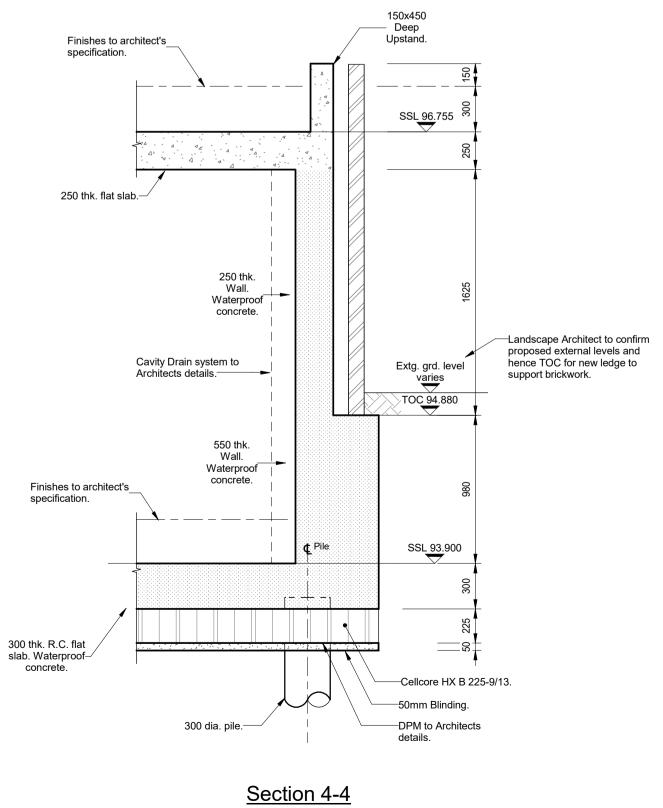
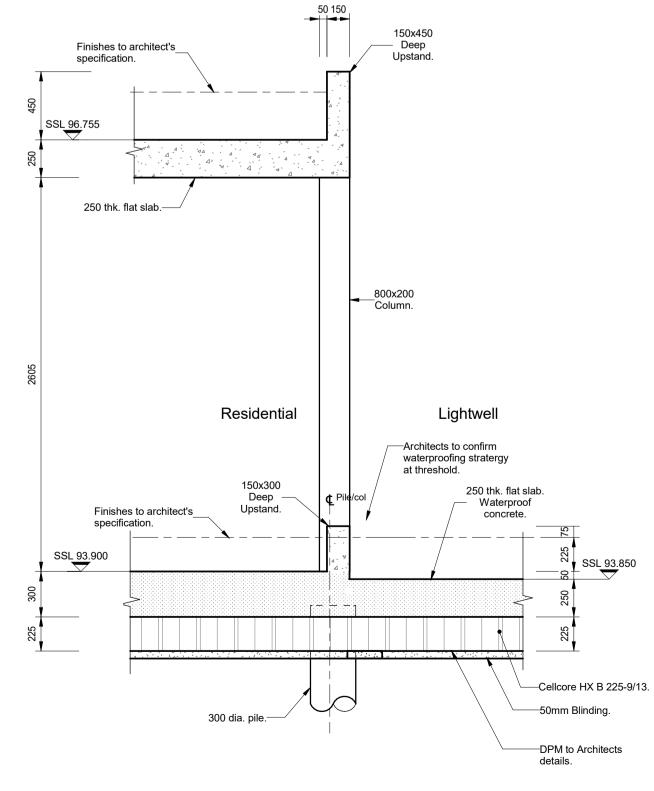


SSL 92.525

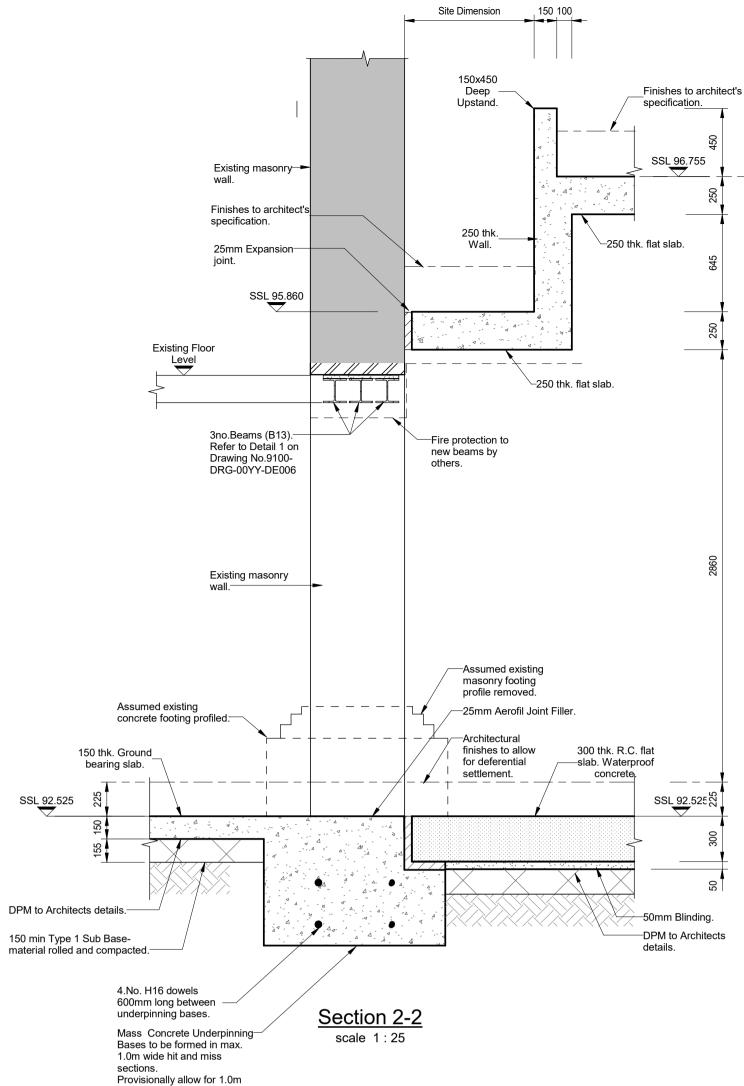
deep underpinning bases subject to confirmation of existing footings.

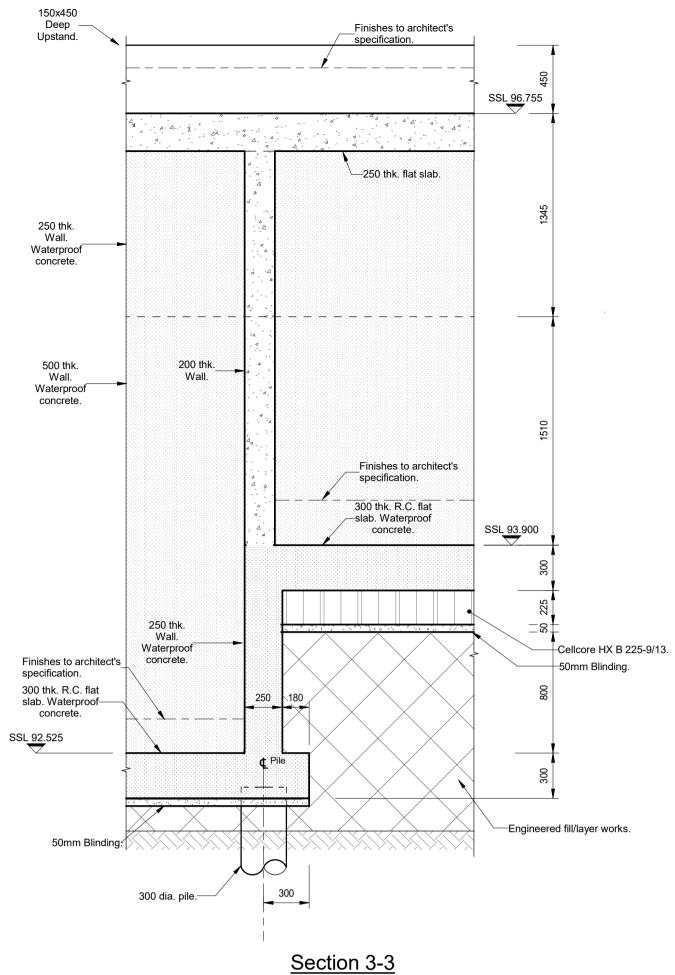
Section 1-1 scale 1 : 25

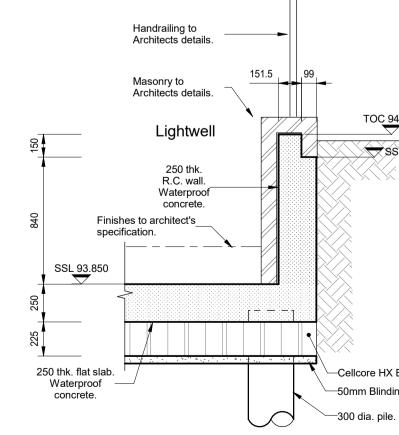




scale 1 : 25







Section 5-5 scale 1 : 25

Section 6-6 scale 1:25

General Notes

- Drawings shall be referred to for structural work only unless otherwise stated and read in conjuction with Architect's, Service Engineer's and Sub-Contractor's drawings.
- 2. The Contractor shall check all levels and dimensions, any errors or omissions are to be reported at once to the Engineer.
- 3. Existing layouts and levels based upon Murphy's surveys information received to date (February 2016)
- 4. For Key and Member Schedules refer to drawing no. 9100-DRG-99YY-GN010
- 5. For General Notes refer to drawing no. 9100-DRG-99YY-GN002.
- Indicates areas of concrete to be formed in waterproof concrete.

NOTE FURTHER TRIAL PITS REQUIRED TO CONFIRM EXISTING FOOTINGS AND HENCE EXTENT OF UNDERPINNING REQUIRED.

NOT WATERPROOFING STRATEGY TO BE CONFIRMED BY OTHERS.

REFER TO DRAWING No. 9100-DRG-03SK-LG001 & GF001 FOR SECTION LOCATIONS.

NOT QUOTED TOP OF CONCRETE LEVELS (TOC) TO BE CONFIRMED BY ARCHITECT.

scale 1 : 25

