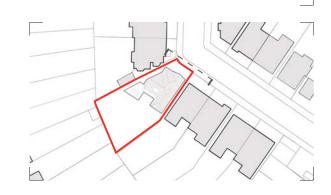
# PROPOSED DRAWINGS ELEVATIONS



# Key

- 1 New timber panel door to match existing, set within existing porch
- 2 New double glazed timber framed windows



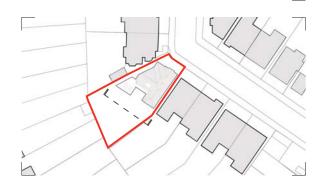
FRONT ELEVATION. DRAWING no. 2100/B. 1:100@A3

# PROPOSED DRAWINGS ELEVATIONS



# Key

- 1 Access to basement
- 2 Metal railing in historic form, painted black
- 3 Flat glazed roof light
- 4 New double glazed timber framed window



REAR ELEVATION. DRAWING no. 2101/B. 1:100@A3

#### PROPOSED DRAWINGS **ELEVATIONS**



## Key

- Access to basement 1
- Metal railing in historic form, painted black 2
- Flat glazed roof light 3
- New double glazed timber framed window Privacy screen 1.8m obscure glass 4



REAR ELEVATION-SECTION. DRAWING no. 2102/B. 1:100@A3

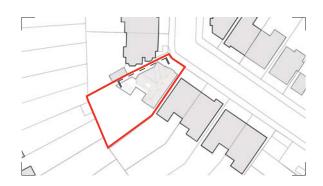
kyson' 10 CLORANE GARDENS, LONDON, NW3 7PR

### PROPOSED DRAWINGS **ELEVATIONS**



## Key

- 2
- Flat glazed roof light Privacy Screen 1.8m obscure glass New double glazed timber frame window



WEST ELEVATION. DRAWING no. 2103/B. 1:100@A3

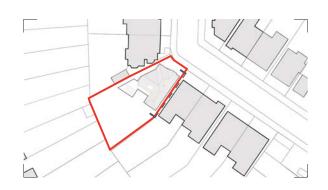
kyson<sup>i</sup> 10 CLORANE GARDENS, LONDON, NW3 7PR

### PROPOSED DRAWINGS **ELEVATIONS**



## Key

- Flat glazed roof light New double glazed timber frame window



EAST ELEVATION. DRAWING no. 2104/C. 1:100@A3