Date: 14.10.16

Revision: 7



Crowne Plaza Kings Cross - External Signage

SIGN 1 - Elevation Branding

1530



ECROWNE DIAZA®

2500

High Level Branding Signage

Built-up Aluminium channel letters with acrylic faces and face illumination achieved by means of internally mounted LED modules. Side return depth to be 75mm.

To appear white during day and light up white at night.

Registration Mark to be flat aluminium disk with exterior grade applied vinyl graphic. (white letter + outline on corporate plum background).

Access by means of existing onsite window-cleaning Cradle.

Font: As per Crowne Plaza corporate signage guidelines

Colours: White letter faces, Side returns & Trims to be Crown Plaza plum (Pantone 228C)

Quantity: 1

Example Letter



Cross

Client:

Project:

Start Date: 07.07.16
Rev. Number: 7

Crowne Plaza Kings

Signage Schedule

Rev. Date: 14.10.16 Drawn By: TMW

Notes:

EXISTING



PROPOSED



SITE DIMENSIONS



Colour References:

Drawing Title:

Crowne Plaza Kings Cross - External Signage



inspired signage and architectural creations

t 0845 604 0899

e info@ascotsigns.com www.ascotsigns.com

Crowne Plaza Kings Cross - External Signage

SIGN 2 - Elevation Branding

2035

3265

High Level Branding Signage

Built-up Aluminium channel letters with acrylic faces and face illumination achieved by means of internally mounted LED modules. Side return depth to be 75mm.

To appear white during day and light up white at night.

Registration Mark to be flat aluminium disk with exterior grade applied vinyl graphic. (white letter + outline on corporate plum background).

Access by means of existing onsite window-cleaning Cradle.

Font: As per Crowne Plaza corporate signage guidelines

Colours: White letter faces, Side returns & Trims to be Crown Plaza plum (Pantone 228C)

Quantity: 1

Example Letter





Client:

Project: Crowne Plaza Kings Cross


Signage Schedule

Start Date: 07.07.16 Rev. Number: 7

Rev. Date: 14.10.16 Drawn By: TMW

Notes:

EXISTING



PROPOSED



SITE DIMENSIONS



Colour References:

Drawing Title:

Crowne Plaza Kings Cross - External Signage



inspired signage and architectural creations

t 0845 604 0899

e info@ascotsigns.com w www.ascotsigns.com



All rights reserved. All drawings and written material on this document constitute original and unpublished work of Ascot Sign Systems and must not be duplicated, used or disclosed without prior consent of the company.

Signage Schedule

SIGN 3 - Elevation Branding OPTION 1(SIZED TO MATCH WIDTH OF EXISTING HOLIDAY INN LETTERING)

Client:

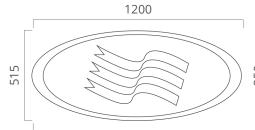
Project:

Crowne Plaza Kings Cross

Start Date: 07.07.16 Rev. Number: 7

Rev. Date: 14.10.16 Drawn By: TMW

Notes:



CROWNE PLAZA

4950

High Level Branding Signage

Built-up Aluminium channel letters with acrylic faces and face illumination achieved by means of internally mounted LED modules. Side return depth to be 75mm. To appear white during day and light up white at night.

Registration Mark to be flat aluminium disk with exterior grade applied vinyl graphic. (white letter + outline on corporate plum background).

Access by means of existing onsite window-cleaning Cradle.

Font: As per Crowne Plaza corporate signage guidelines

Colours: White letter faces, Side returns & Trims to be Crown Plaza plum (Pantone 228C)

Quantity: 2


EXISTING



PROPOSED



SITE DIMENSIONS



Colour References:

Drawing Title:

Crowne Plaza Kings Cross - External Signage



inspired signage and architectural creations

t 0845 604 0899

e info@ascotsigns.com www.ascotsigns.com



Signage Schedule

SIGN 3 - Elevation Branding OPTION 2 (SIZED TO ALIGN WITH WINDOWS)

Client:

Project:

Crowne Plaza Kings Cross

Start Date: 07.07.16 Rev. Number: 7

Rev. Date: 14.10.16 Drawn By: TMW

Notes:



ECROWNE PLAZA

7285

High Level Branding Signage

Built-up Aluminium channel letters with acrylic faces and face illumination achieved by means of internally mounted LED modules. Side return depth to be 75mm. To appear white during day and light up white at night.

Registration Mark to be flat aluminium disk with exterior grade applied vinyl graphic. (white letter + outline on corporate plum background).

Access by means of existing onsite window-cleaning Cradle.

Font: As per Crowne Plaza corporate signage guidelines

Colours: White letter faces, Side returns & Trims to be Crown Plaza plum (Pantone 228C)

Quantity: 2

EXISTING



PROPOSED



SITE DIMENSIONS



Colour References:

Drawing Title:

Crowne Plaza Kings Cross - External Signage



inspired signage and architectural creations

t 0845 604 0899

e info@ascotsigns.com

w www.ascotsigns.com

Crowne Plaza Kings Cross - External Signage

Signage Schedule


Client:

Project: Crowne Plaza Kings Cross

Start Date: 07.07.16 Rev. Number: 7

Rev. Date: 14.10.16 Drawn By: TMW

Notes:



Carrier Rail-Mounted Lettering

Built-up Aluminium channel letters with acrylic faces and face illumination achieved by means of internally mounted LED modules. Mounted between pillars by means of fabricated support framework. Framework to be PPC finished (light grey). To appear plum during day and light up white at night. Access from mobile tower scaffold.

Font: As per Crowne Plaza corporate signage guidelines

Colours: Crown Plaza plum (Pantone 228C)

Quantity: 1


EXISTING

PROPOSED





SITE DIMENSIONS



Colour References:

Drawing Title:

Crowne Plaza Kings Cross - External Signage



inspired signage and architectural creations

t 0845 604 0899

e info@ascotsigns.com w www.ascotsigns.com

