PLANNING APPLICATION

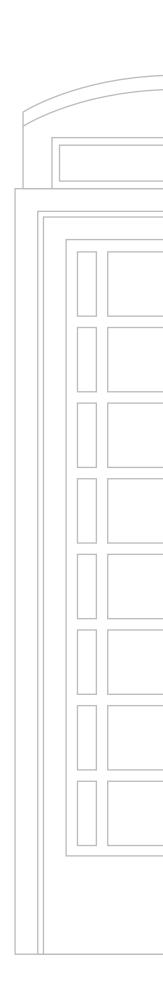
INTERNAL/EXTERNAL SPECIFICATIONS

ALL BOXES (K6A, K6B, K6C, K6D)

28/07/2016







LIST OF EQUIPMENT

USER

VOIP handset

Printer

Scanner

Water cooler

Heater/fan

Stool

Bin

Air freshener

2 x UK power sockets

1 x international power sockets

2 x USB sockets

SECURITY

CCTV camera

2 x keypad readers

Escape handle

Emergency door release

Door lock

Panic button

Smoke detector

Network controller (under desk)

Timer (under desk)

Router (under desk)

FITTINGS

2 x LED strip lights

3 x PVC foam sheet (Foamex) window/door graphic panels

1 x aluminium composite sheet (Dibond FR) back panel

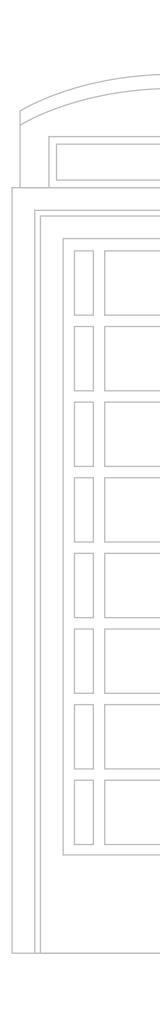
1 x acryllic ceiling panel

Desk: powder coated mild steel Shelf: powder coated mild steel

Stool: rigid plastic and powder coated mild steel

Floor: aluminium tread plate





LAYOUT RIGHT-HAND OPENING BOXES (K6A, K6D) 840mm FRONT ELEVATION 5mm acryllic false ceiling CCTV camera light smoke detector 3mm DiBond FR panel overlaps left and right by 30mm to cover cables air freshener printer scanner Shelf w 740mm, d 200mm, h 2mm LED strip light fixed under shelf Mild steel, powder coated phone water cooler 240v sockets x 2 international socket x 1 USB sockets x 2 Desk/shelf w 800mm, d 360mm, h 2mm LED strip light fixed under shelf Mild steel, powder coated 800mm Stool Seat: rigid moulded plastic Frame: mild steel, powder coated

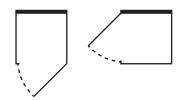
Floor

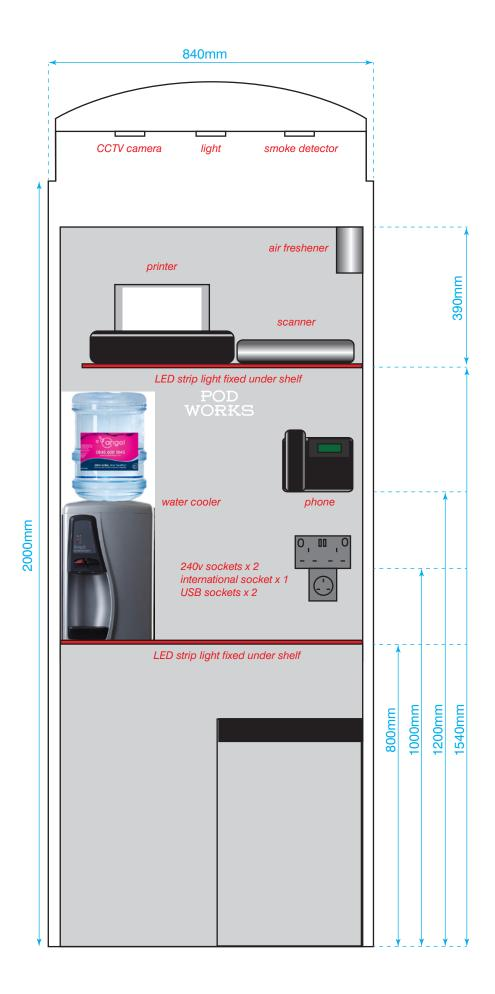
5mm aluminium tread plate

LAYOUT

LEFT-HAND OPENING BOXES (K6B, K6C)

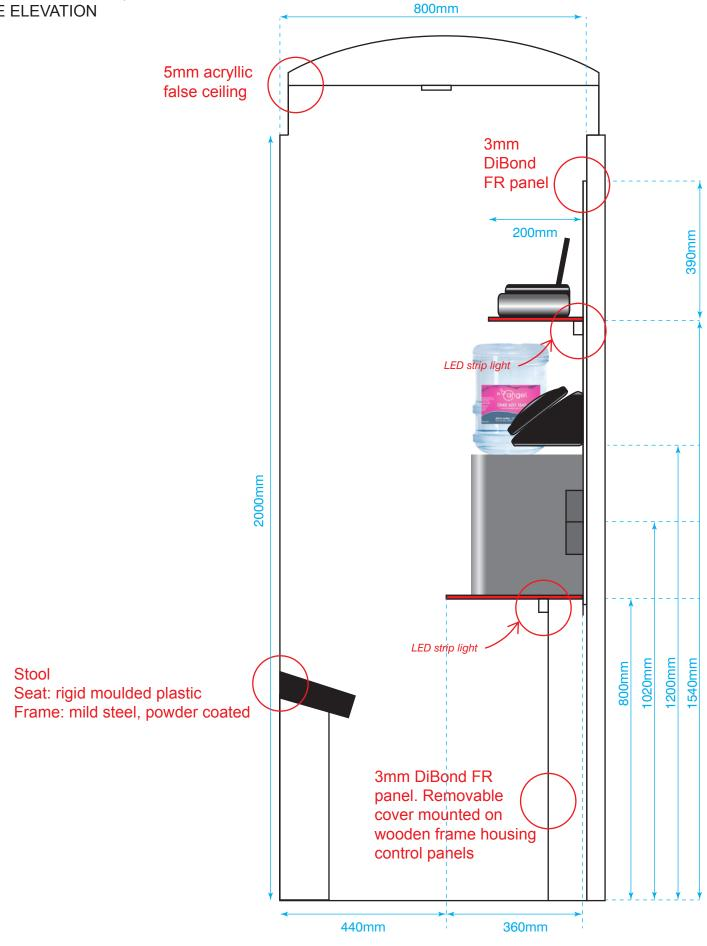
FRONT ELEVATION





LAYOUT

ALL BOXES (K6A, K6B, K6C, K6D) SIDE ELEVATION

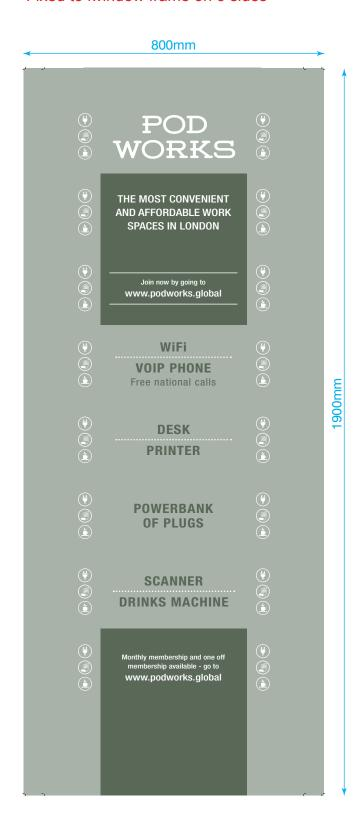



GRAPHIC PANELS

ALL BOXES
WINDOW PANEL (OUTSIDE)

WINDOW PANEL (INSIDE)

- Printed 3mm Foamex
- · Fixed to iwindow frame on 3 sides





INTERNAL

• External and internal keypads

