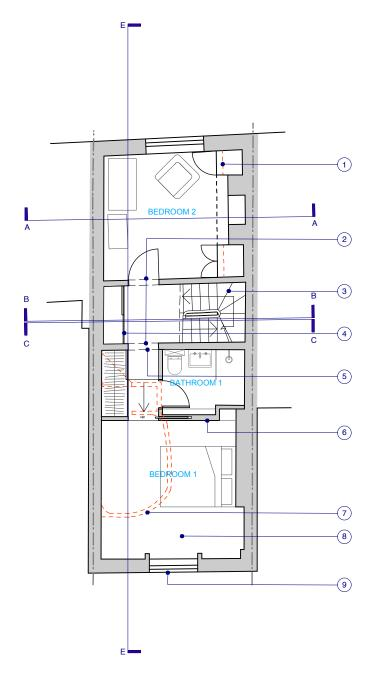
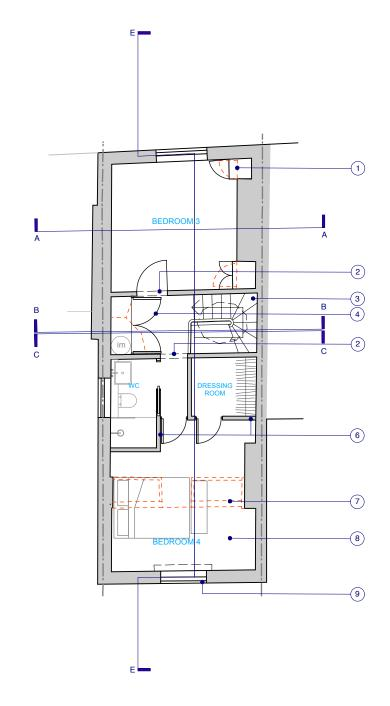


	ΓλΠ	
Notes:	< _	/
All construction to comply with a Buildings regulations and Britisl All dimensions are to be checke contractor prior to construction. notified to the author of the drax For all structural works informat Engineers drawings.	n Standards ed on site b Any querie wing.	s. y the s are to be
Key:		
Line of existing to be re	emoved or	altered
1 New metal staircase, pai lightwell similar to neight		
2 Existing shingles to be re Portland stone	eplaced wit	h
3 Metal bar security gate		
A Reinstate external openi solid wood paneled door	ng - with tir	nber frame
5 Replace metal frame wir frame sash window to m details of neighbouring p New metal bar frame -pa added to front of window	ndow with ti atch Georg roperty win ainted white	ian bar idows. e, to be
6 Remove raised timber flo basement floor level	poring to ma	atch
7 New WC under stairs		
8 Replace old timber stairc floor to Basement floor w staircase allowing for mo drawing 1502-P-300 & 1 details of staircase	vith new tim ore headroc	nber om. See
(9) Replace existing door wi	th smaller of	opening
(10) Removal of wall and nar	row doors	
(11) Masonary return		
(12) Removal of existing glas replace with new full wid	th glass ex	tension
(13) New masonary wall built	alongside	party wall
(14) New wall to align with ex	isting	
(15) Full height sliding glass of		
(16) Removal of existing distr	essed shee	d volume
(17) Replace low wall with ca gate to match neighbour	st iron railir ing propert	ng with ies
(18) Make good external step black and white mosaic t	os with ever tile finish	n risers and
T1 Tree within falling distan development	ce of propo	sed
Rev P3 - 15.08.16 Ground floo ground to basement staircase		etained and
Rev P2 - 07.07.16 Rear wall a	nd staircas	e revised
Rev P1 - 18.12.15 Issued for F	Planning	
TRELLIK DESIGN STUDIO		\rightarrow
UNIT 1A HAZELWOOD, GOL LONDON W10		DENS
T: +44 (0)7776 085694 E: HELLO@TRELLIKDESIGNSTUI W: WWW.TRELLIKDESIGNSTUDI		
Client: EDOUARD & ANNE-SOPHIE	Date Cre	ated: BER 2015
Project: 66 LEIGHTON ROAD		DEITEOTO
Drawing Title: PROPOSED BASEMENT & GR	OUND FLC	OOR PLAN
Scale: 1:100	Revision 15.08.16	Date:
Drawing No:	Checked by:	Revision:
1502-P-110	NG	P3

8m 10m





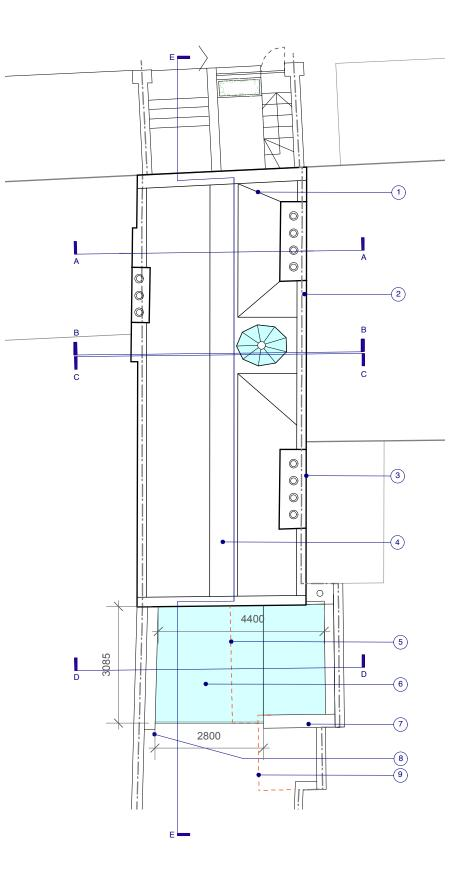
1 PROPOSED FIRST FLOOR PLAN SCALE 1:100@A3





8m

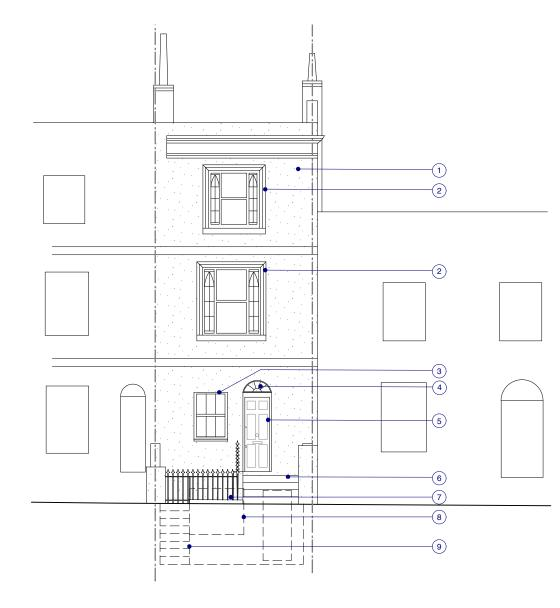
	Notes:	
	All construction to comply wit current Buildings regulations	
	Standards. All dimensions are to be chec contractor prior to constructio be notified to the author of th For all structural works inform Structural Engineers drawing Key:	cked on site by the on. Any queries are to e drawing. nation refer to
	Line of existing to be re	moved or altered
	(1) Remove existing joinery	
	(2) Retain existing door and	architrave and
	make good	
	(3) Retain existing stair	
	(4) Adding internal cupboard utility on First Floor and F cupboard on Second floo cupboard.	Replace existing
	5 Adding raised timber floo drainage and pipe access	
	6 New Internal wall to enclo floor; and dressing room floor	
	7 Removal of existing bath partition	proom floor and
	8 Existing sloped floor to be leveled timber floor to ma	
	9 Replace window with new window to match georgia neighbouring properties	
	Rev P3 - 15.08.16 No Revisio	n
	Rev P2 - 07.07.16	
	Staircase and internal partition Rev P1 - 18.12.15 Issued for P	
	TRELLIK /	
	DESIGN STUDIO	
	LONDON W10	
	T: +44 (0)7776 085694 E: HELLO@TRELLIKDESIGNSTUE	
	W: WWW.TRELLIKDESIGNSTUDIC	D.COM Date Created:
	EDOUARD & ANNE-SOPHIE	SEPTEMBER 2015
	Project: 66 LEIGHTON ROAD	
	Drawing Title: PROPOSED FIRST & SECOND	FLOOR PLAN
	Scale: 1:100	Revision Date: 15.08.16
	Drawing No:	Checked by: Revision: NG P3
	1502-P-111	
	DO NOT SCALE FROM DRAWIN CHECKED ON SITE. REPORT	OMISSIONS AND
10m	DISCREPANCIES TO THE ARCH	ITECT IMMEDIATELY

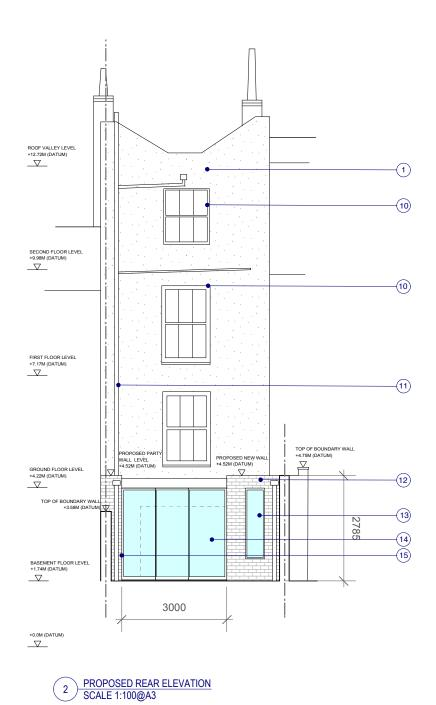






		\mathbb{N}
	(\uparrow
	Notes:	
	All construction to comply with current Buildings regulations	
	Standards. All dimensions are to be chec contractor prior to constructio be notified to the author of the For all structural works inform Structural Engineers drawing:	n. Any queries are to e drawing. ation refer to
	Key:	
	 Line of existing to be re Poor details of existing flat 	
	Poor details of existing file areas of roof junctions to similar product to parapet 2 To reinstate coping stone	be replaced with levels.
	inadequate coping.	is no coping detail or
	3 To renew all weathered a repair cracking for all chir	nney stacks
	4 Existing metal lining to ce be repaired with similar m	naterial.
	5 Line of existing Glass ext	
	 6 Extend glass extension to 7 New brick wall to replace 	
	white (8) New masonary wall built a	
	9 Removal of existing shed	volume
	Rev P3 - 15.08.16 No Revisior	ı
	Rev P2 - 07.07.16 Rooflight on extension -brick wall extended	hitted & Rear
	Rev P1 - 18.12.15 Issued for P	lanning
	TRELLIK 🔨	
	DESIGN	
	UNIT 1 A HAZELWOOD, GOLE	
	LONDON W10 5	וחפ
	E: HELLO@TRELLIKDESIGNSTUD	
	Client: EDOUARD & ANNE-SOPHIE	Date Created: SEPTEMBER 2015
	Project:	
	66 LEIGHTON ROAD Drawing Title:	
	PROPOSED ROOF PLAN	Revision Date:
	1:100	15.08.16
	Drawing No: 1502-P-112	Checked by: Revision: NG P3
	DO NOT SCALE FROM DRAWIN	G. ALL DIMS TO BE
8m 10m	CHECKED ON SITE. REPORT DISCREPANCIES TO THE ARCHI	OMISSIONS AND

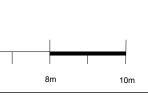


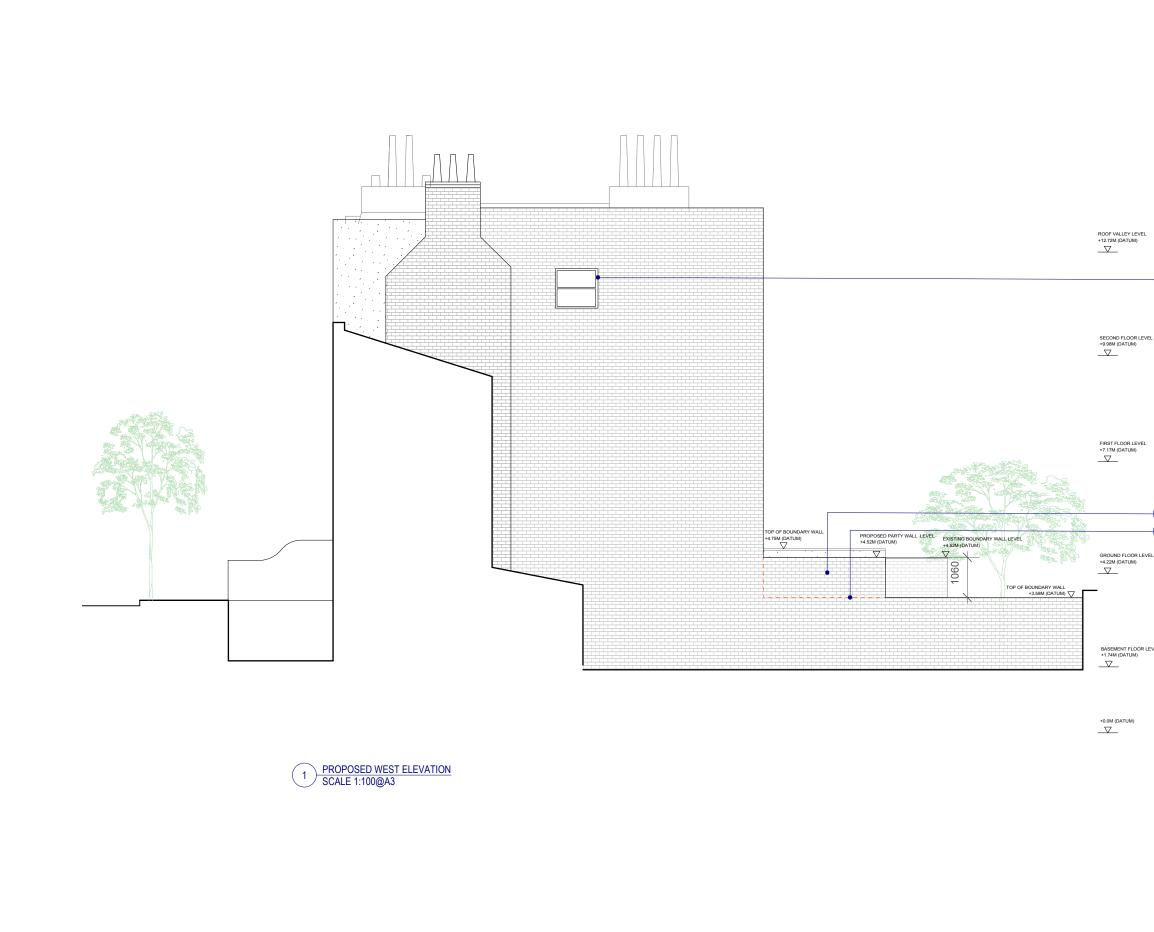


1 PROPOSED FRONT ELEVATION SCALE 1:100@A3



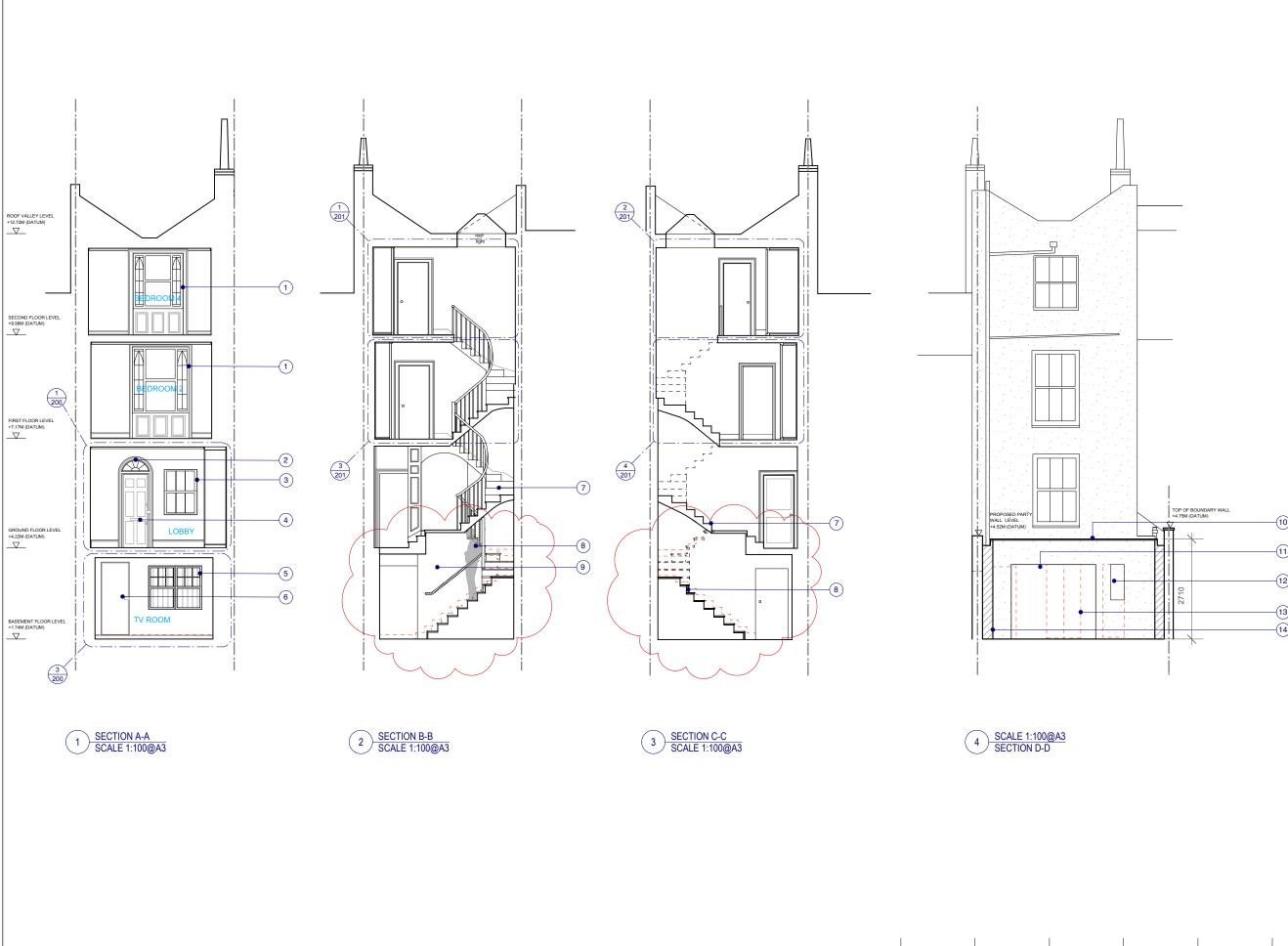
Notes:	-	
All construction to comply wit current Buildings regulations Standards.	and British	1
All dimensions are to be cher contractor prior to construction be notified to the author of the For all structural works inform Structural Engineers drawing	on. Any que e drawing. nation refer	eries are to
Key:		
Line of existing to be re		
(1) General render reinstated areas of cracking.	ment works	s to repair
2 Retain and repair existing	-	
3 Replace window with tim window to match georgia neighbouring properties	ıber frame ın bar detai	sash ils of
Addition of a fanlight atop enhance Georgian chara match neighbouring prop	cter of hou	
5 New six panelled wooder painted finish	ו door with	
6 Repair external steps to prisers and replace aspha black and white mosaic ti	It covering	
7 Replace low wall with cas match neighbouring prop	st iron railir erties	ng to
8 Replace old window in lig frame sash window to m features of the house and properties. Window to he rods in front. See elevatio no. 1502-P-200 for eleva	atch georg d neighbou ave metal s on no. 4 on	ian ring security drawing
9 New metal staircase, pair lightwell similar to neighb	nted black	-access to
(10) Replace window with new window to match georgia neighbouring properties		
(11) Re-route drainage pipe to	o flow to or	ne side
(12) White painted brick wall		
13 New timber framed windo 1850mm 14 New 3no Glass sliding particular		
frame -painted black		
(15) New masonary wall built	alongside	party wan
Rev P3 - 15.08.16 No Revisio	n	
Rev P2 - 07.07.16 Rear Wall re extension brick wall extended		rear
Rev P1 - 18.12.15 Issued for P	Planning	
TRELLIK DESIGN		\mathbf{i}
UNIT 1A HAZELWOOD, GOLI LONDON W10		DENS
T: +44 (0)7776 085694 E: HELLO@TRELLIKDESIGNSTUE	DIO.COM	
W: WWW.TRELLIKDESIGNSTUDIC		· .a.,
Client: EDOUARD & ANNE-SOPHIE	Date Cre SEPTEM	ated: BER 2015
Project: 66 LEIGHTON ROAD	1	
Drawing Title: PROPOSED ELEVATIONS		
Scale:	Revision	Date:
1:100	15.08.16	• • •
Drawing No: 1502-P-120	Checked by: NG	Revision: P3
DO NOT SCALE FROM DRAWIN CHECKED ON SITE. REPORT		







	Notes:
	All construction to comply with all relevant and
	current Buildings regulations and British Standards.
	All dimensions are to be checked on site by the contractor prior to construction. Any queries are to
	be notified to the author of the drawing. For all structural works information refer to
	Structural Engineers drawings. Key:
	Line of existing to be removed or altered
	(1) Retain and repair existing windows
	2 New brick wall - brick to match existing
	(3) Line of existing boundary wall
)	
)	
)	
	Rev P3 - 15.08.16 No Revision Rev P2 - 07.07.16 Issued for Planning
	Rev P1 - 18.12.15 Issued for Planning
	TRELLIK
	DESIGN STUDIO
	UNIT 1A HAZELWOOD, GOLBORNE GARDENS
	LONDON W10 5DT
	T: +44 (0)7776 085694
	E: HELLO@TRELLIKDESIGNSTUDIO COM
	E: HELLO@TRELLIKDESIGNSTUDIO.COM W: WWW.TRELLIKDESIGNSTUDIO.COM
	W: WWW.TRELLIKDESIGNSTUDIO.COM Client: Date Created:
	W: WWW.TRELLIKDESIGNSTUDIO.COM Client: EDOUARD & ANNE-SOPHIE SEPTEMBER 2015
	W: WWW.TRELLIKDESIGNSTUDIO.COM Client: Date Created:
	W: WWW.TRELLIKDESIGNSTUDIO.COM Client: EDOUARD & ANNE-SOPHIE Project: 66 LEIGHTON ROAD Drawing Title:
	W: WWW.TRELLIKDESIGNSTUDIO.COM Client: EDOUARD & ANNE-SOPHIE Project: 66 LEIGHTON ROAD Drawing Title: PROPOSED WEST ELEVATION
	W: WWW.TRELLIKDESIGNSTUDIO.COM Client: EDOUARD & ANNE-SOPHIE Project: 66 LEIGHTON ROAD Drawing Title:
	W: WWW.TRELLIKDESIGNSTUDIO.COM Client: Date Created: EDOUARD & ANNE-SOPHIE Date Created: Project: 66 LEIGHTON ROAD Drawing Title: PROPOSED WEST ELEVATION Scale: Revision Date: 1:100 15.08.16 Drawing No: Checked by:
	W: WWW.TRELLIKDESIGNSTUDIO.COM Client: Date Created: EDOUARD & ANNE-SOPHIE SEPTEMBER 2015 Project: 66 LEIGHTON ROAD Drawing Title: PROPOSED WEST ELEVATION Scale: Revision Date: 1:100 15.08.16
	W: WWW.TRELLIKDESIGNSTUDIO.COM Client: Date Created: EDOUARD & ANNE-SOPHIE SEPTEMBER 2015 Project: 66 LEIGHTON ROAD Drawing Title: PROPOSED WEST ELEVATION Scale: Revision Date: 1:100 15.08.16 Drawing No: Checked by:



2m

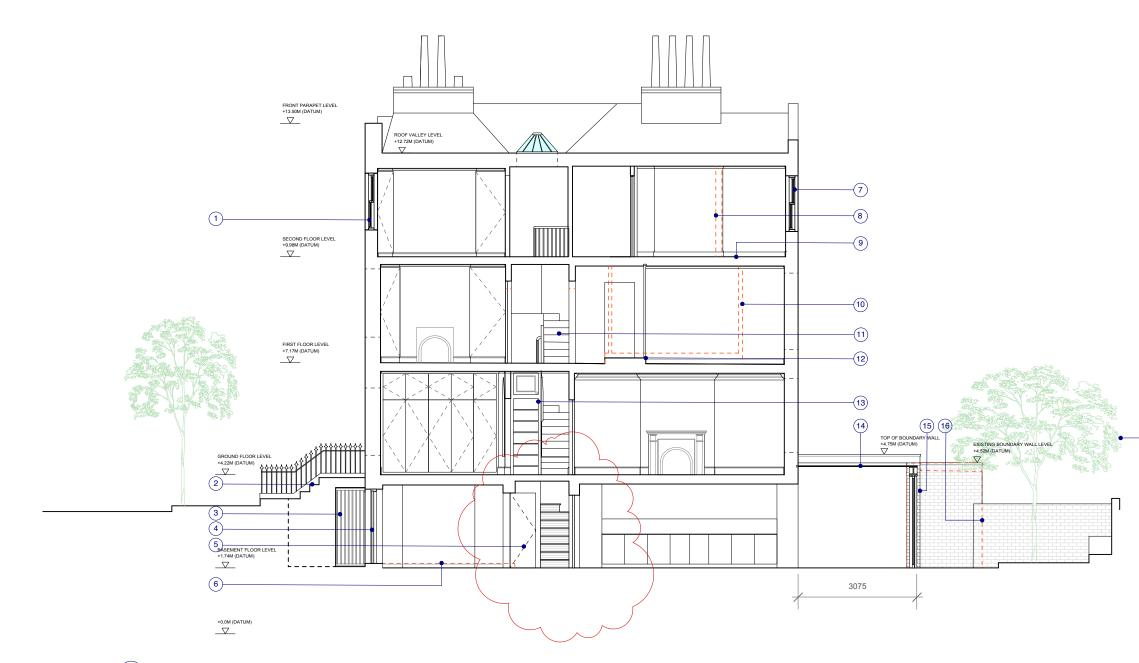
0m

4m

6m

8m

	Notes:		
	All construction to comply wit current Buildings regulations Standards. All dimensions are to be chec contractor prior to constructio be notified to the author of the	and British cked on site n. Any que e drawing.	e by the eries are to
	For all structural works inform Structural Engineers drawing Key:		' to
	- – – Line of existing to be re	moved or	altered
	1 Retain and repair existing panelling	g windows	and
	2 Addition of a fanlight atop enhance Georgian chara match neighbouring prop	cter of hou	
	3 Replace window with tim window to match georgia of neighbouring propertie	n bar wind	
	(4) New six panelled wooder painted finish	n door with	
	Replace old metal framed with timber frame sash w georgian features of the h neighbouring properties. metal rods frame for secu	vindow to r house and Window to	natch
	6 Reinstate external door -t wood door	timber fran	ned solid
	(7) Existing staircase from gr floor to be retained and m		to second
	8 New timber staircase from Basement floor allowing To comply to building reg drawing 1502-P-300 & 15 details of staircase	for more h ulations.	eadroom. See
	9 New plasterboard panelle new WC	ed internal	wall to
	10 New Glass roof to extend	l full width	of garden
	(11) Enlarged opening to repla openings	ace 4 narro	ow door
	(12) Replace existing door wit opening	h 350mm :	x 950mm
	(13) Removal of wall and name	ow doors	
(10)	(14) New masonary wall built	alongside	party wall
(11)			
(12) (13)	Rev P3 - 15.08.16 Ground floor landing retained a basement staircase revised	and ground	to
14)	Rev P2 - 07.07.16 Revised Staircase throughout a extended	and rear w	all return
	Rev P1 - 18.12.15 Issued for P	lanning	
	TRELLIK DESIGN STUDIO		
	LONDON W10		
	E: HELLO@TRELLIKDESIGNSTUD		
	Client: EDOUARD & ANNE-SOPHIE	Date Cre SEPTEM	ated: BER 2015
	Project: 66 LEIGHTON ROAD		
	Drawing Title: PROPOSED SECTIONS		
	Scale: 1:100	Revision 15.08.16	Date:
	Drawing No: 1502-P-130	Checked by: NG	Revision: P3
	DO NOT SCALE FROM DRAWIN		STORE
 10m	CHECKED ON SITE. REPORT DISCREPANCIES TO THE ARCHI	OMISSIONS	S AND

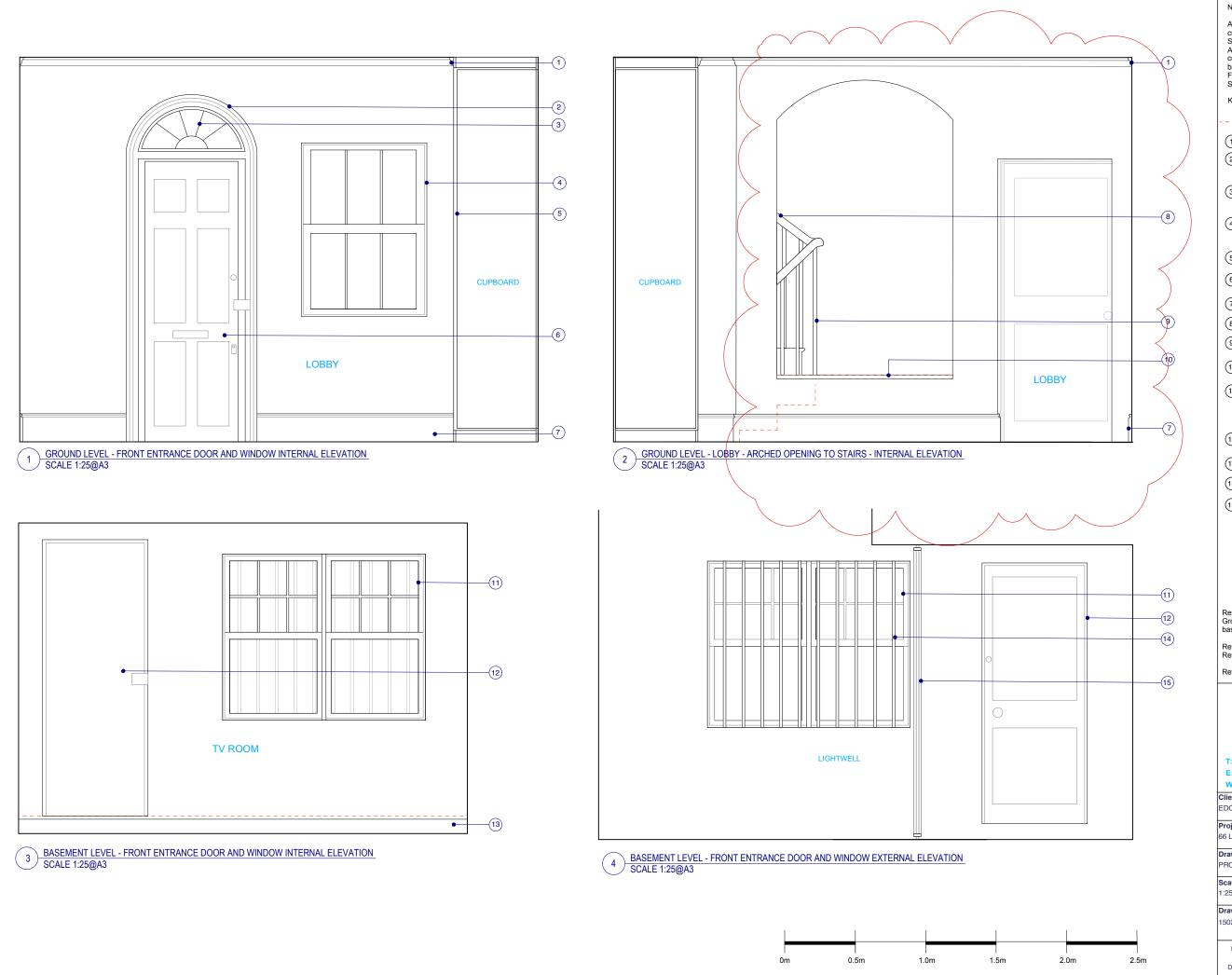


1 SECTION E-E SCALE 1:100@A3

Notes:		
All construction to comply wit current Buildings regulations Standards.		
All dimensions are to be chec contractor prior to construction be notified to the author of the For all structural works inform Structural Engineers drawing	on. Any que e drawing. nation refe	eries are to
Key:		
Line of existing to be re	emoved or	altered
1 Retain and repair existing	g windows	
(2) Repair external steps to I replace asphalt covering mosaic tile finish. Railing wall with cast iron railing neighbouring properties	with black to replace	and white
3 Metal security gate		
 Reinstate external openin framed solid wood panel New WC under stairs 		ber
0	oring to m	atch
basement level	U	
(7) Replace window with new window to match georgia neighbouring properties		
(8) Removal of internal partit bedroom 4 next to rear fa		cate
9 New timber floor to be level	vel	
(10) Removal of existing bath floor	nroom parti	ition and
(11) Existing staircase from G Second floor to be retain		
(12) Raised step to allow drain relocated bathroom	nage acce	ss to
(13) Existing Paneling with sh	elves to be	e retained
(14) New Glass roof to extend	l full width	of garden
(15) New brick wall painted w existing shed volume. Wa existing shed wall		
(16) Remove existing shed vo	lume	
T1 Tree within falling distant development	ce of propo	sed
Rev P3 - 15.08.16 Ground floo ground to basement staircase r Rev P2 - 07.07.16 Revised inte and Second Floor and staircase	evised ernal partiti e througho	ons on Fir
Rev P1 - 18.12.15 Issued for P		~
TRELLIK DESIGN STUDIO	BORNE GAR	DENS
LONDON W10 T: +44 (0)7776 085694 E: HELLO@TRELLIKDESIGNSTUE		
W: WWW.TRELLIKDESIGNSTUDIC		
Client: EDOUARD & ANNE-SOPHIE	Date Cre SEPTEM	ated: BER 2015
Project: 66 LEIGHTON ROAD	1	
Drawing Title:		
PROPOSED SECTION E-E Scale:	Revision	Date:
1:100	15.08.16	
Drawing No: 1502-P-131	Checked by: NG	Revision: P3
DO NOT SCALE FROM DRAWIN		
CHECKED ON SITE. REPORT DISCREPANCIES TO THE ARCH		
		-

— T1

8m 10m



Notes:

All construction to comply with all relevant and current Buildings regulations and British Standards. All dimensions are to be checked on site by the contractor prior to construction. Any queries are to be notified to the author of the drawing. For all structural works information refer to Structural Engineers drawings.

Key:

- - Line of existing to be removed or altered
- 1 New cornice detail
- (2) Modify existing door architrave detail to accommodate new fanlight. Architrave to match existing.
- 3 Addition of a fanlight atop main entrance to enhance Georgian character of house and match neighbouring property
- (4) Replace window with timber frame sash window to match georgian bar details of neighbouring properties
- 5 New cupboard to replace existing
- (6) New six panelled wooden door with painted finish
- 7 Retain Skirting detail
- (8) Existing timber balustrade to be retained
- (9) Existing spindles to be retained and made good
- (10) Existing York Stone landing to be retained and made good.
- (1) Replace old window in lightwell with timber frame sash window to match georgian features of the house and neighbouring properties. Window to have metal security rods in front
- (12) Reinstate front opening in Lightwell. External door and frame to be in timber.
- (13) New skirting detail
- (14) New metal security rods painted white
- (15) Metal Security gate

Rev P3 - 15.08.16 Ground floor landing retained and ground to basement staircase revised

Rev P2 - 07.07.16 Revised openings around York Stone landing

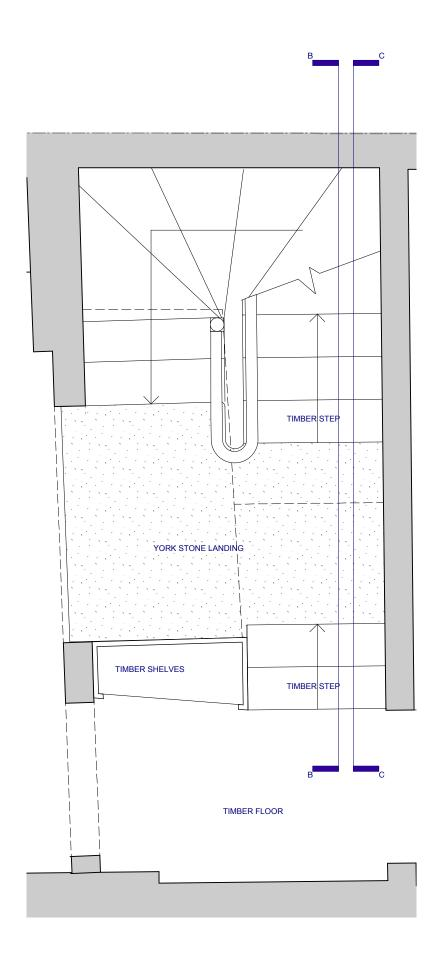
Rev P1 - 18.12.15 Issued for Planning

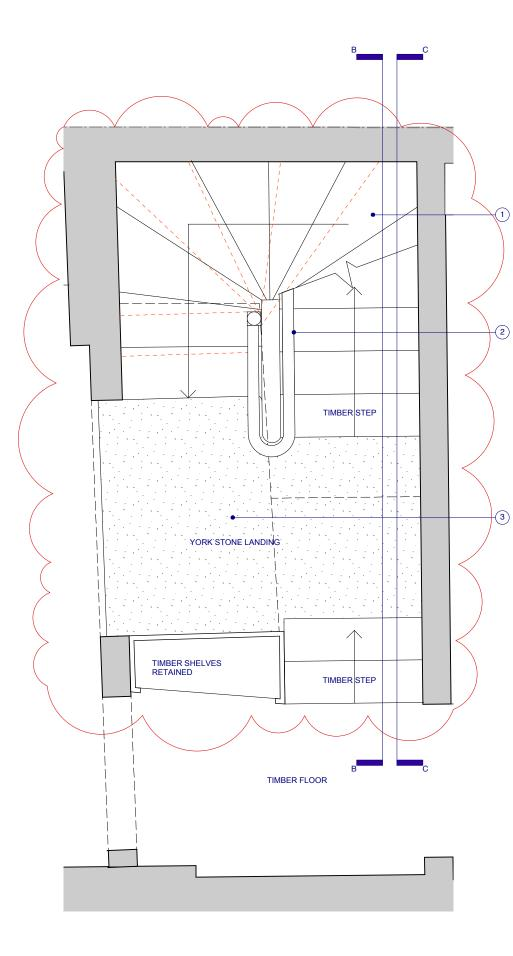
TRELLIK DESIGN STUDIO UNIT 1A HAZELWOOD, GOLBORNE GARDENS LONDON W10 SDT				
T: +44 (0)7776 085694	0.001			
E: HELLO@TRELLIKDESIGNSTUD W: WWW.TRELLIKDESIGNSTUDIO				
Client: EDOUARD & ANNE-SOPHIE	Date Creation	ated: BER 2015		
Project: 56 LEIGHTON ROAD				
Drawing Title: PROPOSED DOOR & WINDOW ARCHITRAVE ELEV				
Scale: ::25	Revision 15.08.16	Date:		
Drawing No: 1502-P-200	Checked by: NG	Revision: P3		
DO NOT SCALE FROM DRAWING, ALL DIMS TO BE CHECKED ON SITE. REPORT OMISSIONS AND DISCREPANCIES TO THE ARCHITECT IMMEDIATELY				





Notes:				
All construction to comply with all relevant and current Buildings regulations and British				
All dimensions are to be chec contractor prior to constructio be notified to the author of the For all structural works inform Structural Engineers drawing:	ked on site n. Any que drawing. ation refer	e by the eries are to		
Key:				
Line of existing to be re	moved or	altered		
1 Retain existing balustrade	e and mak	e good		
2 Retain existing arch				
3 Existing timber paneling w to be retained.	vith shelve	es behind		
(4) Existing timber staircase to Second floor to be reta good.				
5 Three spindles to be repla existing and comply with from ground floor to base	new stairc	ase		
6 York Stone landing to be	retained.			
(7) New timber staircase from Ground floor to Basement floor (to allow for extra headroom with 14 risers as opposed to existing 17. To comply with building regulations.				
8 Line of existing staircase	to be remo	oved .		
9 New plasterboard wall to	WC			
10 New timber balustrade				
Rev P3 - 15.08.16 Ground floor ground to basement staircase r	evised			
Rev P2 - 07.07.16 Revised Sta	ircase and	l openings		
Rev P1 - 18.12.15 Issued for P	lanning			
TRELLIK DESIGN STUDIO UNIT 1A HAZELWOOD, GOLE LONDON W10		DENS		
T: +44 (0)7776 085694 E: HELLO@TRELLIKDESIGNSTUD				
W: WWW.TRELLIKDESIGNSTUDIO Client: EDOUARD & ANNE-SOPHIE	Date Cre	ated: BER 2015		
Project:				
66 LEIGHTON ROAD Drawing Title: PROPOSED STAIRCASE				
Scale: VARIES	Revision 15.08.16	Date:		
Drawing No:	Checked by:	1		
1502-P-300	NG	P3		
DO NOT SCALE FROM DRAWIN CHECKED ON SITE. REPORT DISCREPANCIES TO THE ARCHI	OMISSION	S AND		









Notes:		
All construction to comply with all relevant and current Buildings regulations and British		
Standards. All dimensions are to be checked on site by the contractor prior to construction. Any queries are to be notified to the author of the drawing. For all structural works information refer to Structural Engineers drawings.		
Кеу:		
Line of existing to be re	moved or a	altered
1) New timber staircase from	n Ground f	loor to
Basement floor (to allow for extra headroom with 14 risers as opposed to existing 17. To comply with building regulations.		
(2) Existing timber balustrade to be retained and made good.		
3 York Stone landing to be	retained.	
Rev P3 - 15.08.16		
Ground floor landing retained a basement staircase revised	and ground	to
Rev P2 - 07.07.16 Issued for P	lanning	
TRELLIK		1
DESIGN STUDIO		
UNIT 1A HAZELWOOD, GOLI	BORNE GARI	DENS
LONDON W10		
T: +44 (0)7776 085694		
E: HELLO@TRELLIKDESIGNSTUE W: WWW.TRELLIKDESIGNSTUDIO		
	Date Cre	
EDOUARD & ANNE-SOPHIE	SEPIEM	BER 2015
Project: 66 LEIGHTON ROAD		
Drawing Title: GROUND FLOOR STAIRCASE		
Scale: 1:20 @ A3	Revision 15.08.16	Date:
	Checked by:	Revision:
Drawing No: 1502-P-301	NG	P3
DO NOT SCALE FROM DRAWIN		S TO BE
CHECKED ON SITE. REPORT DISCREPANCIES TO THE ARCH	OMISSIONS	AND

1

(2)