# data sheet **E40c** ACOUSTIC ENCLOSURE PANEL MODEL **EP50/UF**

IMPORTANT : THIS IS NOT A STAND ALONE DOCUMENT AND UNLESS REFERRED TO IN A DATED AND

# **SPECIFICATION**

THE ACOUSTIC ENCLOSURE PANEL COMPRISES A COMBINATION OF SOUND ABSORBENT MATERIALS AND HIGH MASS BARRIERS CONTAINED WITHIN A METAL CASING HAVING AN PLAIN OUTER AND PERFORATED INNER FACE, OFFERING EXCELLENT SOUND REDUCTION AND ABSORPTION PROPERTIES.

PANELS ARE CONSTRUCTED FROM GALVANISED STEEL (SUFFIX G), ZINTEC (SUFFIX Z), PLASTIC COATED STEEL (SUFFIX L) OR ALUMINIUM (SUFFIX A).

THE OUTER CASING IS FORMED FROM PLAIN SHEET METAL AND INSIDE FACE FROM PERFORATED METAL.

PANELS CONTAIN A FIBROUS SOUND ABSORBENT INFILL THAT IS NON-SHEDDING, NON-COMBUSTIBLE, NON-HYGROSCOPIC AND CHEMICALLY INERT. THE INFILL IS FACED WITH GLASS CLOTH TO PREVENT FIBRE MIGRATION.


INFILL DENSITY- 45kg/m3.

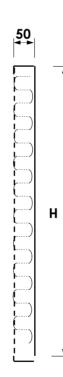
INFILL THICKNESS -50mm.

THE CASING CAN BE SUPPLIED WITH A PERIMETER FLANGE FOR FIXING ADJACENT SECTIONS TOGETHER, FIXING THE PANELS INTO THE BUILDERSWORK OPENING OR FIXING INTO THE FRAMEWORK OF AN ACOUSTIC ENCLOSURE (OPTION  $\mathbf{F}$ ).

POLYESTER POWDER FINISH AVAILABLE (SUFFIX P)

### DIMENSIONS





# FEATURES

ARCHITECTURAL/INDUSTRIAL APPLICATION

ALL METAL CONSTRUCTION

HIGH SECURITY

HIGH ACOUSTIC RATING

HIGH SOUND ABSORPTION

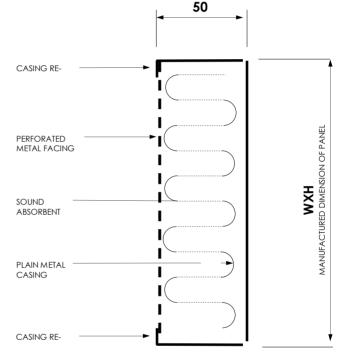
INTERNAL/EXTERNAL USE

OPTIONAL POLYESTER FINISH



ALLAWAY ACOUSTICS

### CONSTRUCTION



# ACOUSTIC PERFORMANCE

#### SOUND REDUCTION INDEX B.S.2750/3-1980

63	125	250	500	1000	2000	4000	8000	HZ
17	19	26	33	38	42	45	44	dB

#### SOUND ABSORPTION B.S.3638 - 1987

63	125	250	500	1000	2000	4000	8000	HZ
.10	.25	.65	1.00	1.00	1.00	.95	.90	-

# NOTES

THIS DATA SHEET IS TO BE READ IN CONJUNCTION WITH THE EQUIP-MENT SCHEDULE

PANELS WILL BE SUPPLIED WITHOUT SUPPORT STEELWORK, BRACKETS, FIXINGS OR MASTIC UNLESS OTHER-WISE STATED.

PANELS MORE THAN 1800 WIDE OR 2500 HIGH MAY BE MANUFAC-TURED IN SECTIONS FOR ON SITE ASSEMBLY.

### SUFFIX

- A ALUMINIUM SUBSTRATE
- G GALVANISED STEEL SUBSTRATE
- Z ZINTEC SUBSTRATE
- L PLASTIC COATED STEEL
- P STOVED POLYESTER POWDER COAT
- F PERIPHERAL FIXING FRAME

**SP** - SPECIAL CONSTRUCTION, REFER TO EQUIPMENT SCHEDULE FOR DETAILS.

### WEIGHT

ACTUAL PANEL WEIGHTS ARE GIVEN ON THE EQUIPMENT SCHEDULE. APPROXIMATE WEIGHT:

38kg/M<sup>2</sup> GALVANISED 41kg/M<sup>2</sup> ALUMINIUM

### BUILDERSWOR

THE **W** AND **H** DIMENSIONS GIVEN ON THE CERTIFIED EQUIPMENT SCHEDULE ARE AS MANUFACTURED.

ADEQUATE CLEARANCE MUST BE ALLOWED WHEN CONSTRUCTING THE BUILDERSWORK OPENING,

# STANDARD

THERE ARE NO STANDARD SIZES.

PANELS ARE MANUFACTURED TO ORDER.