

Images of proposed play equipment, as supplied by Kompan and Timberplay or similar

## Proposed rounded play boulders



Proposed wooden sheep play sculptures



Proposed wooden carousel



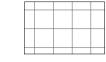
## Hard Landscape Legend



Proposed site boundary



Proposed Breedon gravel to be laid to supplier specification as supplied by Breedon-special-aggregates.co.uk



Proposed Keyblok paving 200x100x60mm, colour Charcoal, laid flexible butt jointed, as supplied by Marshalls, or similar



Re-used granite kerbs 300mm wide



Proposed topsoil within timber planters for communal use



Proposed timber planters made from railway sleepers for residential use



Proposed 1.1m high Sentry metal railings, coated black as supplied by Jacksons or similar



Proposed 1.1m high Sentry metal gate, coated black as supplied by Jacksons or similar



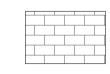
Proposed visitor Sheffield cycle stands, galvanised as supplied by Broxap or similar



Proposed Conservation Granite Aggregate Setts, colour charcoal, 100x100mm, as supplied by Marshalls, or similar



Proposed grassmatta as supplied by Matta products or similar. To be installed in line with critical fall heights and ENBS1176 and ENBS1177



Existing flag paving to be retained. New reinforced grey concrete block flag paving 450x600x63mm to be laid alongside existing paving as required to complete footpath. To be laid butt jointed with concrete base at 150mm staggered bond as supplied by Marshalls



Proposed locations for play equipment as specified



Proposed bench locations, to be FSC 'Inline Seat' in hardwood and steelwith black powder coated finish to metal framework as supplied by Woodscape or similar



Existing bitmac surfacing

supplied from Marshalls or similar



Ground levels

Proposed surface edging to be level laid with a single row of granite conservation aggregate setts in charcoal, to be 100 x 100mm as



Proposed locations for exterior lighting, to be Kirium Mini as supplied by DW Windsor or similar. To be coordinated with an M & E



Proposed locations for exterior lighting, to be Aventis eyelid as supplied by DW Windsor or similar. To be coordinated with an M & E



consultant



Proposed 75mm depth of bark mulch for strips of orchard planting with timber board edging

## Soft Landscape Legend



Existing trees to be removed



Existing trees to be retained and protected during construction



Proposed tree locations




Proposed planting areas



Proposed hedge locations



Proposed grassland areas



Rev Date Details



ACD at these offices:
Rodbourne Rail Business Centre, Grange Lane,
Malmesbury, SN16 0ES
Tel: 01666 825646

Malmesbury, SN16 0ES
Tel: 01666 825646

Courtyard House, Mill Lane, Godalming, GU7 1EY

Tel: 01483 425714

Suite 6, Crescent House, Yonge Close, Eastleigh, SO50 9SX Tel: 02382 026 300 email: mail@acdenv.co.uk www.acdenvironmental.co.uk

## Lovell Partnerships Limited

scheme: Regent's Park Estates
Varndell Street
client: Lovell Partnerships Limited
drawing: Hard Landscape Proposals
date: September 2015
scale: 1:100@A1
drawing no: LOV20034-12B Sheet 2of2
drawn: AB checked: JS

Copyright of ACD Environmental Ltd. All rights described in Chapter IV of the Copyright, Designs and Patents Act 1988 have been generally asserted: 2011. Copyright of this plan remains with ACD until all fees have been paid in full.