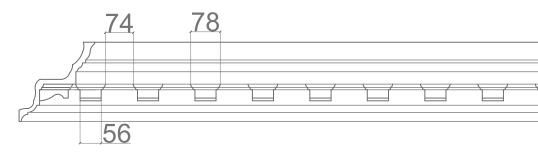


210

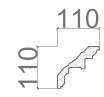
PROPOSED CORNICE PROFILE - COV6 FIRST FLOOR FLOOR ROOM 18: FIRST FLOOR LANDING

200



0.0.0.0.0.0

O8 EXISTING CORNICE IMAGE SECOND FLOOR EXISTING MASTER CHAMBERS

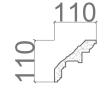


(08) PROPOSED CORNICE PROFILE - COV4 SECOND FLOOR ROOM 27: MASTER CHAMBERS (08) PROPOSED CORNICE ELEVATION - COV4 SECOND FLOOR ROOM 27: EXISTING MASTER CHAMBERS

OT PROPOSED CORNICE ELEVATION - COV6 GROUND FLOOR ROOM 13: FIRST FLOOR LANDING



09 EXISTING CORNICE IMAGE SECOND FLOOR EXISTING ENSUITE





09 PROPOSED CORNICE ELEVATION - COV4 SECOND FLOOR FLOOR ROOM 28 & 29: DRESSING ROOM & ENSUITE

aimensions. 3. All dimensions must be checked o 4. Any errors or omissions must be r		
Project Manager. 5. All rights described in Chapter IV of		
 1988 have been generally asserted. This drawing is not to be produced 		
express permission of Gartner Lewin	Ltd.	
 Materials & workmanship shall be kind and in accordance with all curre of Practice Statutory Authority & Mar Recommendations/specifications. 	nt British Standards	respective ; & Codes
Rev By Ch'd Date		
Notes		
-		
Rev By Ch'd Date		
Notes		
Rev By Ch'd Date		
Notes		
Rev By Ch'd Date		
 Notes		
Rev By Ch'd Date		
- - - - Notes		
Rev By Ch'd Date		
Notes		
Rev By Ch'd Date		
Rev By Ch'd Date		
- - -		
Notes Issued for	FORMATI	
Date 1ST, DECEMBI		011
Office	, 2013	
GARTNE 10 - 12 PERRI LONDON, N	NS COURT IW3 1QS	WIN.
Shelagh@gartn 0207 435		
Client		
PRIVATE	E CLIENT	
Job title		
25 CHESTE LONDON,	R TERRAC NW1 4ND	Έ
Drawing title		
COV	/ING	
-EXISTING &		ED
Scale 1:20	Date drawn 12.01.20	16
Designed by Drawn by	Checked by	Approved by
SGL ST	SGL	SGL
Drawing number P1029-GL-917		Revision
11029-01-917		

 1. All scaled dimensions are to be confirmed with the Architect / Project Manager.
 2. All notated dimensions are to be taken in preference to the scaled

