

Glass balustrade as L30/553

PPC press metal cill as H31/111

PPC press metal cill as H31/111

- metal to to thick gauge to withstand damage

Balcony waterproofing and insulation as J31/131

Insulation locally reduced to form drainage valley

Brick support channel to structural engineers spec with feature brickwork support for soldier course

Feature brick soldier course with soffit soldier and

Shadow gap between soffit board and feature brickwork

brick hanging support as F10/111

+ bird and vermin mesh as N16/130

Timber decking on treated batten and pedestal system

Insulated cavity closer

Cavity tray as F30/371 Weep holes as F30/130

as Q55/111

FFL to align to

\_\_\_\_\_\_

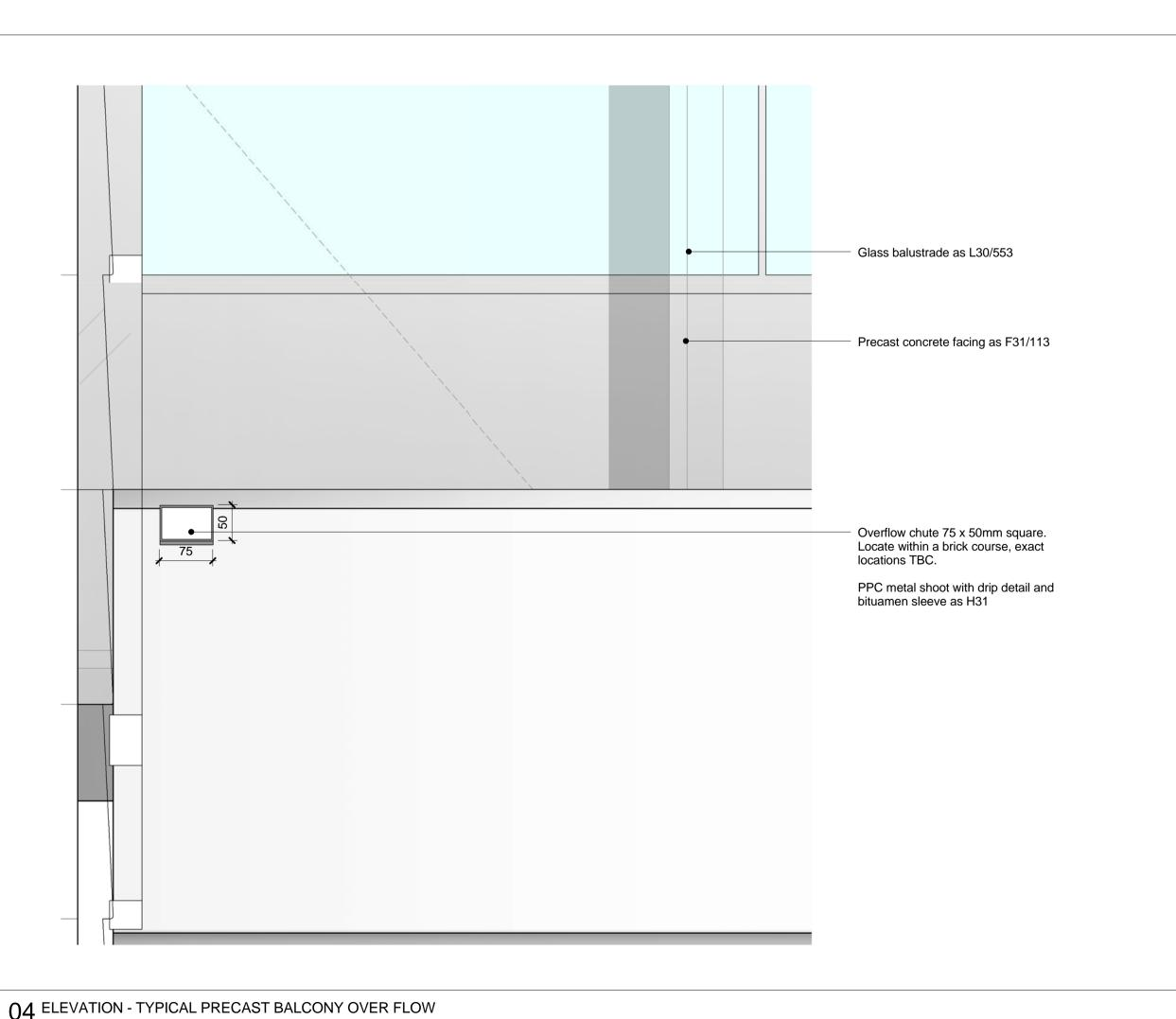
01 SECTION - TYPICAL BRICK BALCONY OVER FLOW DETAIL

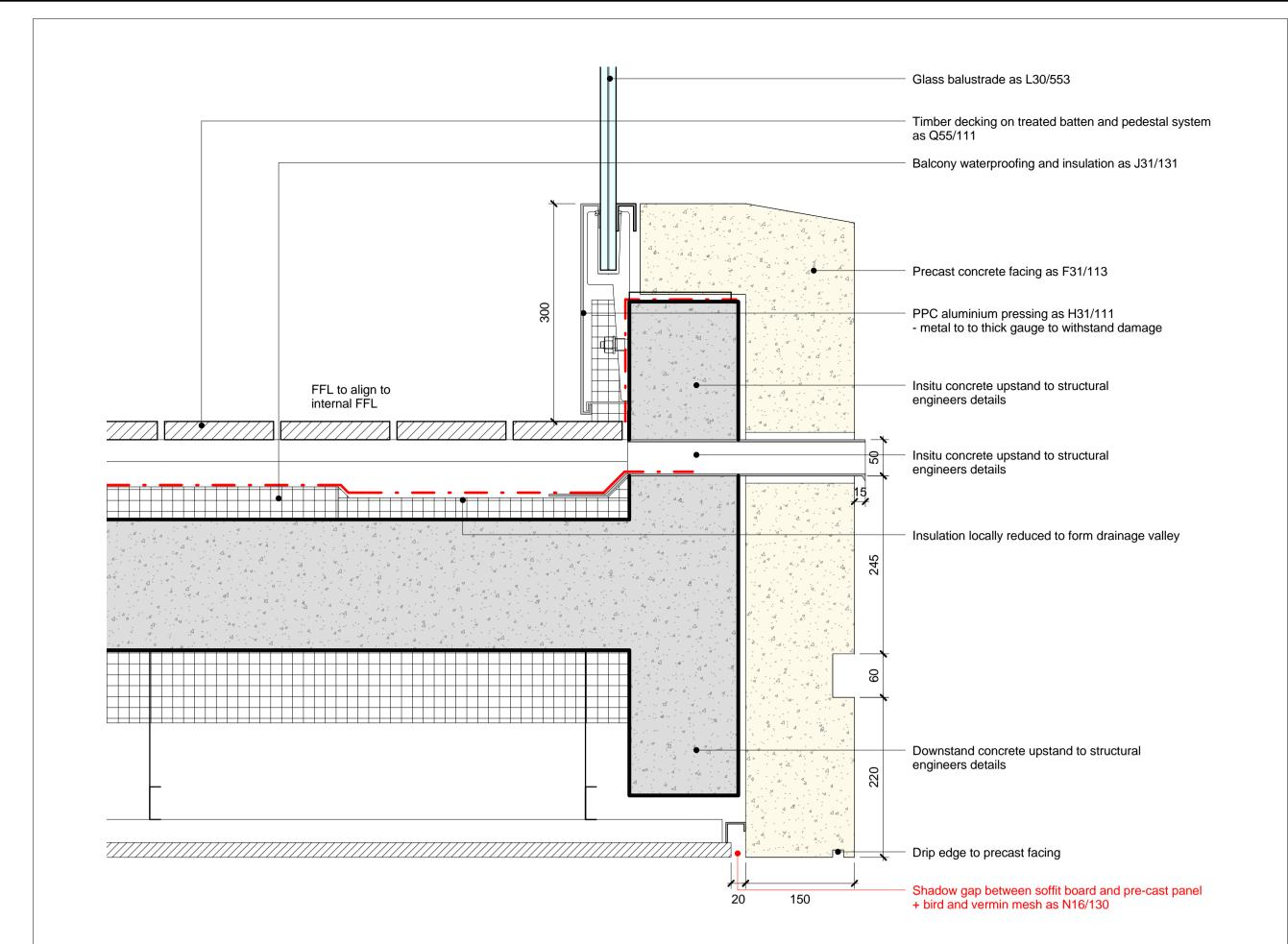
internal FFL

cill angle to align and colour match with window balustrade cill

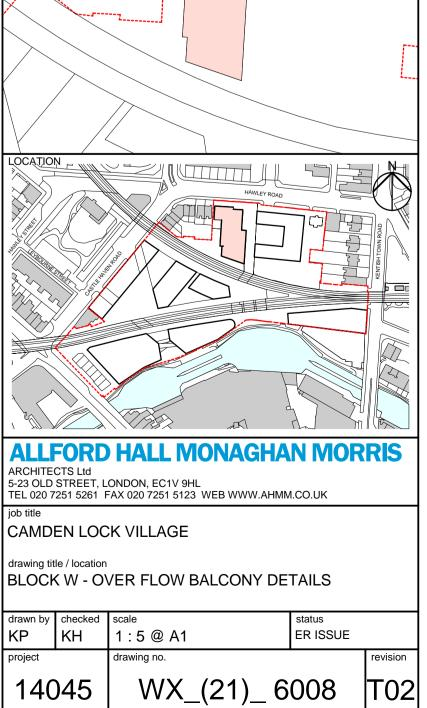
Insitu concrete slab and upstand to structural engineers details

PPC metal over flow with drip detail and bituamen sleeve as H31





03 SECTION - PRECAST BALCONY OVER FLOW DETAIL



be his responsibility. Report all drawing errors, omissions and discrepancies to the architect. 3. This document may be issued in an uncontrolled CAD format to enable others to use it as background information to make alterations and/or additions. In that instance the file will be accompanied by a PDF version. It is for those making such alterations and additions to ensure that they make use of current background 4. AHMM Ltd accepts no liability for any such alterations or additions to the background information or arising out of changes to background information which occur prior to alterations of additions being made.

1. Do not scale from this drawing. . All dimensions to be checked on site by the contractor and such dimensions to

REV DATE DESCRIPTION CONSULTANTS CLIENT: Stanley Sidings CONTRACTOR: STRUCTURAL ENGINEER: Walsh Group MECHANICAL ENGINEER: Hoare Lea COST CONSULTANT: Gardiner & Theobald PROJECT MANAGER: Gardiner & Theobald ACOUSTIC CONSULTANT: Arup TRANSPORT CONSULTANT: Arup PLANNING CONSULTANT: Gerald Eve LANDSCAPE ARCHITECT: Fabrik CDM CO-ORDINATOR: MSA Safety

18/12/15 ISSUED FOR ER's T01 02/09/15 STAGE E ISSUE

CAMDEN LOCK VILLAGE

drawing title / location BLOCK W - OVER FLOW BALCONY DETAILS