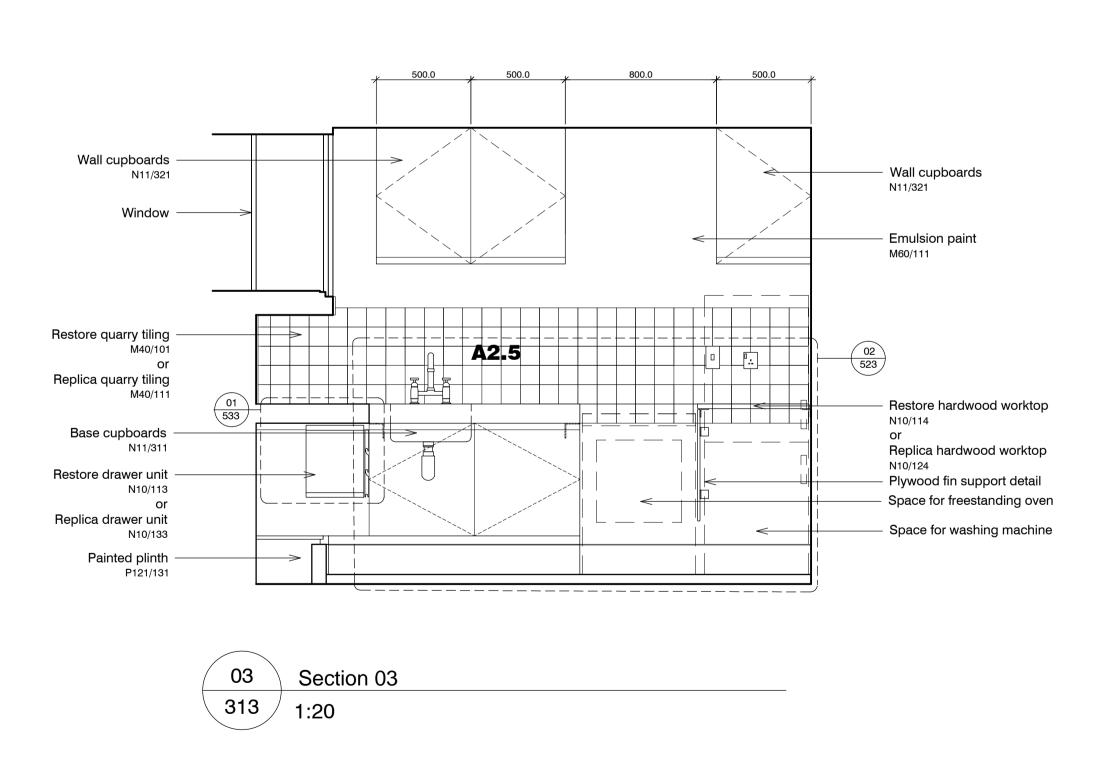
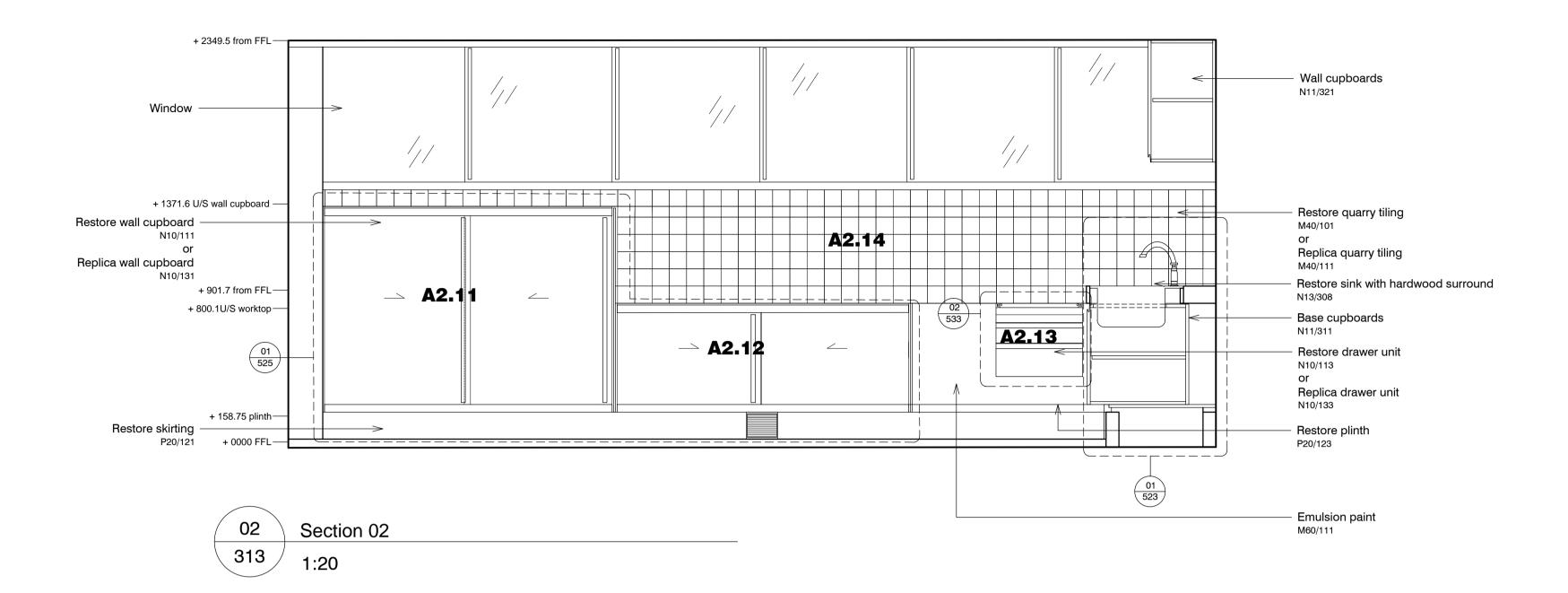
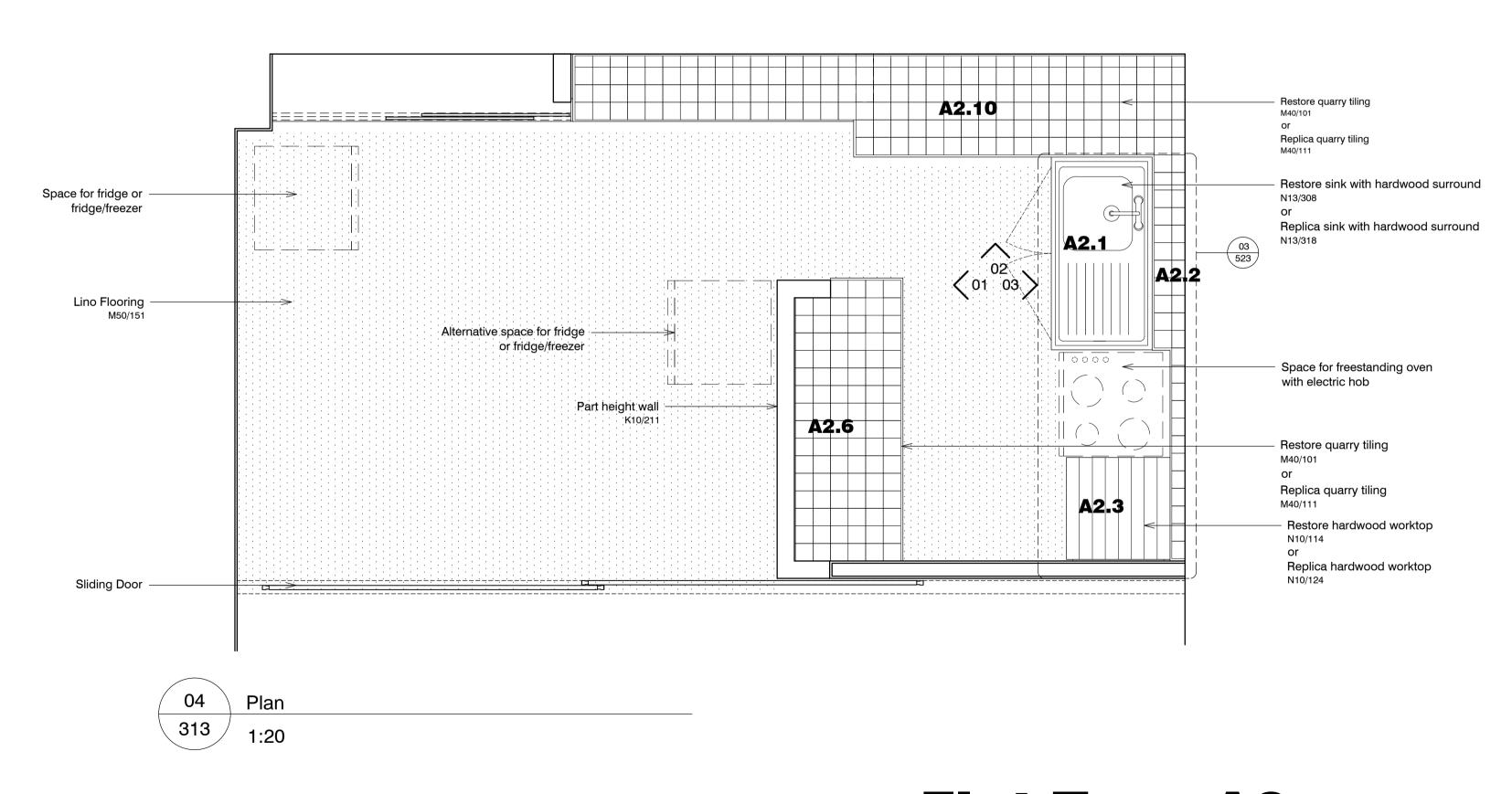


Section 01







standard notes

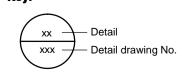
1. Do not scale this drawing. 2. All dimensions must be checked on site and any discrepancies verified with the architect. 3. Unless shown otherwise, all dimensions are to structural surfaces.

THIS IS NOT A CONSTRUCTION DRAWING, IT IS UNSUITABLE FOR THE PURPOSE OF CONSTRUCTION AND MUST ON NO ACCOUNT BE USED AS SUCH.

drawing notes

indicatively.

- 1. Note that these drawings show typical dimensions whereas dwellings will vary - in particular, to suit the curvature of the railway line adjacent.
- 2. Services routes cannot be confirmed until full, invasive surveys are undertaken. Services are therefore shown
- Read in conjunction with assessment flowchart for each applicable dwelling.



P1 27.11.2015 Issued for HPA application P2 15.12.2015 HPA Submission

Flat Type A2 ALEXANDRA RD. ESTATE

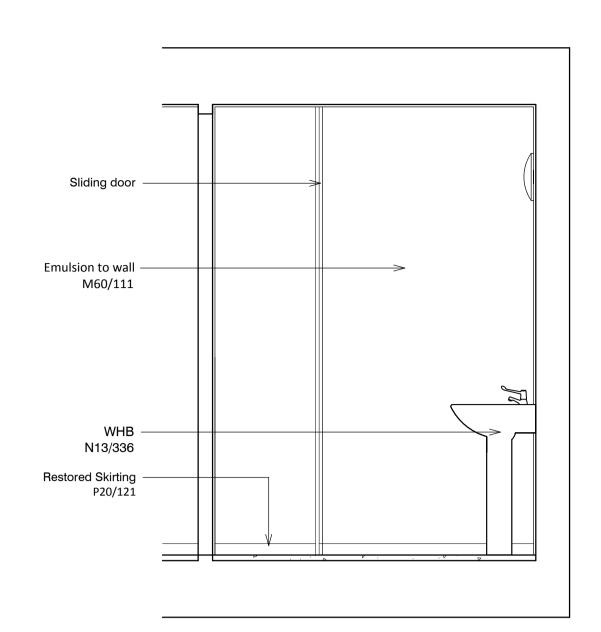
client LB CAMDEN scale

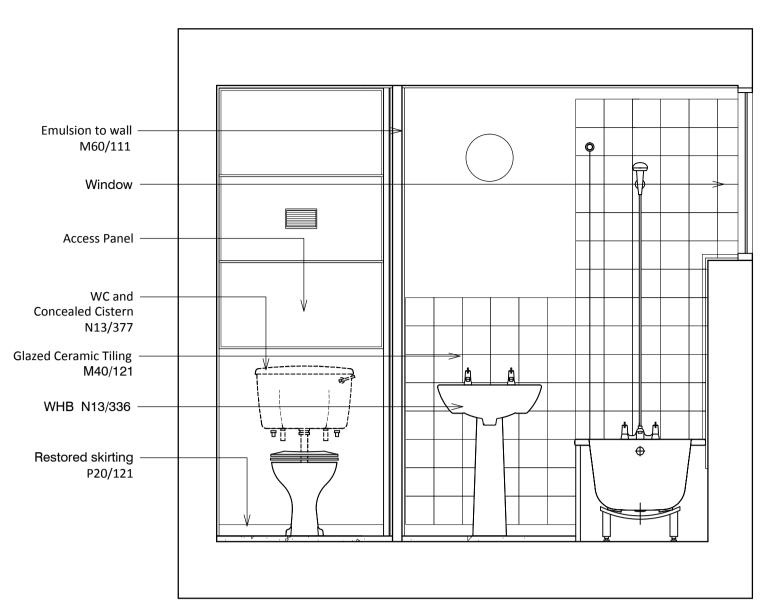
1 Kingsland Passage E8 2BB

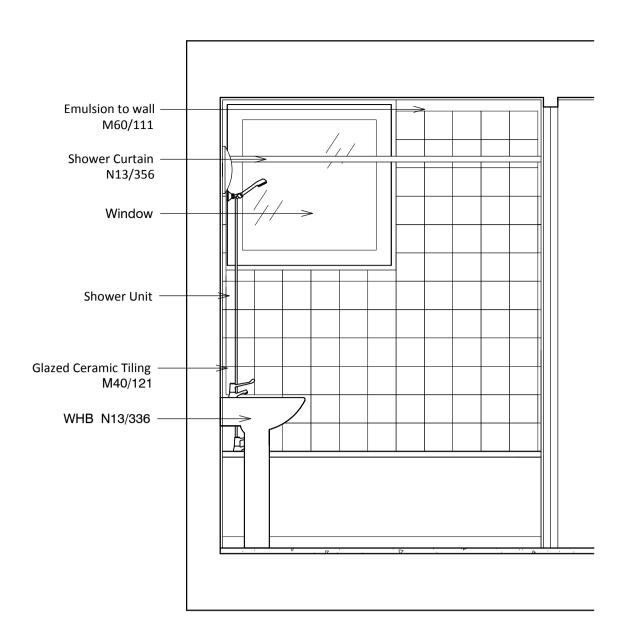
'High significance' kitchen: A2 drawn checked drawing number 2504_RL_313

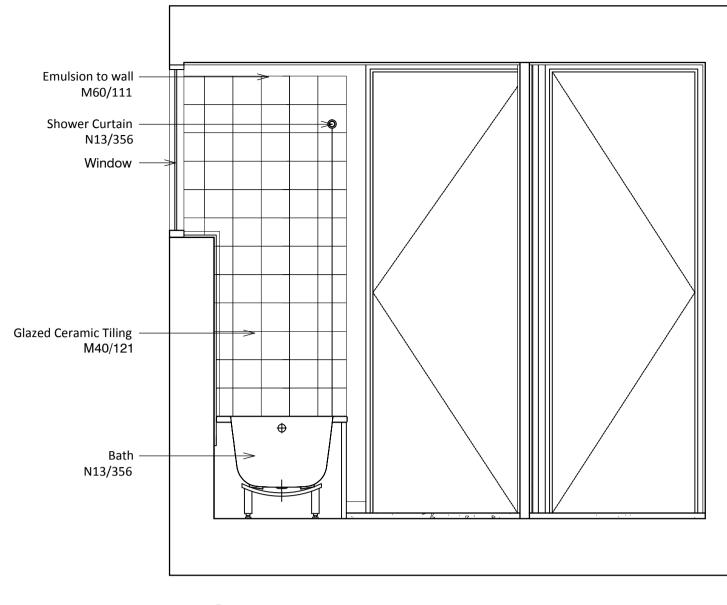
t: 020 7275 7676 f: 020 7275 9348 w: levittbernstein.co.uk e: post@levittbernstein.co.uk

J:\2504 Alexandra Road Estate Management Guidelines\CAD\AutoCAD\1 Architecture\delta lewigttay Bernstein







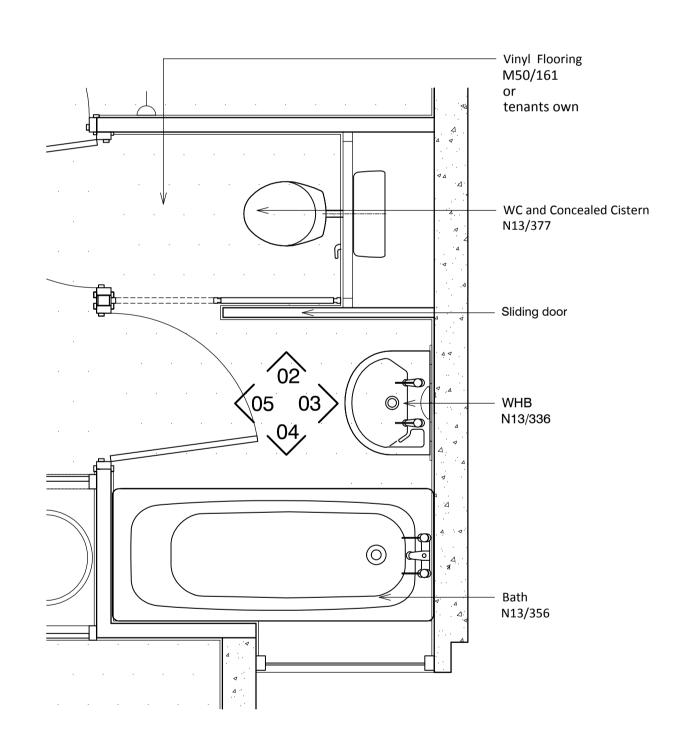


Section 02

Section 03 213 1:20

Section 04

Section 05 213 / 1:20



Bathroom Plan 213 / 1:20



standard notes

1. Do not scale this drawing. 2. All dimensions must be checked on site and any discrepancies verified with the architect. 3. Unless shown otherwise, all dimensions are to structural surfaces.

THIS IS NOT A CONSTRUCTION DRAWING, IT IS UNSUITABLE FOR THE PURPOSE OF CONSTRUCTION AND MUST ON NO ACCOUNT BE USED AS SUCH.

1. Note that these drawings show typical dimensions whereas dwellings will vary - in particular, to suit the curvature of the railway 2. Services routes cannot be confirmed until full, invasive surveys are undertaken. Services are therefore shown indicatively.

P1 27.11.2015 Draft issue for HPA application P2 15.12.2015 HPA Submission

Dwelling Type A2 ALEXANDRA RD. ESTATE

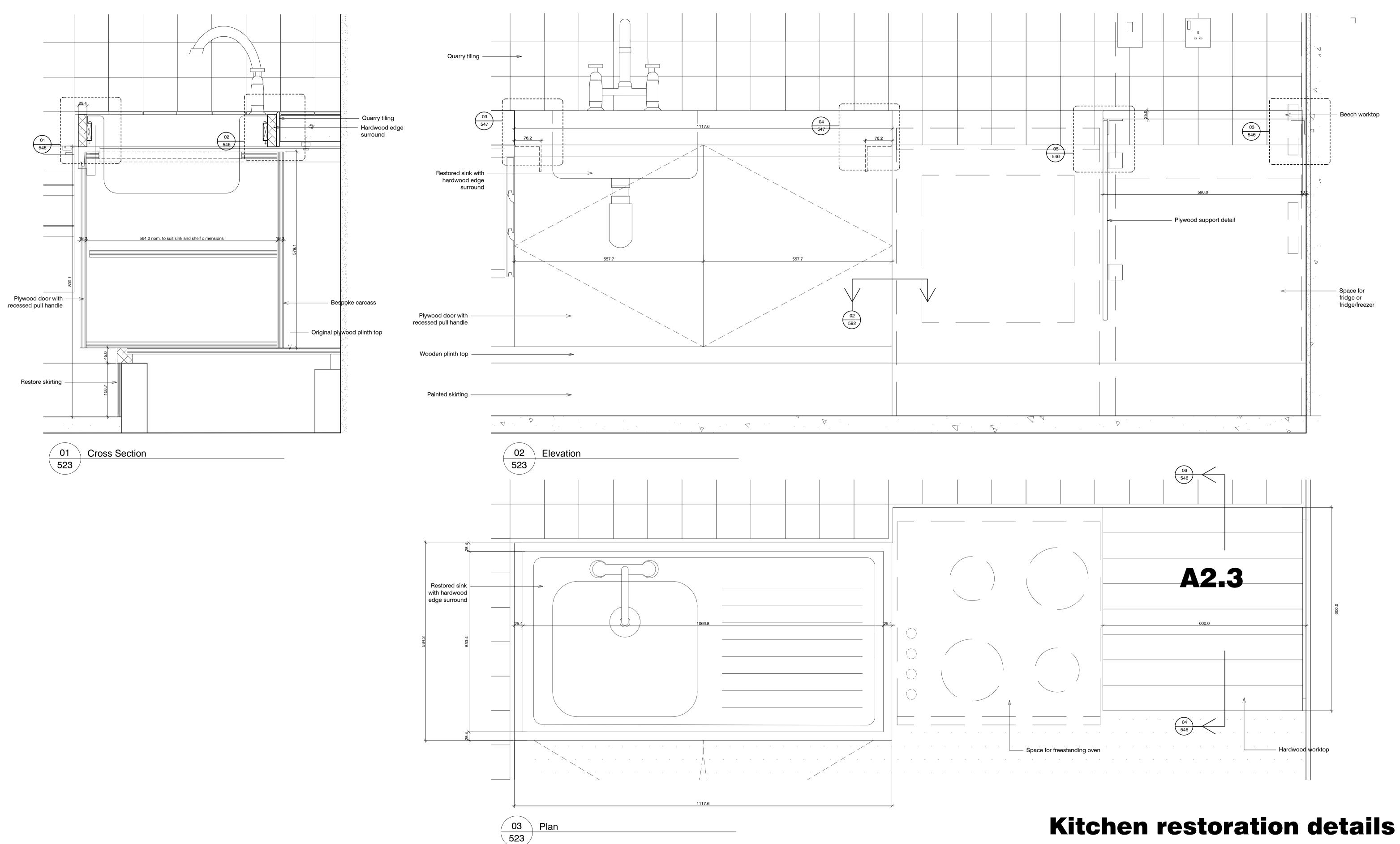
LB CAMDEN

1 Kingsland Passage E8 2BB

drawn checked drawing number 2504_RL_213

Proposed Bathroom: Flat type A2 t: 020 7275 7676 w: levittbernstein.co.uk e: post@levittbernstein.co.uk

J:\2504 Alexandra Road Estate Management Guidelines\CAD\AutoCAD\1 Architecture\6 Drawings Layouts



Do not scale this drawing.
 All dimensions must be checked on site and any discrepancies verified with the architect.
 Unless shown otherwise, all dimensions are to structural surfaces.

THIS IS NOT A CONSTRUCTION DRAWING, IT IS UNSUITABLE FOR THE PURPOSE OF CONSTRUCTION AND MUST ON NO ACCOUNT BE USED AS SUCH.

drawing notes

Note that these drawings show typical dimensions whereas dwelling will vary in particular, to suit the curvature of the railway line adjacent.

 Services routes cannot be confirmed until full, invasive surveys are undertaken. Services are therefore shown indicatively.

revisions

P1 27.11.2015 Draft issue for HPA application P2 15.12.2015 HPA Submission

ALEXANDRA RD. ESTATE

date client
Dec 2015 LB CAMDEN

scale drawing
1:5@A1 Base cupboard: A2, Sheet 1

drawn checked drawing number

Levitt Bernstein 1 Kingsland Passage London E8 2BB

1:5@A1

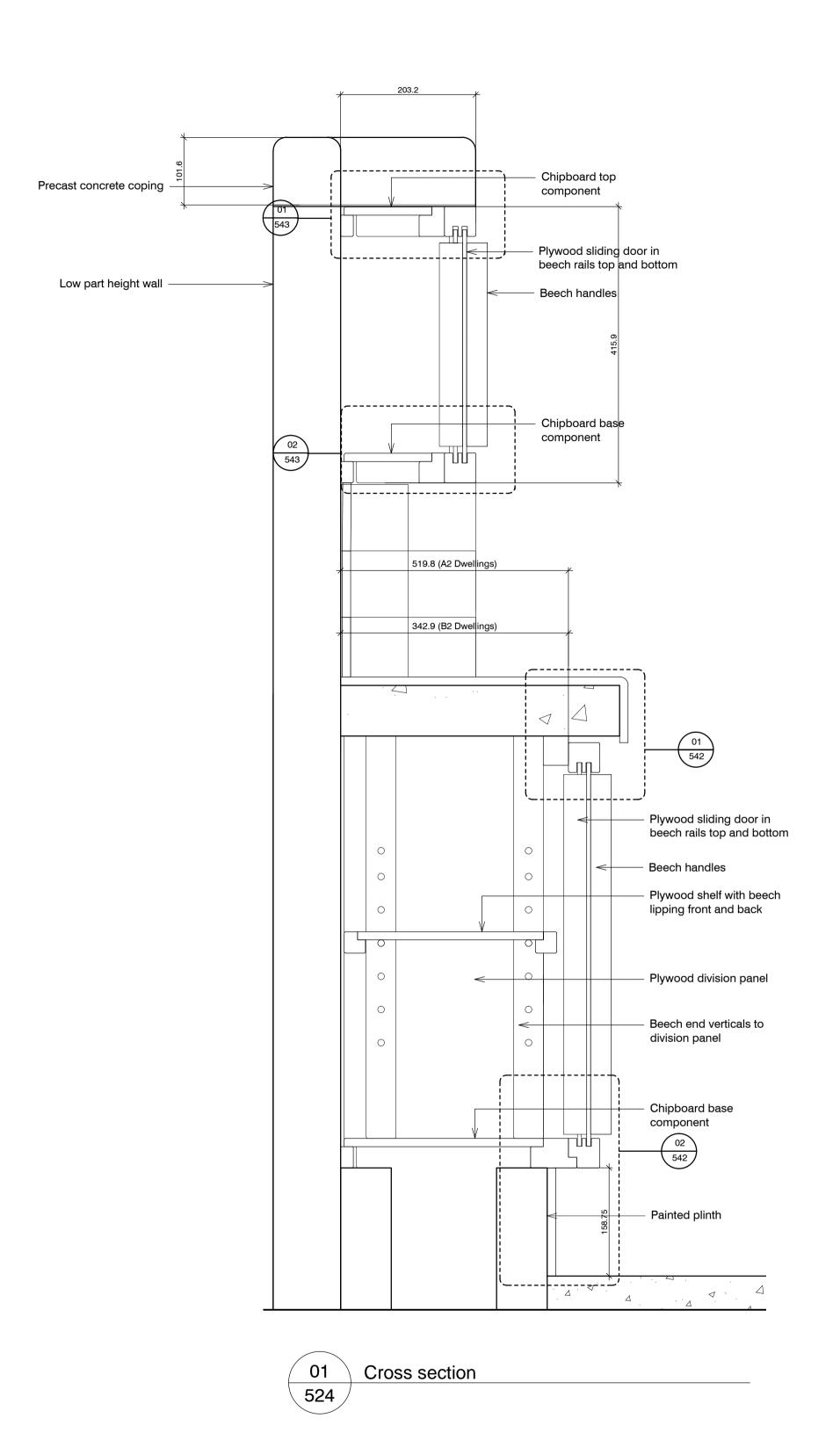
Base cuppoard: A2, Sneet 1

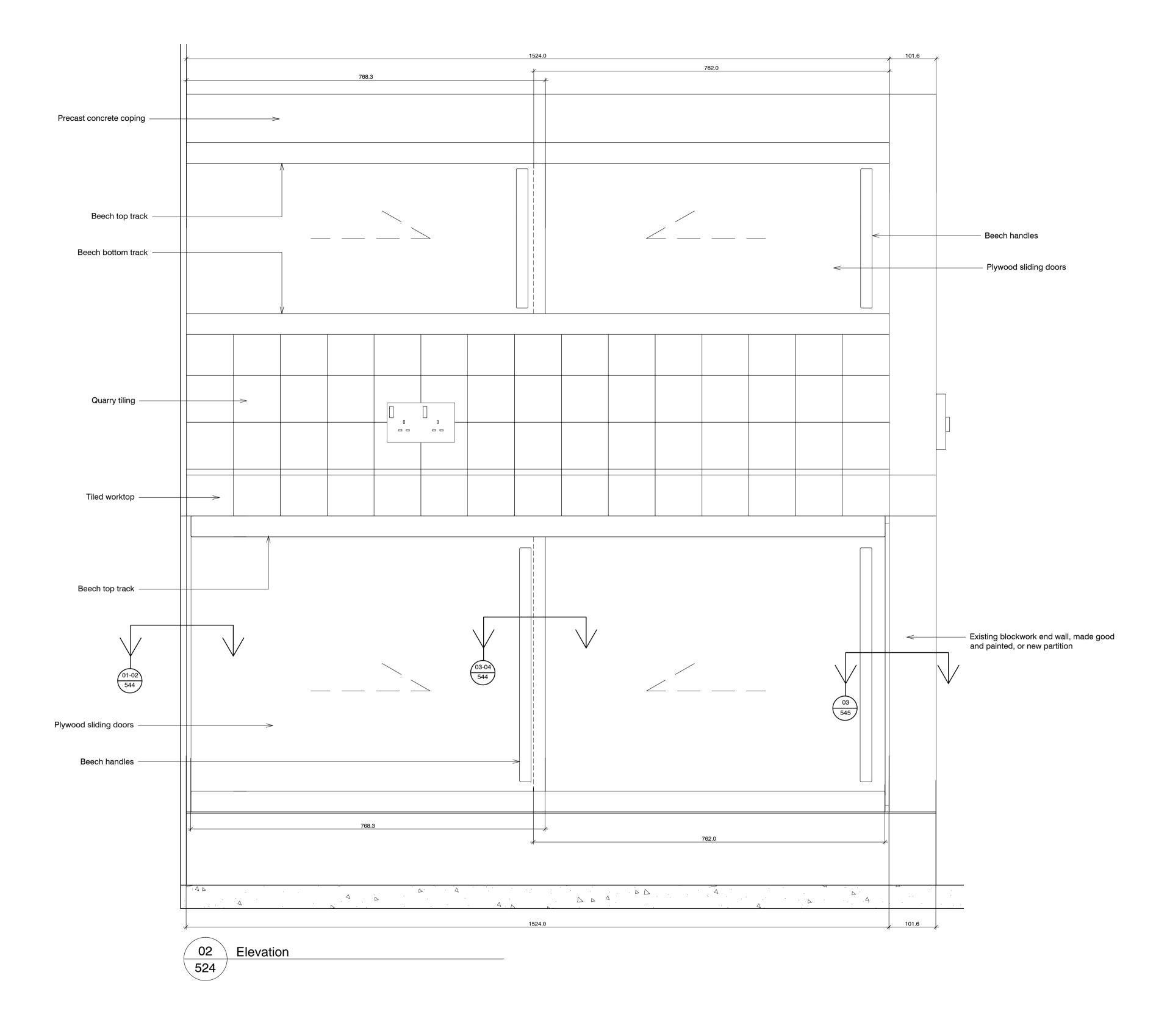
t: 020 7275 7676
f: 020 7275 9348

w: levittbernstein.co.uk
e: post@levittbernstein.co.uk

Levitt Bernstein

Levitt Bernstein





1. Do not scale this drawing. 2. All dimensions must be checked on site and any discrepancies verified with the architect. 3. Unless shown otherwise, all dimensions are to structural surfaces.

THIS IS NOT A CONSTRUCTION DRAWING, IT IS UNSUITABLE FOR THE PURPOSE OF CONSTRUCTION AND MUST ON NO ACCOUNT BE USED AS SUCH.

drawing notes

1. Note that these drawings show typical dimensions whereas dwelling will vary in particular, to suit the curvature of the

railway line adjacent. 2. Services routes cannot be confirmed until full, invasive surveys are undertaken. Services are therefore shown indicatively.

P1 27.11.2015 Draft issue for HPA application P2 15.12.2015 HPA Submission

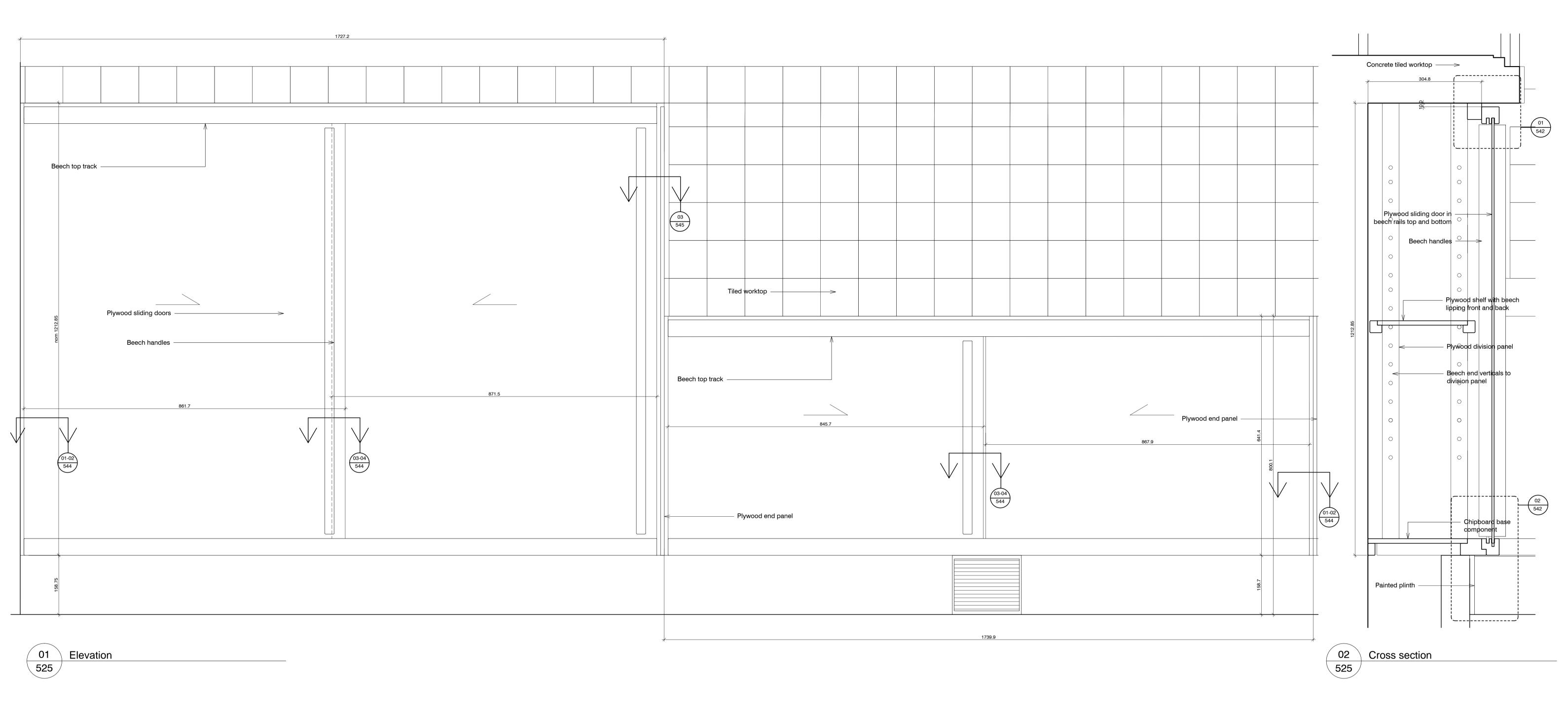
Kitchen restoration details ALEXANDRA RD. ESTATE

LB CAMDEN Dec 2015

Base cupboard: A2/B2, sheet 2 drawn checked drawing number

1 Kingsland Passage London E8 2BB t: 020 7275 7676 f: 020 7275 9348 w: levittbernstein.co.uk e: post@levittbernstein.co.uk

2504_A_524 J:\2504 Alexandra Road Estate Management Guidelines\CAD\AutoCAD\1 Architecture Levitt Bernstein



Kitchen restoration details ALEXANDRA RD. ESTATE

standard notes

1. Do not scale this drawing. 2. All dimensions must be checked on site and any discrepancies verified with the architect. 3. Unless shown otherwise, all dimensions are to structural surfaces.

THIS IS NOT A CONSTRUCTION DRAWING, IT IS UNSUITABLE FOR THE PURPOSE OF CONSTRUCTION AND MUST ON NO ACCOUNT BE USED AS SUCH.

drawing notes

1. Note that these drawings show typical dimensions whereas dwelling will vary in particular, to suit the curvature of the railway line adjacent.

2. Services routes cannot be confirmed until full, invasive surveys are undertaken. Services are therefore shown indicatively.

P1 27.11.2015 Draft issue for HPA application P2 15.12.2015 HPA Submission

Dec 2015

LB CAMDEN

scale 1:5@A1 Base cupboard: A2, Sheet 3

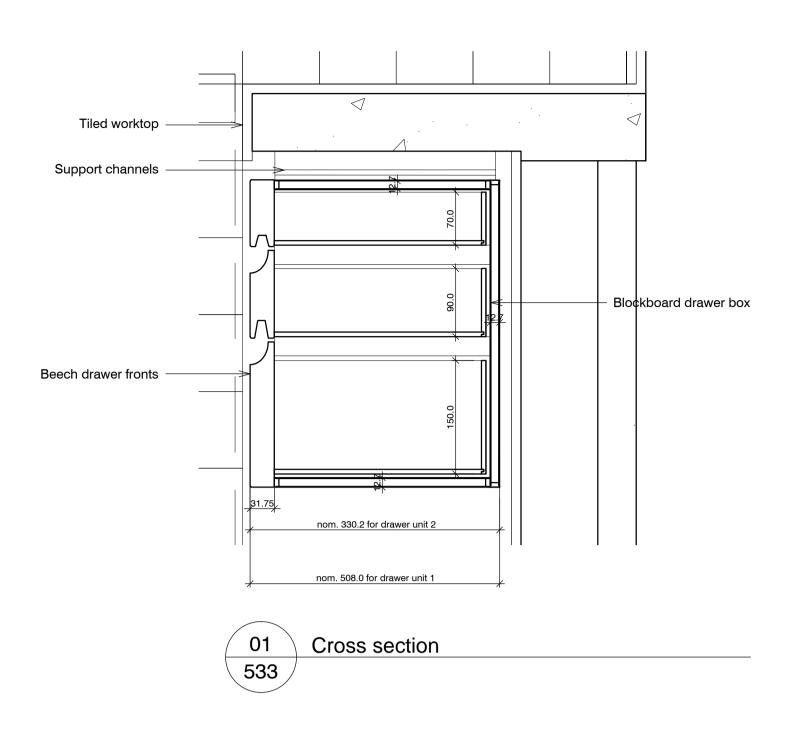
drawn checked drawing number 2504_A_525

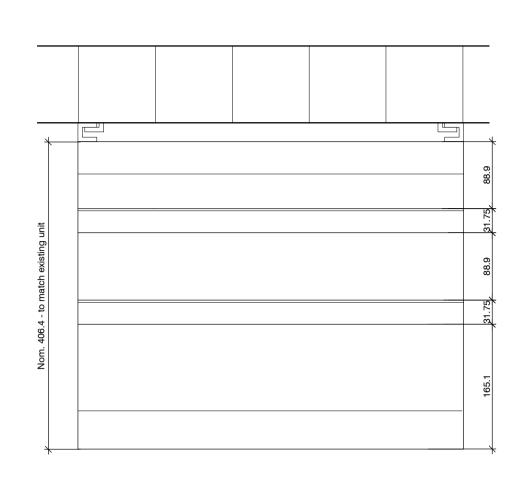
1 Kingsland Passage London E8 2BB t: 020 7275 7676

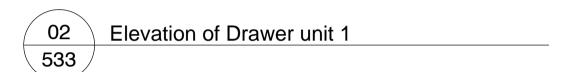
w: levittbernstein.co.uk

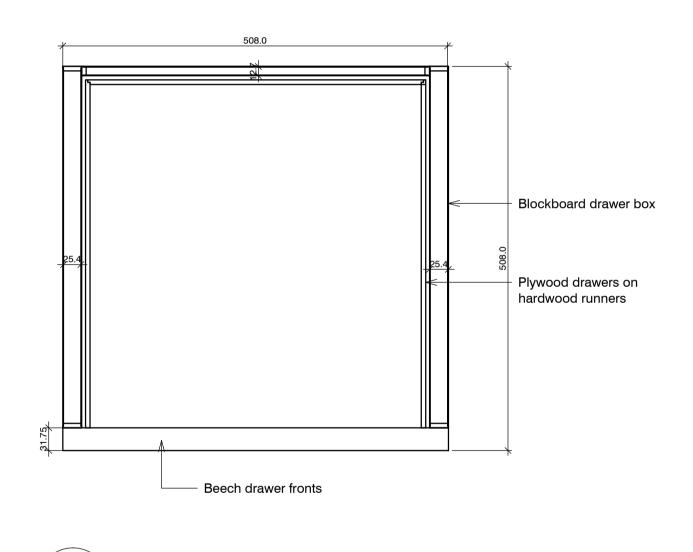
f: 020 7275 9348

e: post@levittbernstein.co.uk J:\2504 Alexandra Road Estate Management Guidelines\CAD\AutoCAD\1 Architecture Levitt Bernstein



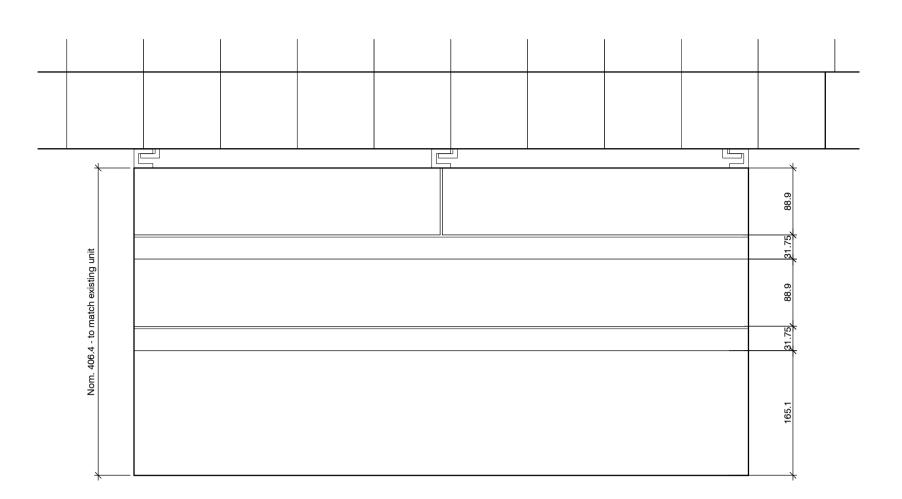




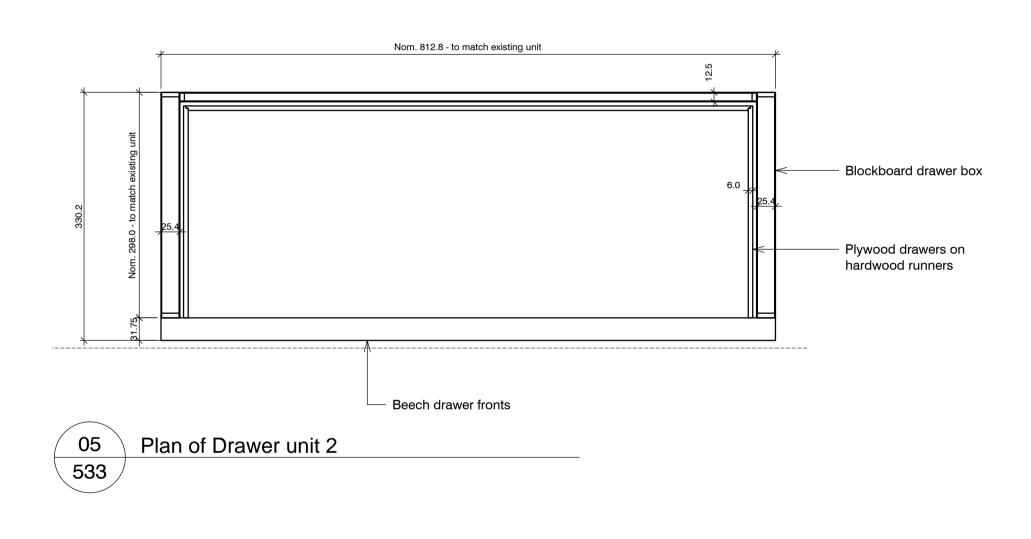


Plan of Drawer unit 1

533



04 Elevation of Drawer unit 2
533



Kitchen restoration details

standard notes

Do not scale this drawing.
 All dimensions must be checked on site and any discrepancies verified with the architect.
 Unless shown otherwise, all dimensions are to structural surfaces.

THIS IS NOT A CONSTRUCTION DRAWING, IT IS
UNSUITABLE FOR THE PURPOSE OF CONSTRUCTION
AND MUST ON NO ACCOUNT BE USED AS SUCH

drawing notes

 Note that these drawings show typical dimensions whereas dwelling will vary in particular, to suit the curvature of the railway line adjacent.

 Services routes cannot be confirmed until full, invasive surveys are undertaken. Services are therefore shown indicatively.

evisions

P1 27.11.2015 Draft issue for HPA application P2 15.12.2015 HPA Submission

ALEXANDRA RD. ESTATE date Client LB CAMDEN Levitt Bernstein 1 Kingsland Passage London

Dec 2015 LB CAMDEN

scale drawing

1:5@A1 Drawer units

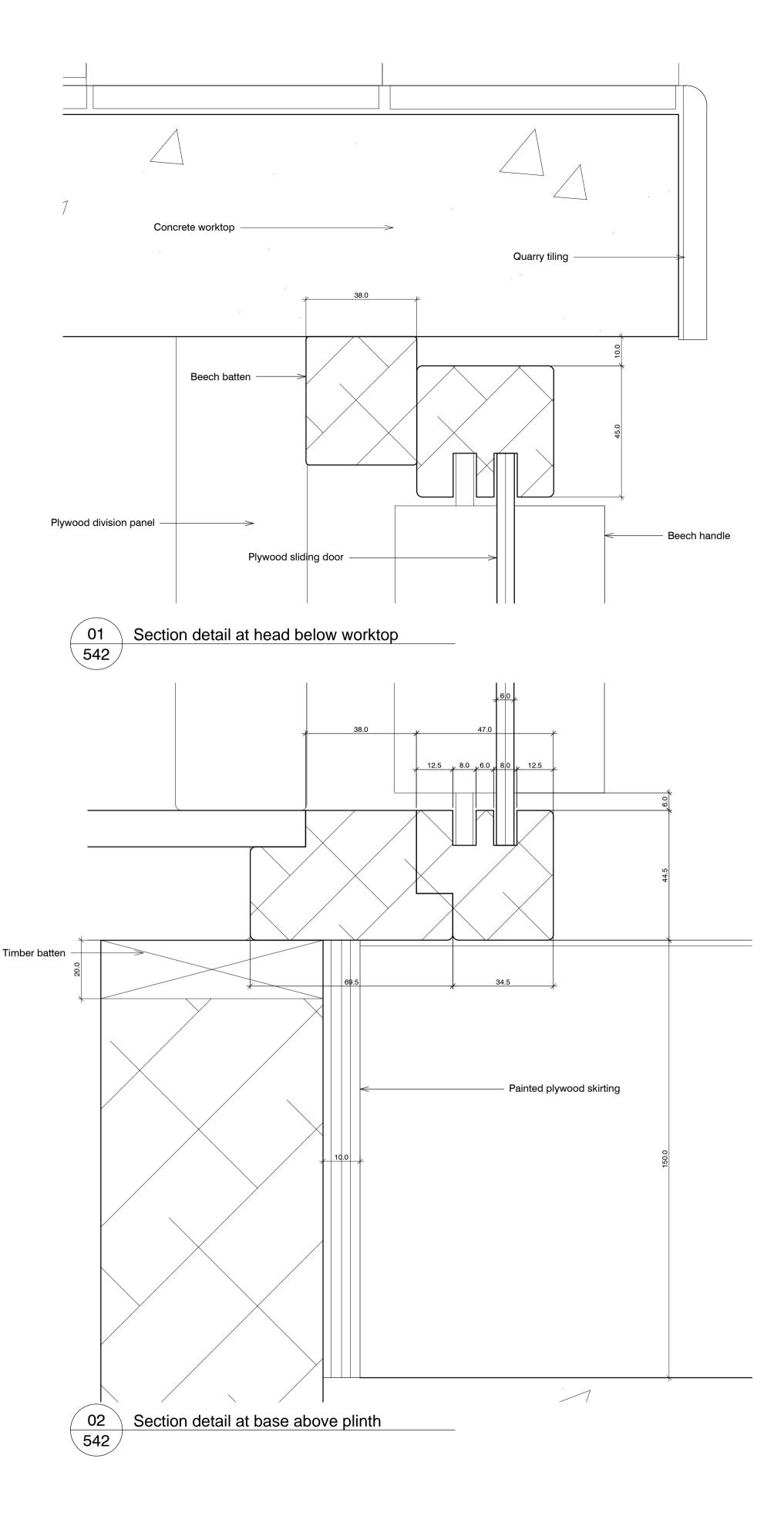
1 Kingsl London E8 2BB

1:5@A1 Drawer units

drawn checked drawing number rev
KS JM 2504_A_533 P2

LY2504 Alexandra Road Estate Management Guidelines/CAD/AutoCAD/1 Architecture

t: 020 7275 7676
f: 020 7275 7676
f: 020 7275 9348
w: levittbernstein.co.uk
e: post@levittbernstein.co.uk



1. Do not scale this drawing. 2. All dimensions must be checked on site and any discrepancies verified with the architect. 3. Unless shown otherwise, all dimensions are to structural surfaces.

THIS IS NOT A CONSTRUCTION DRAWING, IT IS UNSUITABLE FOR THE PURPOSE OF CONSTRUCTION AND MUST ON NO ACCOUNT BE USED AS SUCH.

drawing notes

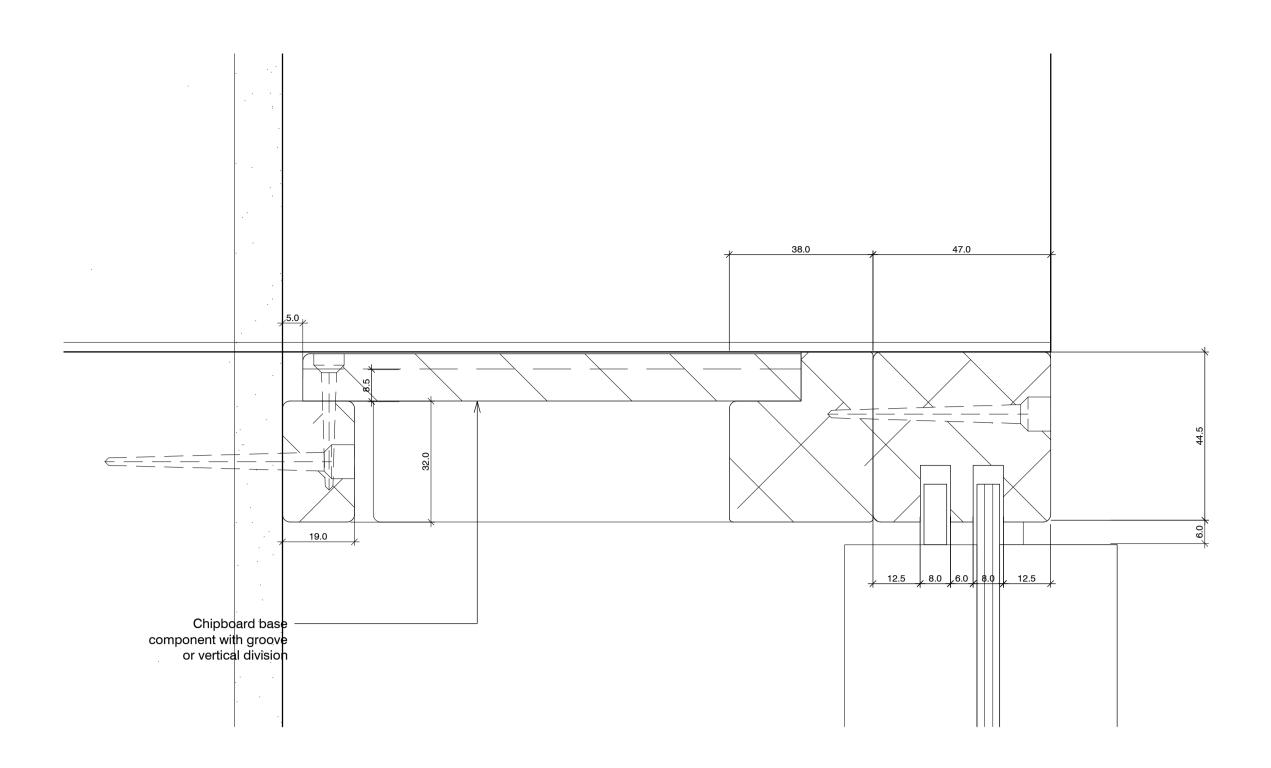
- 1. Note that these drawings show typical dimensions whereas dwelling will vary in particular, to suit the curvature of the railway line adjacent.
- 2. Services routes cannot be confirmed until full, invasive surveys are undertaken. Services are therefore shown indicatively.

revisions

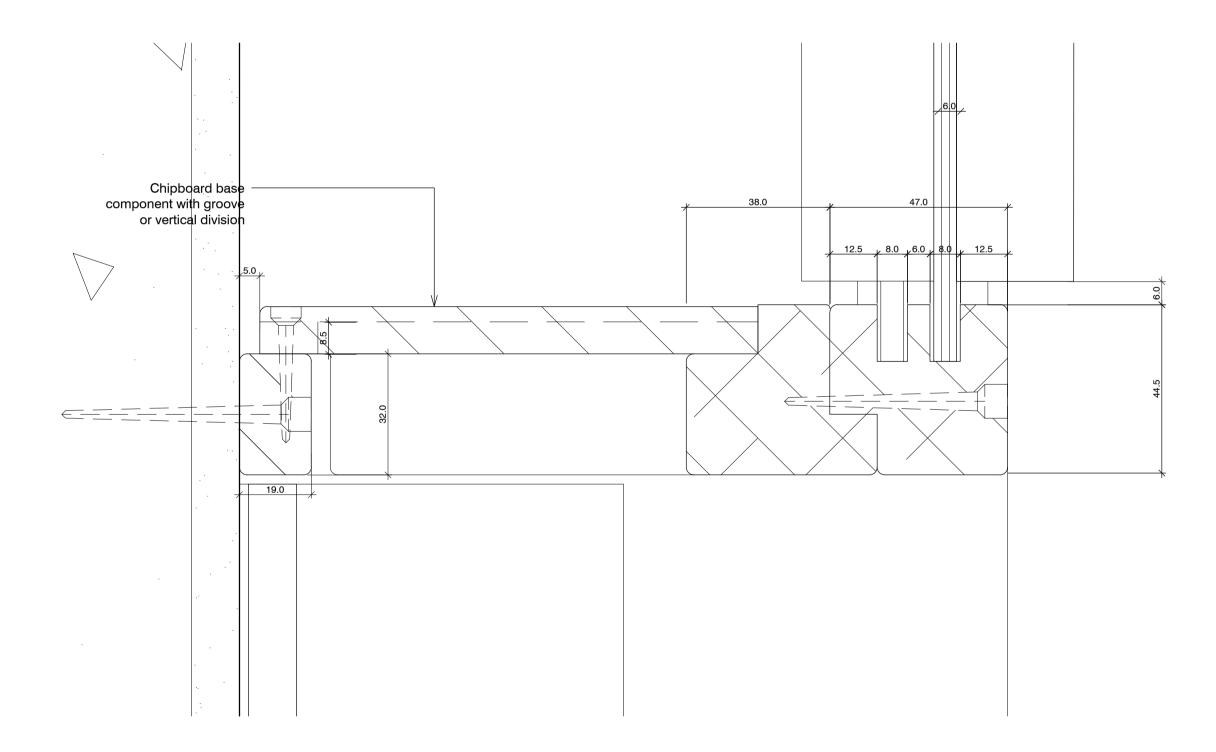
- C1 13.11.2015 Issued for construction P1 27.11.2015 Draft issue for HPA application
- P2 15.12.2015 HPA Submission

Kitchen restoration details ALEXANDRA RD. ESTATE

LB CAMDEN Dec 2015 1 Kingsland Passage London E8 2BB scale Restored cupboards: Sections 2 t: 020 7275 7676 1:1@A1 f: 020 7275 9348 drawn checked drawing number w: levittbernstein.co.uk 2504 A 542 e: post@levittbernstein.co.uk J:\2504 Alexandra Road Estate Management Guidelines\CAD\AutoCAD\1 Architecture Levitt Bernstein



Section detail at top of high level cupboard



Section detail at base of high level cupboard 543

standard notes

 Do not scale this drawing. 2. All dimensions must be checked on site and any discrepancies verified with the architect. 3. Unless shown otherwise, all dimensions are to structural surfaces.

THIS IS NOT A CONSTRUCTION DRAWING, IT IS UNSUITABLE FOR THE PURPOSE OF CONSTRUCTION AND MUST ON NO ACCOUNT BE USED AS SUCH.

drawing notes

shown indicatively.

 Note that these drawings show typical dimensions whereas dwelling will vary in particular, to suit the curvature of the railway line adjacent. 2. Services routes cannot be confirmed until full, invasive surveys are undertaken. Services are therefore

P1 27.11.2015 Draft issue for HPA application P2 15.12.2015 HPA Submission

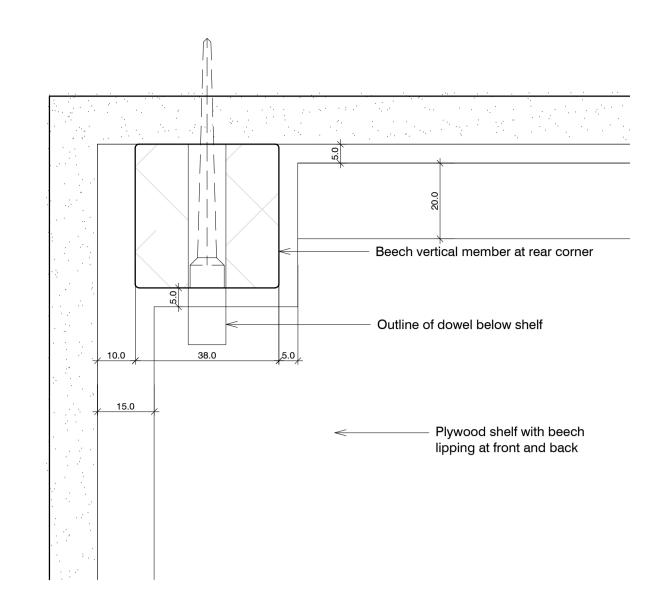
Kitchen restoration details ALEXANDRA RD. ESTATE

LB CAMDEN Dec 2015

Restored cupboards: Sections 3

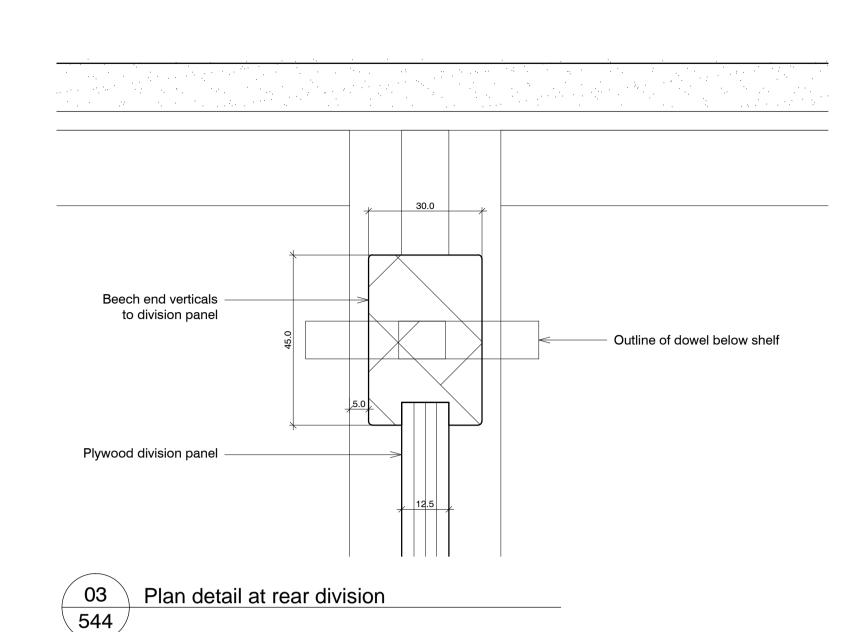
drawn checked drawing number 2504_A_543 P2 1 Kingsland Passage London E8 2BB

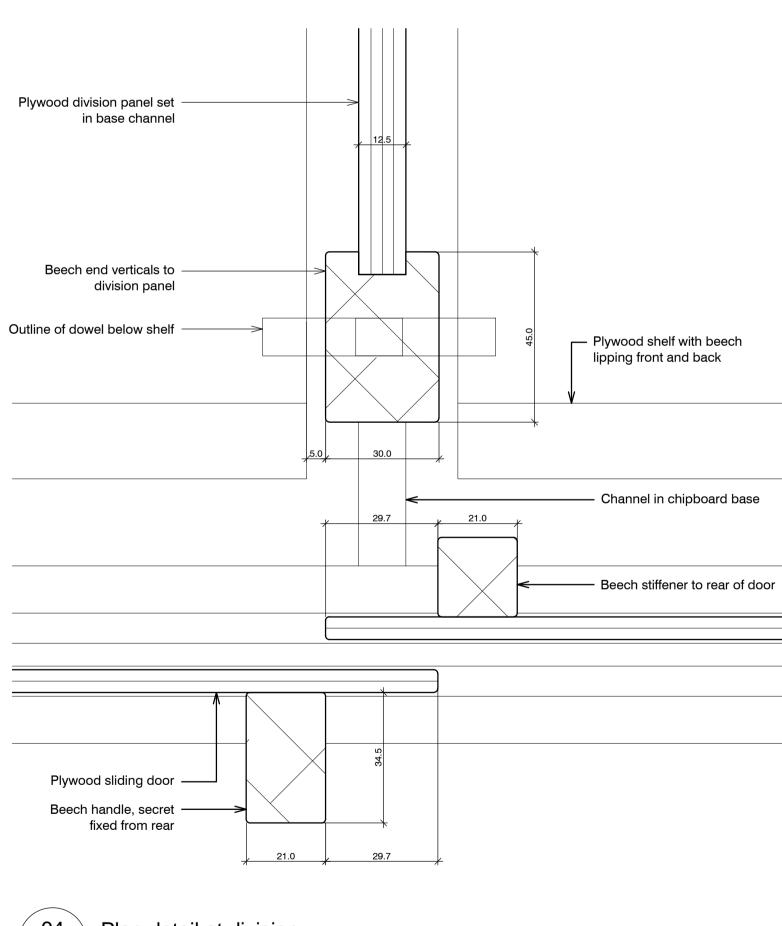
t: 020 7275 7676 f: 020 7275 9348 w: levittbernstein.co.uk e: post@levittbernstein.co.uk J:\2504 Alexandra Road Estate Management Guidelines\CAD\AutoCAD\1 Architecture Levitt Bernstein

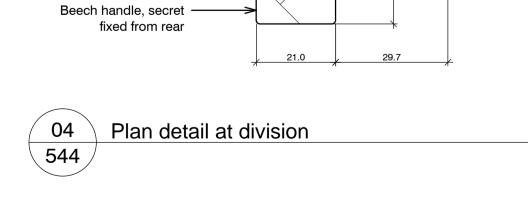


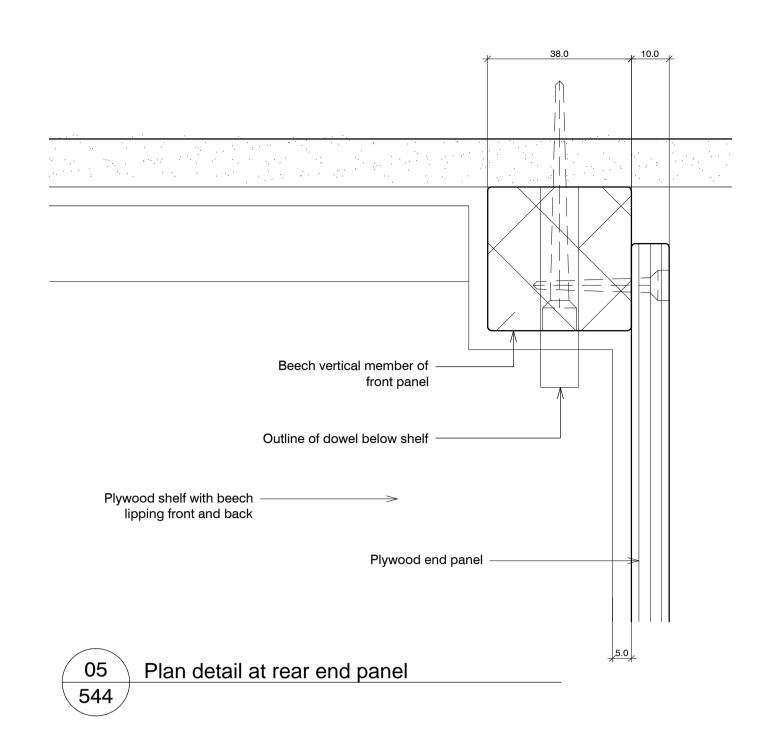
Plan detail at rear corner 544

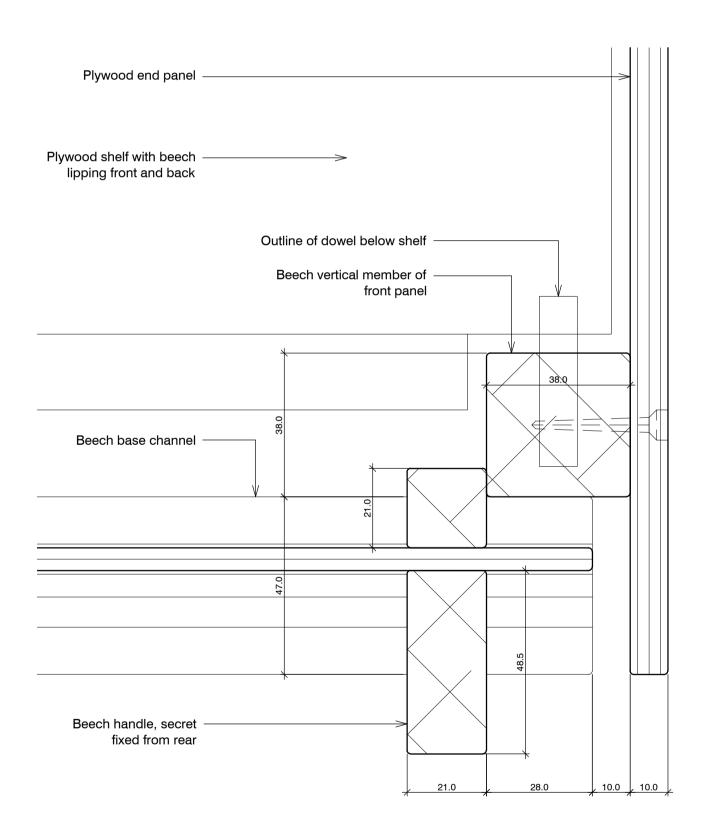
- Plywood shelf with beech lipping front and back 15.0 Beech vertical member at corner Beech stiffener to rear of door Beech handle 21.0 Plywood sliding door Plan detail at corner











Plan detail at end panel 544

Kitchen restoration details ALEXANDRA RD. ESTATE

J:\2504 Alexandra Road Estate Management Guidelines\CAD\AutoCAD\1 Architecture Levitt Bernstein

1 Kingsland Passage London E8 2BB LB CAMDEN Dec 2015 1:1@A1 Restored cupboards: Plans 1 t: 020 7275 7676 f: 020 7275 9348 drawn checked drawing number w: levittbernstein.co.uk 2504 A 544 e: post@levittbernstein.co.uk

standard notes

1. Do not scale this drawing. 2. All dimensions must be checked on site and any discrepancies verified with the architect. 3. Unless shown otherwise, all dimensions are to structural surfaces.

THIS IS NOT A CONSTRUCTION DRAWING, IT IS UNSUITABLE FOR THE PURPOSE OF CONSTRUCTION AND MUST ON NO ACCOUNT BE USED AS SUCH.

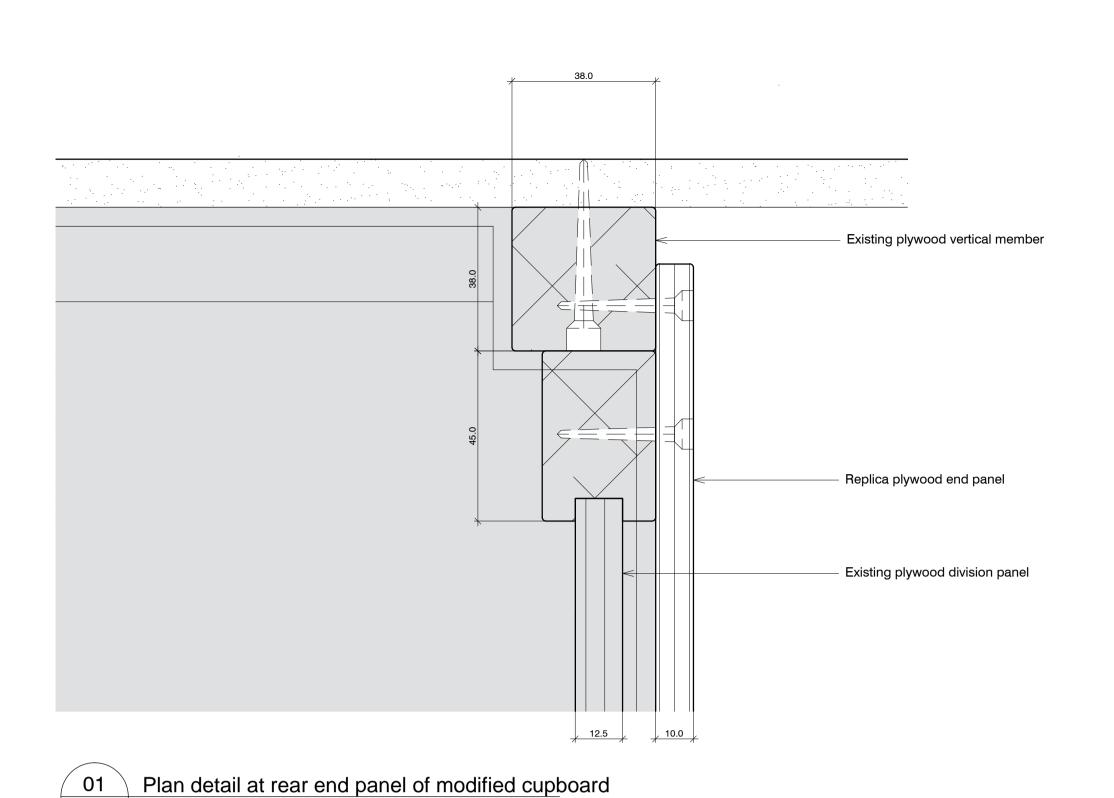
544

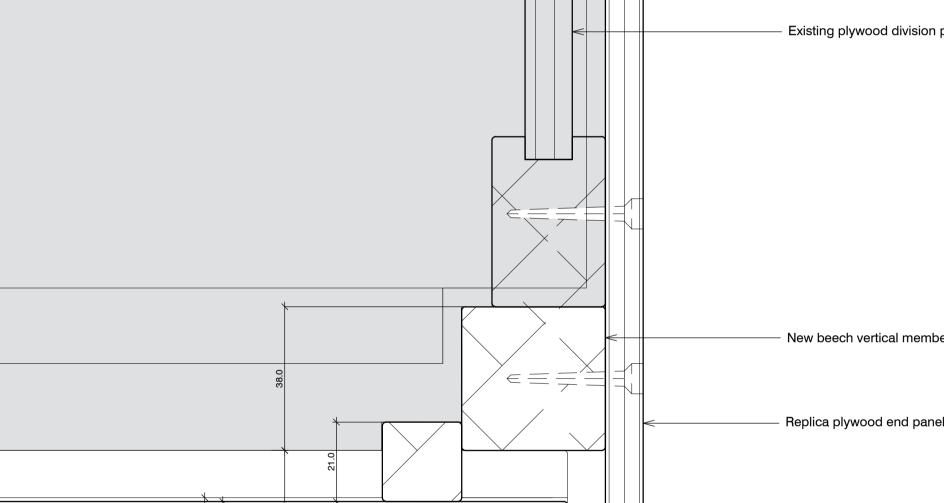
drawing notes

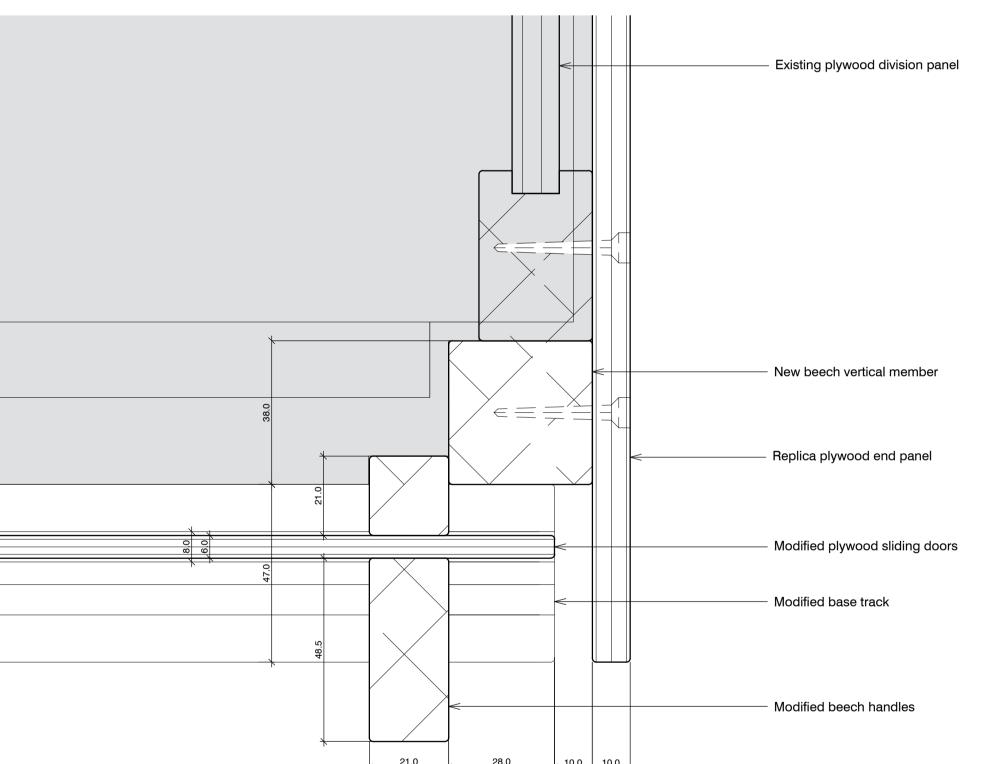
1. Note that these drawings show typical dimensions whereas dwelling will vary in particular, to suit the curvature of the railway line adjacent.

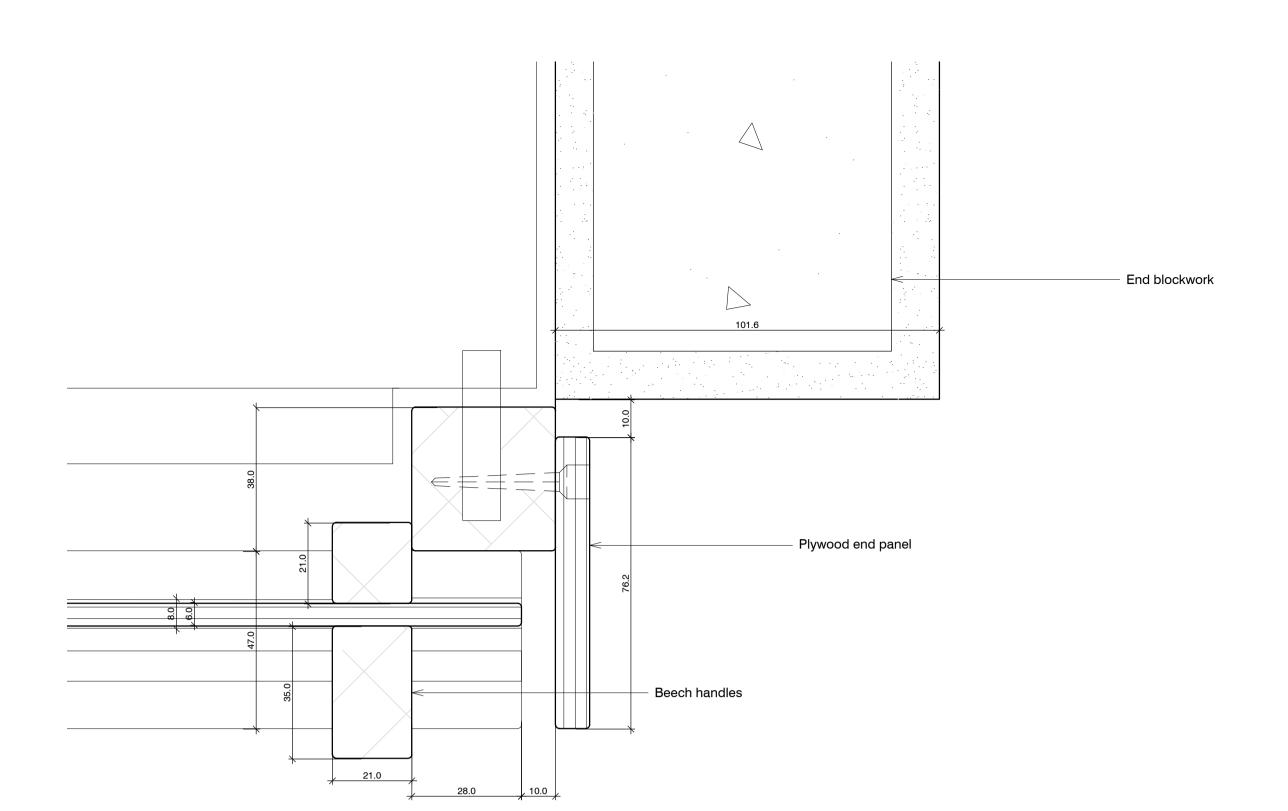
2. Services routes cannot be confirmed until full, invasive surveys are undertaken. Services are therefore shown indicatively.

P1 27.11.2015 Draft issue for HPA application P2 15.12.2015 HPA Submission









Plan detail at end panel of cupboard at part height wall 545

revisions

C1 13.11.2015 Issued for construction

P2 15.12.2015 HPA Submission

Plan detail at end panel of modified cupboard 545

standard notes

545

 Do not scale this drawing. 2. All dimensions must be checked on site and any discrepancies verified with the architect. 3. Unless shown otherwise, all dimensions are to structural surfaces.

THIS IS NOT A CONSTRUCTION DRAWING, IT IS UNSUITABLE FOR THE PURPOSE OF CONSTRUCTION AND MUST ON NO ACCOUNT BE USED AS SUCH.

drawing notes

- Note that these drawings show typical dimensions whereas dwelling will vary in particular, to suit the curvature of the railway line adjacent.
- 2. Services routes cannot be confirmed until full, invasive surveys are undertaken. Services are therefore shown indicatively.

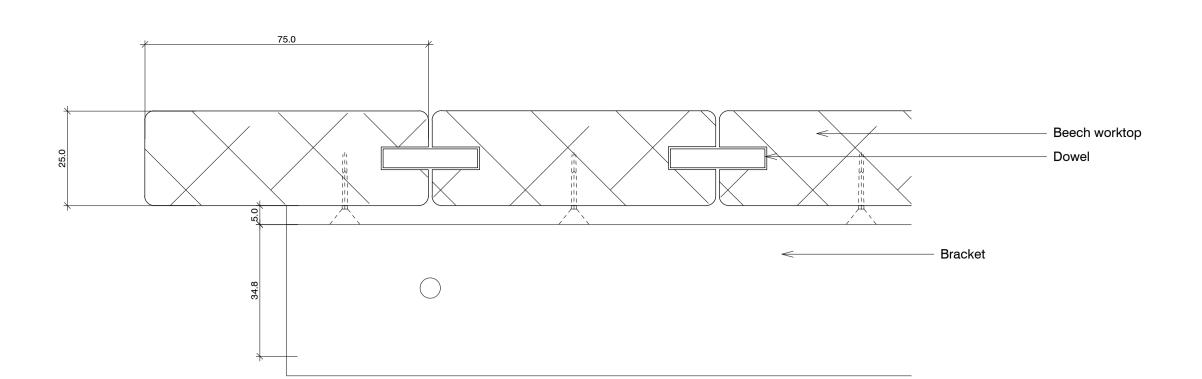
Kitchen restoration details ALEXANDRA RD. ESTATE

J:\2504 Alexandra Road Estate Management Guidelines\CAD\AutoCAD\1 Architecture Levitt Bernstein

P1 27.11.2015 Draft issue for HPA application

LB CAMDEN Dec 2015 Restored cupboards: Plans 2 drawn checked drawing number P2 2504_A_545

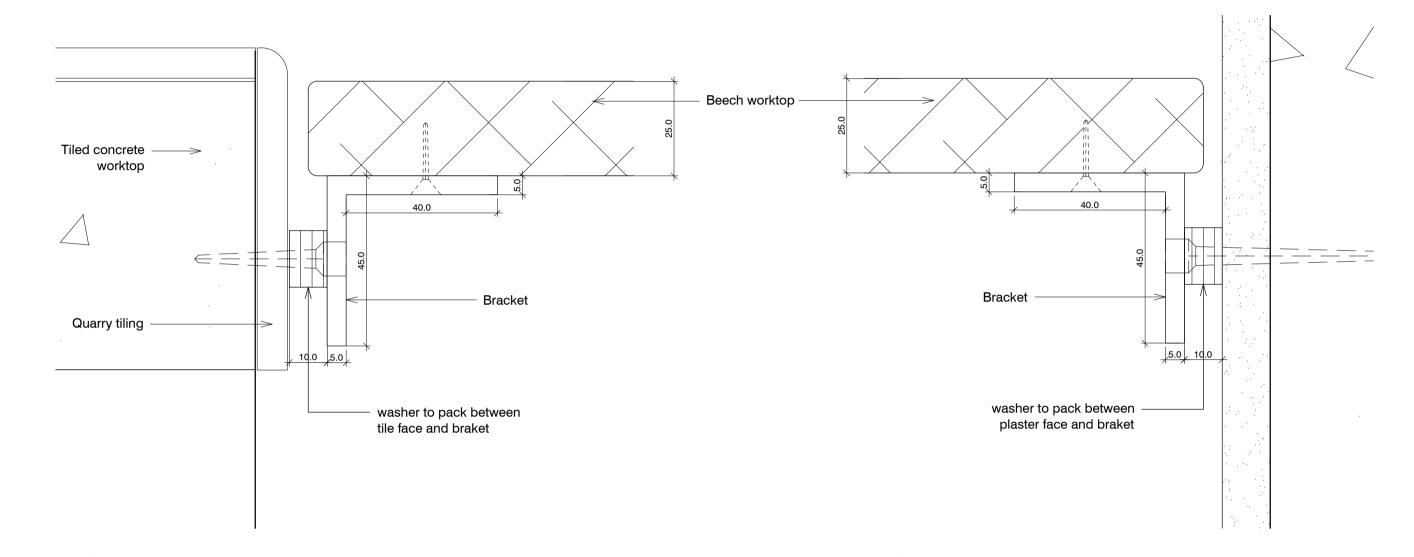
1 Kingsland Passage London E8 2BB t: 020 7275 7676 f: 020 7275 9348 w: levittbernstein.co.uk e: post@levittbernstein.co.uk





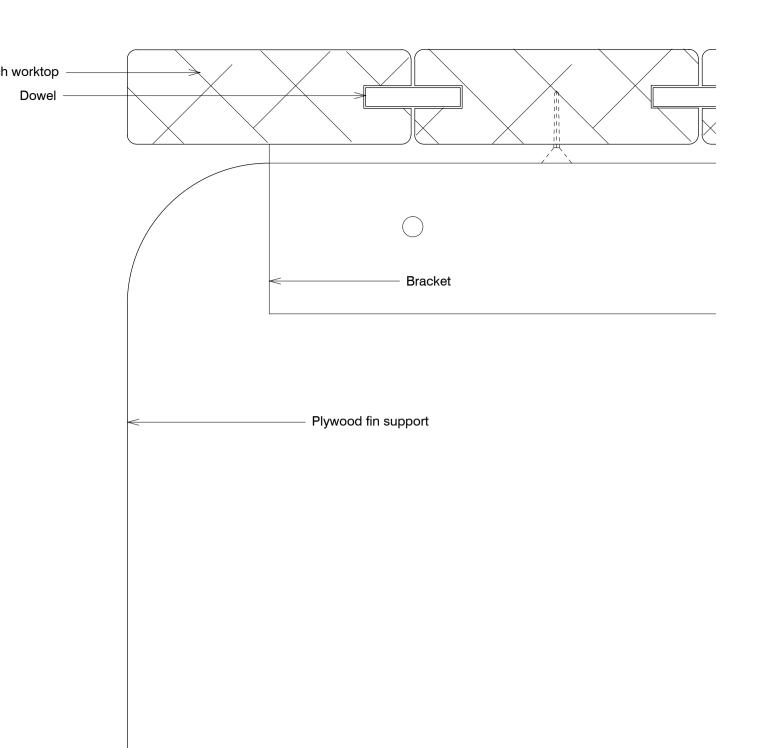
02 Long section at worktop

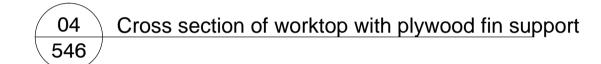
546

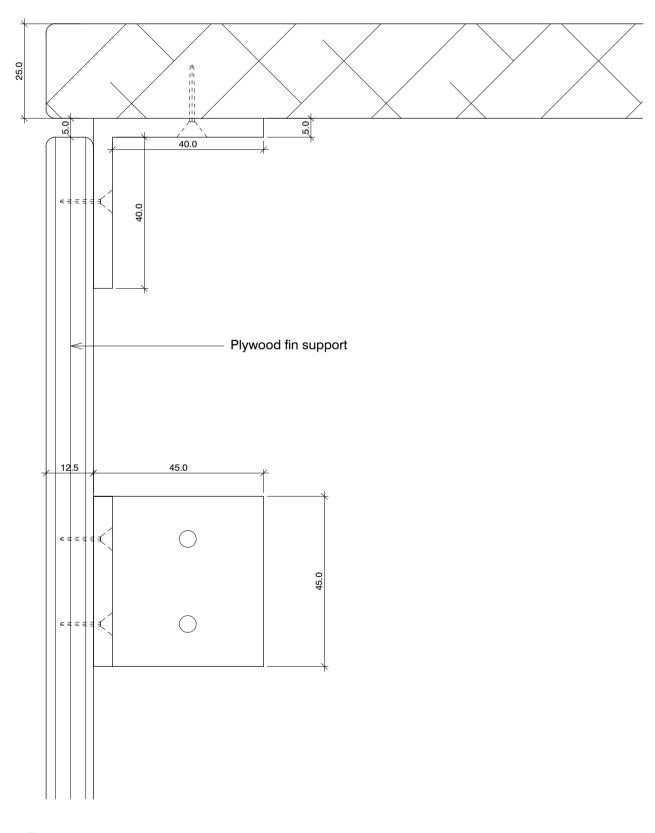


03 Long section at wall

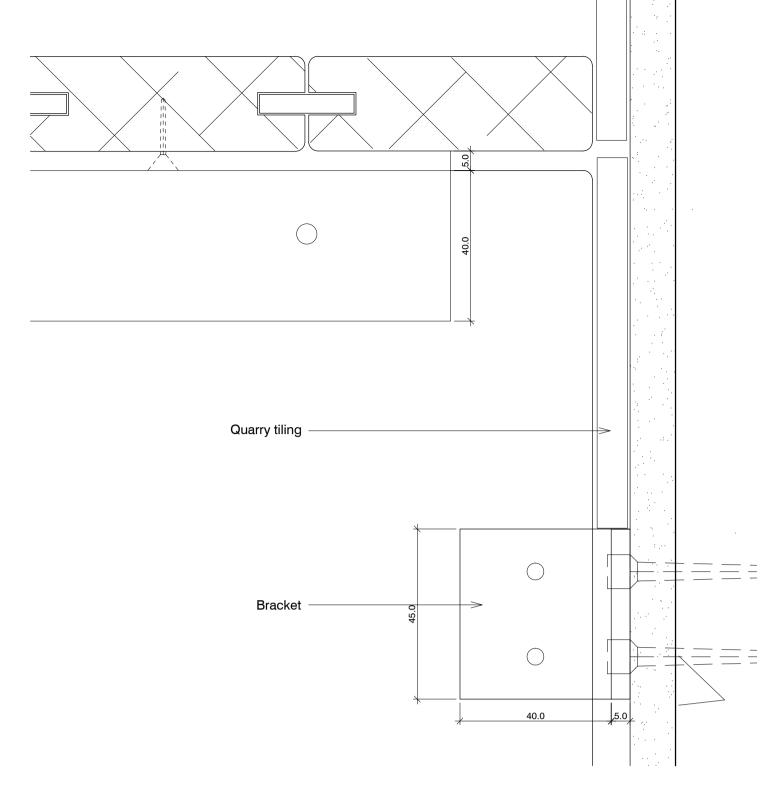
546







Long section at fin detail 546



Cross section of worktop with plywood fin support at wall 546

standard notes

 Do not scale this drawing. 2. All dimensions must be checked on site and any discrepancies verified with the architect. 3. Unless shown otherwise, all dimensions are to structural surfaces.

THIS IS NOT A CONSTRUCTION DRAWING, IT IS UNSUITABLE FOR THE PURPOSE OF CONSTRUCTION AND MUST ON NO ACCOUNT BE USED AS SUCH.

 Note that these drawings show typical dimensions whereas dwelling will vary in particular, to suit the curvature of the

railway line adjacent. 2. Services routes cannot be confirmed until full, invasive surveys are undertaken. Services are therefore

Note: all brackets to be screwed and plugged to walls (or concrete tiled worktops)

shown indicatively.

P1 27.11.2015 Draft issue for HPA application P2 15.12.2015 HPA Submission

Kitchen restoration details ALEXANDRA RD. ESTATE

Dec 2015

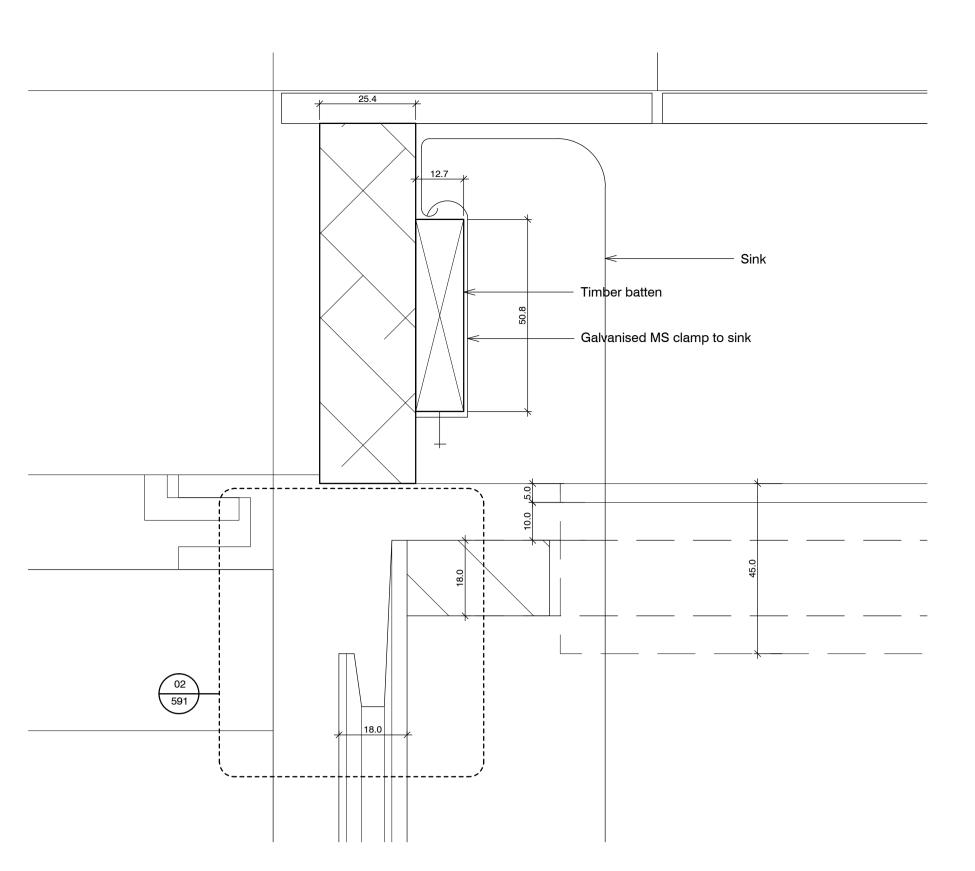
LB CAMDEN

scale 1:1@A1 Restored hardwood worktops

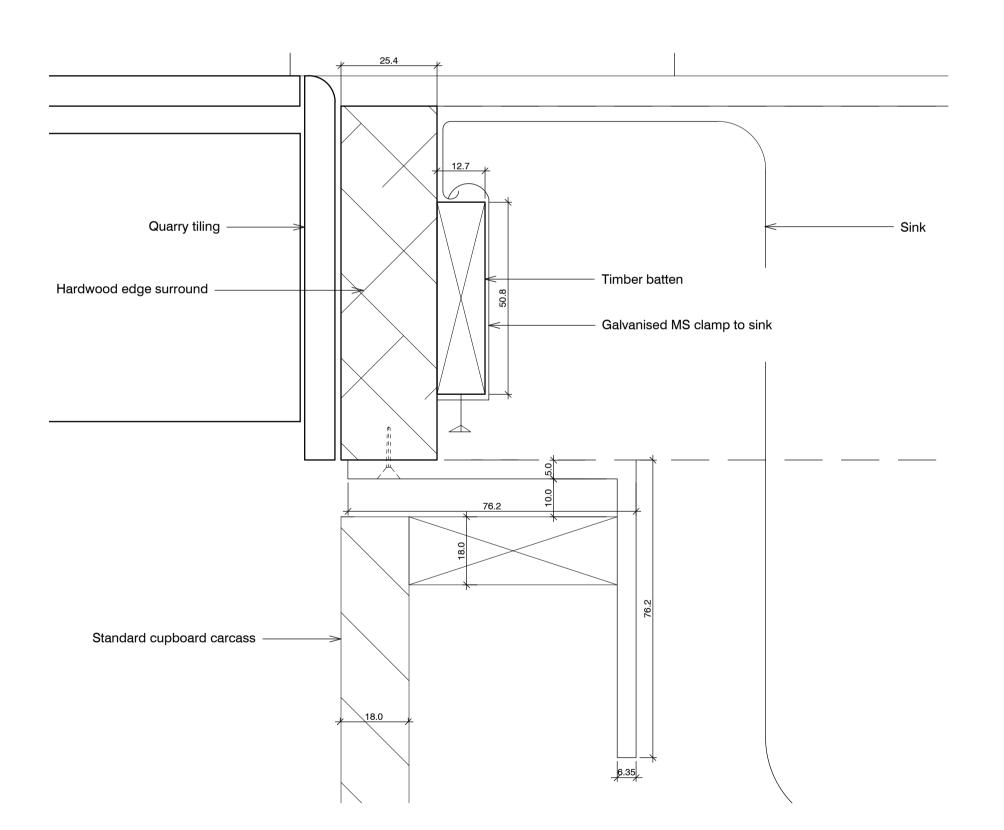
drawn checked drawing number 2504_A_546 London E8 2BB t: 020 7275 7676 f: 020 7275 9348 w: levittbernstein.co.uk e: post@levittbernstein.co.uk

1 Kingsland Passage

J:\2504 Alexandra Road Estate Management Guidelines\CAD\AutoCAD\1 Architecture Levitt Bernstein



Section detail of sink at head



Section detail of sink at worktop edge

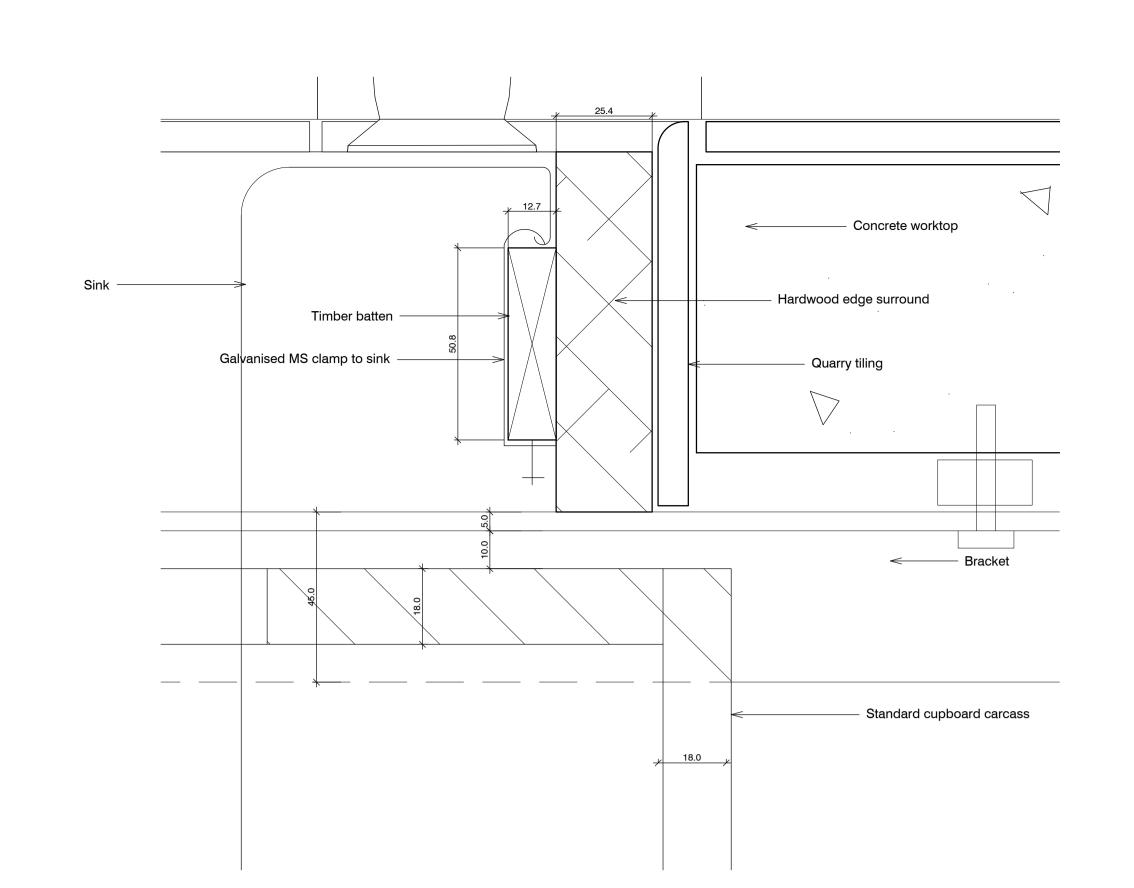
standard notes

 Do not scale this drawing. 2. All dimensions must be checked on site and any discrepancies verified with the architect. 3. Unless shown otherwise, all dimensions are to structural surfaces.

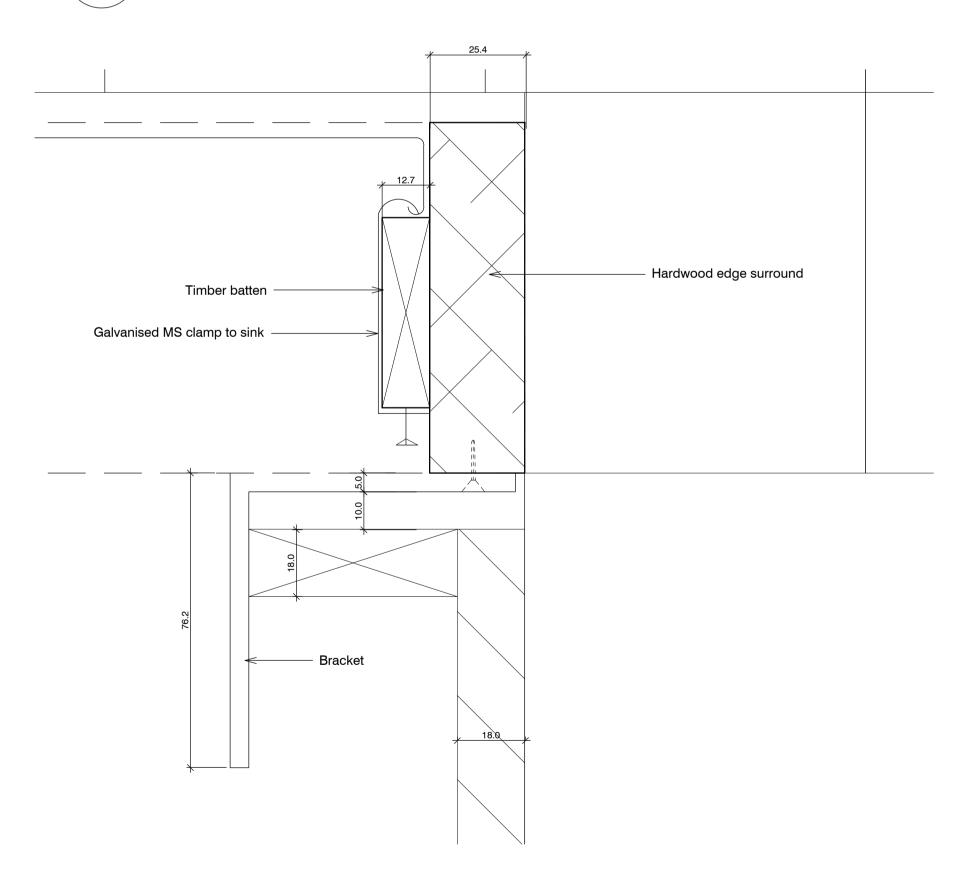
THIS IS NOT A CONSTRUCTION DRAWING, IT IS UNSUITABLE FOR THE PURPOSE OF CONSTRUCTION AND MUST ON NO ACCOUNT BE USED AS SUCH.

drawing notes

- 1. Note that these drawings show typical dimensions whereas dwelling will vary in particular, to suit the curvature of the railway line adjacent.
- 2. Services routes cannot be confirmed until full, invasive surveys are undertaken. Services are therefore shown indicatively.



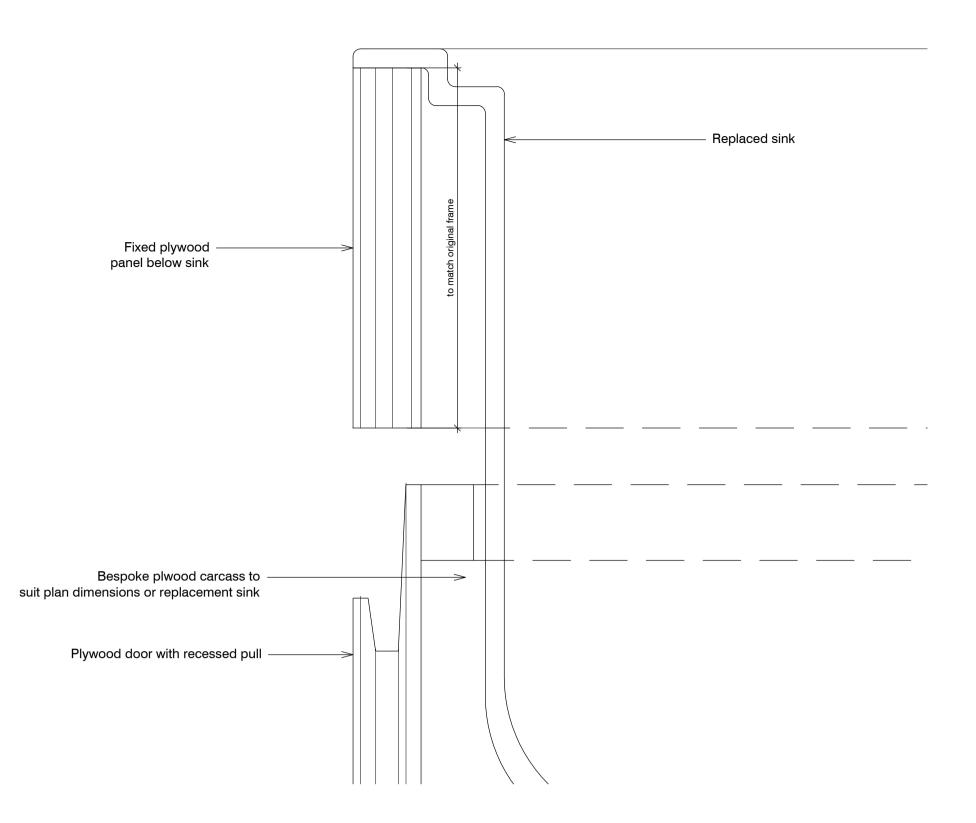
Section detail of sink at rear



Section detail of sink at edge

revisions

P1 27.11.2015 Draft issue for HPA application P2 15.12.2015 HPA Submission



Section detail with sink replaced

Kitchen restoration details

ALEXANDRA RD. ESTATE

Dec 2015

LB CAMDEN

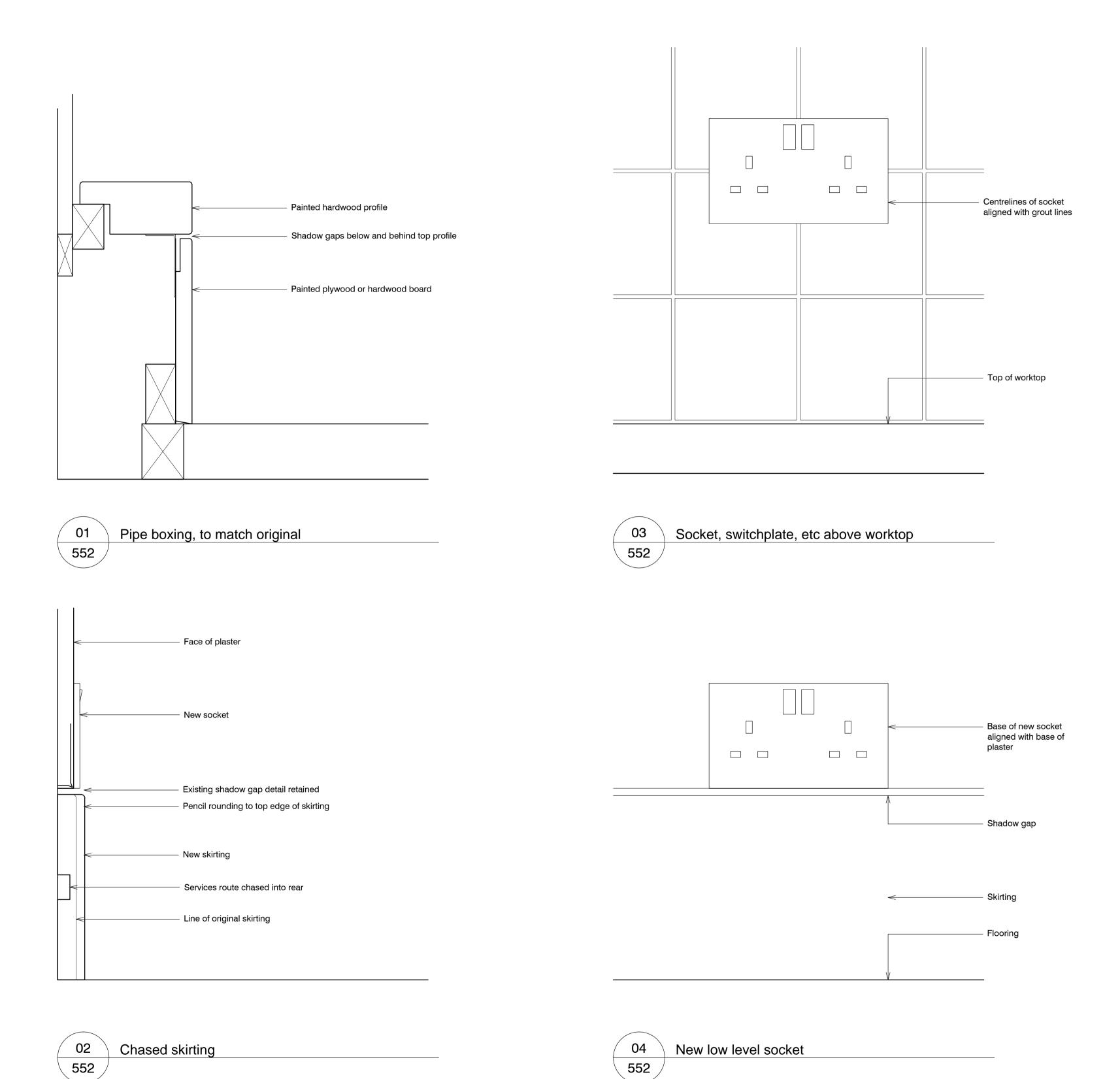
drawing 1:1@A1 Restored sinks

drawn checked drawing number 2504_A_547

t: 020 7275 7676 f: 020 7275 9348 w: levittbernstein.co.uk e: post@levittbernstein.co.uk J:\2504 Alexandra Road Estate Management Guidelines\CAD\AutoCAD\1 Architecture Levitt Bernstein

1 Kingsland Passage

London E8 2BB



- Do not scale this drawing.
 All dimensions must be checked on site and any discrepancies verified with the architect.
 Unless shown otherwise, all dimensions are to structural surfaces.
- THIS IS NOT A CONSTRUCTION DRAWING, IT IS UNSUITABLE FOR THE PURPOSE OF CONSTRUCTION AND MUST ON NO ACCOUNT BE USED AS SUCH.

drawing notes

- Note that these drawings show typical dimensions whereas dwelling will vary in particular, to suit the curvature of the railway line adjacent.
- Services routes cannot be confirmed until full, invasive surveys are undertaken. Services are therefore shown indicatively.

visions

P1 27.11.2015 Draft issue for HPA application P2 15.12.2015 HPA Submission

Kitchen replacement details ALEXANDRA RD. ESTATE

date client
Dec 2015 LB CAMDEN

drawing Services route details

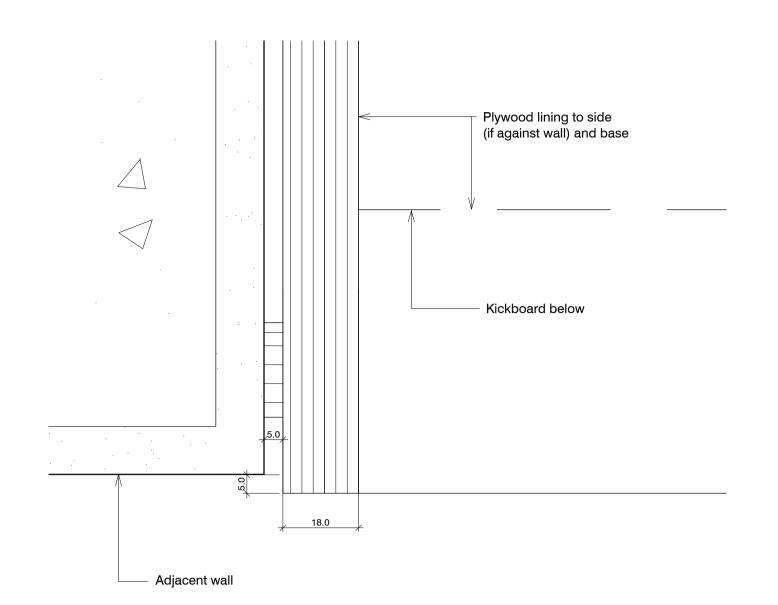
2504 A 552

t: 020 7275 7676 f: 020 7275 9348 w: levittbernstein.co.uk e: post@levittbernstein.co.uk

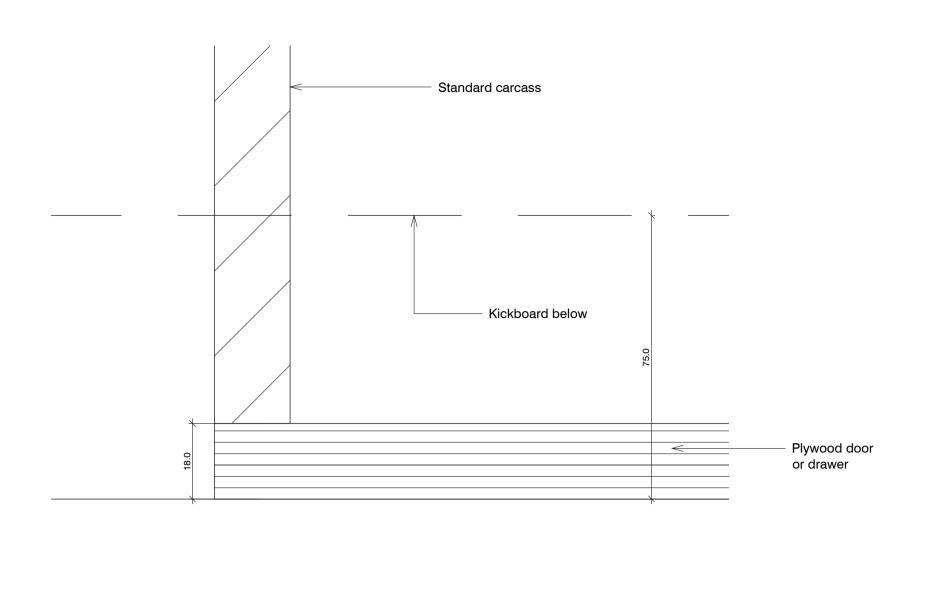
Levitt Bernstein 1 Kingsland Passage

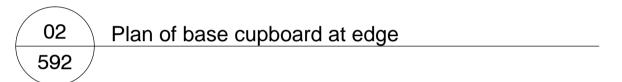
London E8 2BB

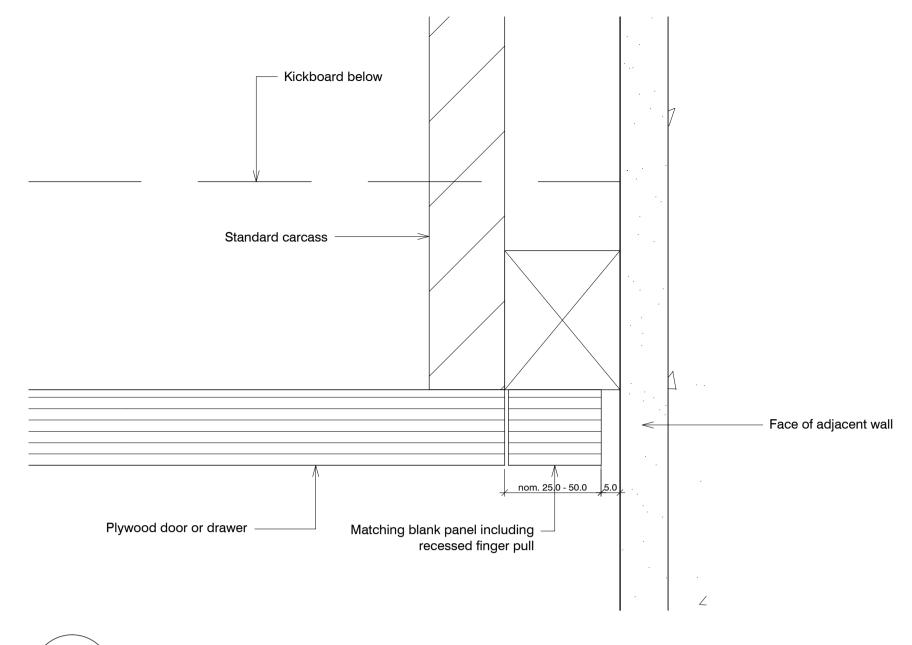
J:\2504 Alexandra Road Estate Management Guidelines\CAD\AutoCAD\1 Architecture Levitt Bernstein











End detail of cupboard at adjacent wall
592

Kitchen replacement details

ALEXANDRA RD. ESTATE

standard notes

Do not scale this drawing.
 All dimensions must be checked on site and any discrepancies verified with the architect.
 Unless shown otherwise, all dimensions are to structural surfaces.

THIS IS NOT A CONSTRUCTION DRAWING, IT IS UNSUITABLE FOR THE PURPOSE OF CONSTRUCTION AND MUST ON NO ACCOUNT BE USED AS SUCH.

drawing notes

 Note that these drawings show typical dimensions whereas dwelling will vary in particular, to suit the curvature of the railway line adjacent.

 Services routes cannot be confirmed until full, invasive surveys are undertaken. Services are therefore shown indicatively. revisions

P1 27.11.2015 Draft issue for HPA application P2 15.12.2015 HPA Submission Dec 2015

D15 LB CAMDEN

drawing Replaced cupboards: Plans

2504 A 592

London E8 2BB rds: Plans t: 020 72 f: 020 72

t: 020 7275 7676 f: 020 7275 9348 w: levittbernstein.co.uk e: post@levittbernstein.co.uk

1 Kingsland Passage

J:\2504 Alexandra Road Estate Management Guidelines\CAD\AutoCAD\1 Architecture Levitt Bernstein