





MARIS

WORKPLACE DESIGN **EXPERTS**

KEY TO GENERAL ARRANGEMENT DETAILS

Keys not to scale Some symbols shown might not appear on the drawing

Existing structural basebuild wall Existing partition

New 75mm solid stud partition (Single skin) New 100mm solid stud partition (Single skin)

New 100mm solid stud partition (Double skin)

New partition(Detail t.b.c.) New partition(Detail t.b.c.)

Note:- All partitions to be 'raised floor to underside of suspended ceiling' - Unless otherwise noted (See below)

PARTITION RF - CS Raised floor to ceiling slab

Floor slab to underside of suspended ceiling PARTITION FS - CS Floor slab to ceiling slab

Sound barrier partition FV = 'In floor void' CV = 'In ceiling void'

Fire barrier partition
FV = 'In floor void'
CV = 'In ceiling void' PARTITION P Plywood partition strengthening

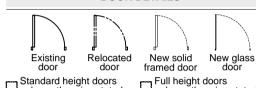
PARTITION M Mdf partition strengthening

Existing silicon glass Existing glazed module New single glazed silicon glass

GLAZING DETAILS

New double glazed silicon glass New single glazed module

New double glazed module DOOR DETAILS

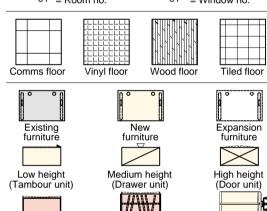


Standard height doors unless otherwise stated EX1-01 EX1=Existing 1st floor N1-01 N1 =New 1st floor

RX1-01 RX1=Relocated 1st floor V.P. = Vision panel 01 =Door No. SEC = Security door

FD20S = Fire door rated with smoke seal

R1 = 1st floor room 01 = Room no. W1 = 1st floor window <math>01 = Room no. W0 = 1st floor window o1 = Window no.

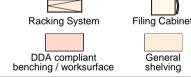


New furniture Existing furniture

Low height (Tambour unit) Medium height (Drawer unit) Cloaks Storagewall

Credenza

Benching / Worksurface



Roller Storage



DRAWING STATUS

PRE CONSTRUCTION PRE CONSTRUCTION / APPROVAL / CONSTRUCTION/ AS BUILT

Notes: This drawing must be signed otherwise it will be invalid Building parameters taken from as built drawings provided Check survey undertaken only, subject to statutory approval All dimensions shown are in millimetres unless otherwise shown

QUALITY CONTROL

DESIGN DIRECTOR: TECHNICAL DIRECTOR: CLIENT

PRINT NAME: ON BEHALF OF:

REVISION SCHEDULE

Ted Baker

Grd Floor - General Arrangement Planning

21250 01 GRD GA -Building Floor Detail Rev Project No

The Ugly Brown Building Project Address: 6A St Pancras Way London NW1 0TB

MH/TH

22/10/2015 Amended Date: 1:2000/1:20@A1

MARIS INTERIORS LLP

Drawing Produced by:

The Harlequin Building T 020 7902 1750 E maris@maris-interiors.co.uk
W maris-interiors.co.uk 65 Southwark Street London SE1 0HR