

Condition 3: Details of the landscape works





Contents

Condition 3—Details of Landscape Works

3a) Details of Planting Panels and means of fixing these to the walls

The Following Drawings are included in this section

1)	David Morley	/ Architects	1-020 rev A Pro	pposed Plan	/section A-A	/Front Elevation	page 3
----	--------------	--------------	-----------------	-------------	--------------	------------------	--------

ZI DUVIU IVIOLICY MICHILICUS I OZI ICV MITODOSCU ITOTIL LICVULIOTI	page 4	David Morley Architects 1-021 rev A Proposed Front Elevation	2)
--	--------	--	----

- 3) David Morley Architects 10-001 rev A Details-Junctions and Windows page 5
- 4) David Morley Architects 10-002 Living Wall Head and Base Details page 6
- 5) Evolve Sketch Drawing number 2542 SK001 Living Wall Support Frame page 7
- 6) Hilti Drawing showing Mounting Scheme page 8
- 7) Biotecture Sectional drawing showing typical planting detail page 9
- 8) 0218-WGD-01 Typical detail showing the window head gutter and cill flashings page 10

The Relationship of the living wall to the front façade and the flashing details are shown on David Morley Architects drawings (numbers 1-4 above), The support system for the living wall is shown on the Evolve sketch detail (number 5 above) and the Hilti Mounting scheme drawing (number 6 above) All details of planting tiles and drainage system are on the Biotecture drawings (numbers 7 and 8 above)

Large Format of David Morley Architects drawings are included as appendix A.







Contents Continued

3b) Details of Planting plans including Cultivation and other operations associated with plant establishment

9)	L102 Indicative Photomontage	page 11
10)	L300 Rev D Planting Plan	page 12
Details of Cultivation and other operations associated with plant establishment		

3c) Schedules of plants noting species, quantity, density and positions

3d) Details of Implementation programme

11) L300 Rev D Planting Plan	page 14
Plant species Zone 1	page 15
Plant species Zone 2	page16
Plant species Zone 3	page 17

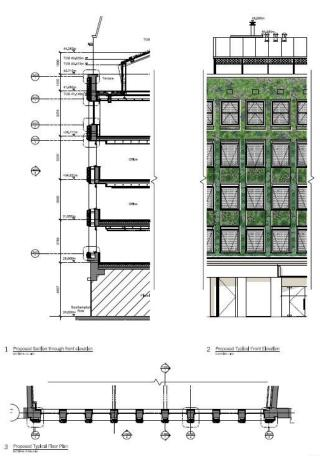


page 18

Condition 3—Details of Landscape Works

3a) Planting Panels and means of fixing these to the external wall

1) 1-020 rev A Proposed Plan/section A-A/Front Elevation







Condition 3—Details of Landscape Works

3a) Planting Panels and means of fixing these to the external wall

2) 1-021 rev A Proposed Front Elevation

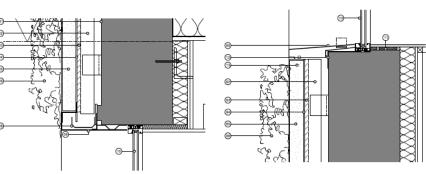




Condition 3—Details of Landscape Works

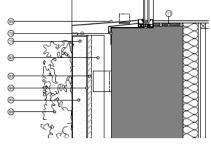
3a) Planting Panels and means of fixing these to the external wall

10-001 rev A Details-Junctions and Windows



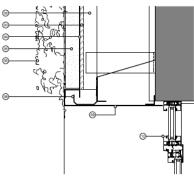
Proposed head detail through front elevation

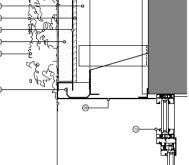
4 Proposed plan through front elevation

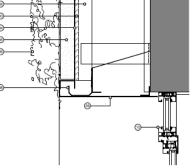


2 Proposed cll detail through front elevation

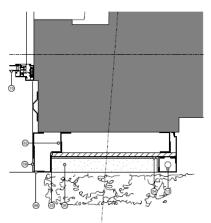
5 Proposed plan through front elevation

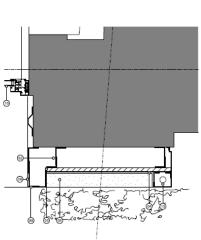






3 Proposed head detail through front elevation





6 Proposed plan through front elevation



 Existing Masonry Cladding Ra 4mm Geotextle vold forme Living Wall Panel 66 Living Wall Planting Flexible polyurethane foam sealant strip Pressed Ajuminjum Gutter PPC Aluminium Flashing -RAL 7012 to match windows Inward opening double glazed aluminium window Window board (1) EPDM

① Drlp line CIp off flashing to hide neighbouring properties cables Assumed party wall line

