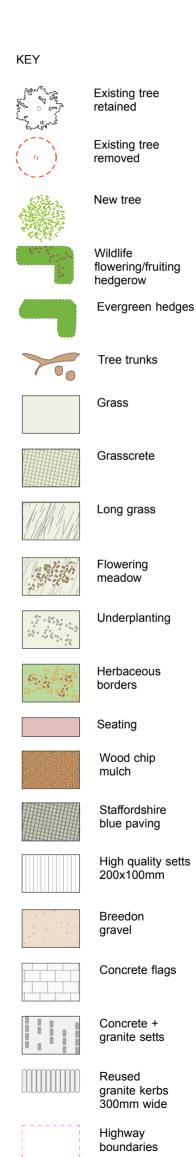


and to drawings RPE M3 100-RPE M3 102 for long term proposal



Tx Refer to arboricultural tree survey schedules for detail on existing trees

Architecture landscape urban design

T 020 7490 3190 E mail@east.uk.com



LB Camden

SCALE

1:200

DRAWING STATUS Planning

REV SIZE A2

DRAWING TITLE Proposed site plan Site 04 / Newlands Plot

DRAWING NR

Streetlight

attenuation tank

Stormwater


 \geq

0

East

Unit 8 49-59 Old Street London EC1V 9HX

www.east.uk.com



PROJECT **Regent's Park Estate**

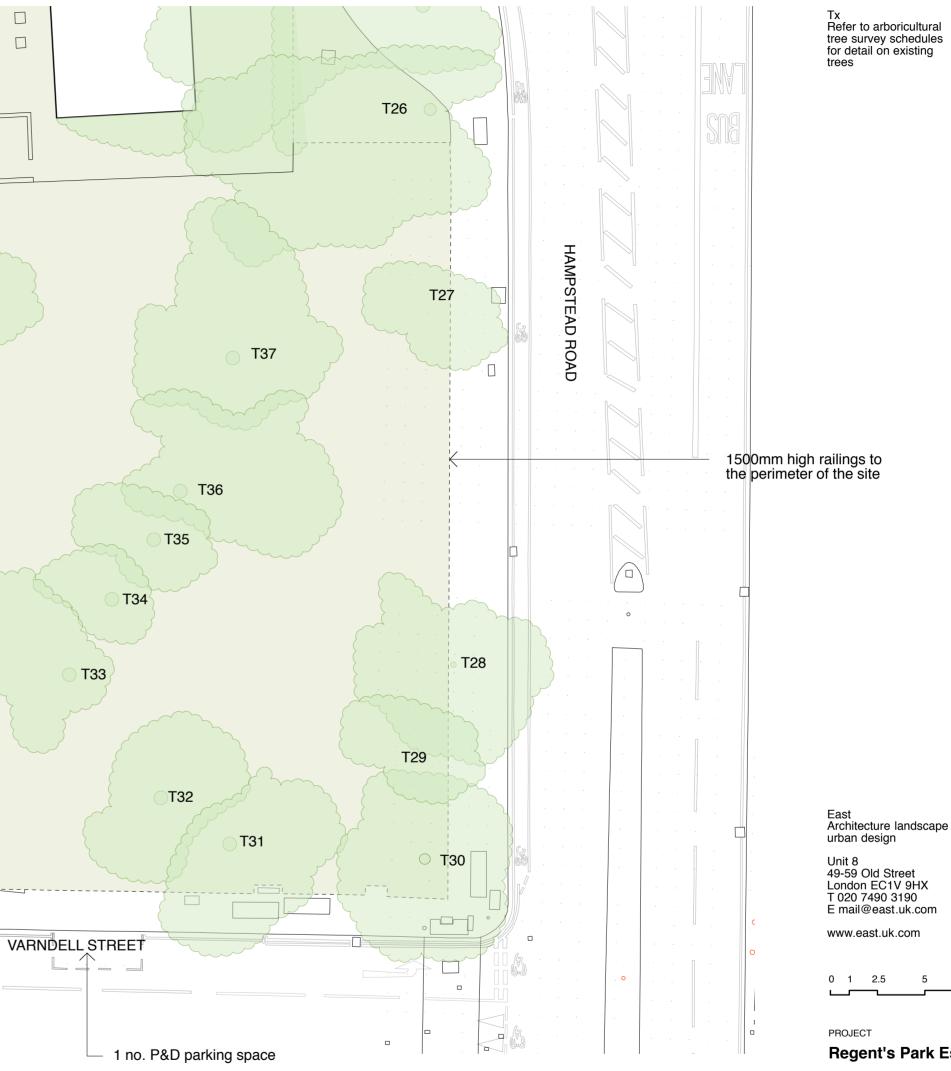
CLIENT

DATE May 2015

114 RPE S4 100

CARTMEL \square T38 Existing amenity grassland -Locked access gate Existing shrub planting NEWLANDS Existing refuse store to Newlands Service vehicle roadway with barrier at Varndell Street entrance \Box G6 兄 3 no. P&D parking spaces \leq Existing street lamp

Existing parking ticket machine



Locked access gate to street

2 no. P&D parking spaces

East Architecture landscape urban design



Regent's Park Estate

CLIENT LB Camden

DRAWING STATUS Planning	date May 2015	
SCALE	SIZE	REV
1:200	A2	-

DRAWING TITLE Existing site plan Site 04 / Newlands Plot DRAWING NR 114 RPE S4 001