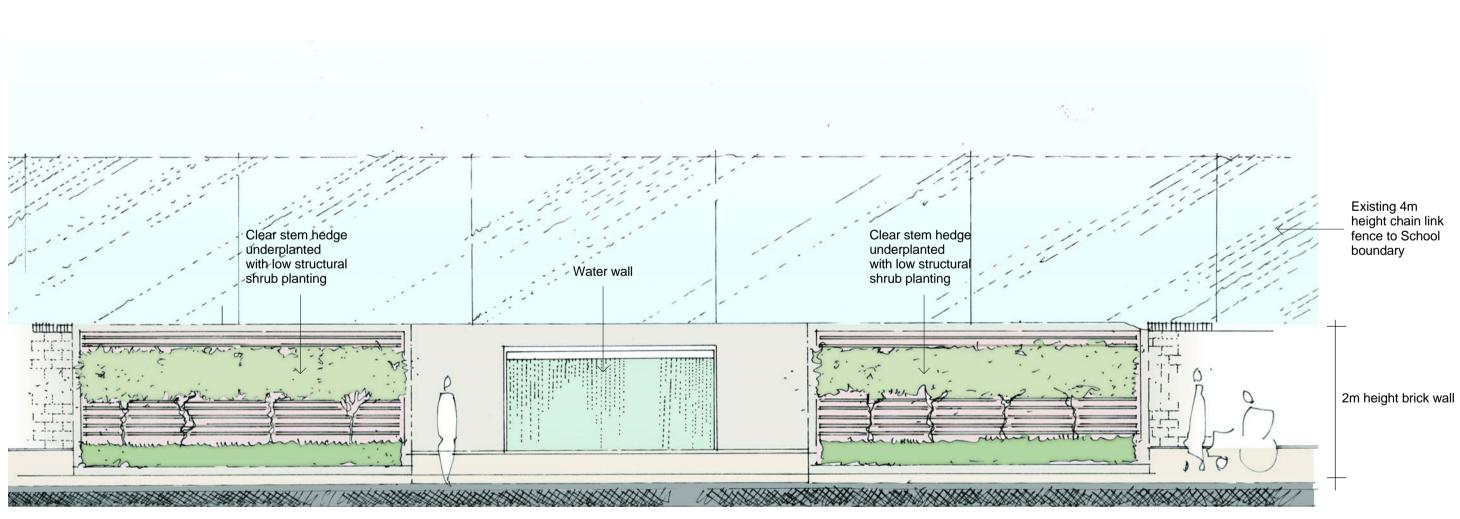


Proposed Landscape Layout

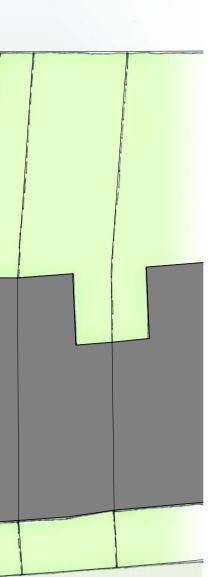


Elevation - Courtyard Garden Feature Wall NTS



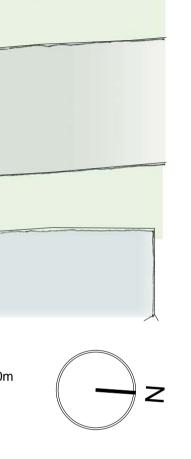



Charlie Ratchford, Extra Care



<u>KEY:</u>

- 1. Main Entrance
- 2. Secondary Entrance
- 3. Terrace
- 4. Communal garden
- 5. Courtyard garden
- 6. Garden feature Water wall & mirror pool
- 7. Raised planter for gardening activities
- 8. Benches
- 9. New trees to enhance street quality
- 10. New hedge boundary planting + railing
- 11. Ornamental hedge planting
- 12. Low structural shrub planting
- 13. Groundcover with specimen shrub planting
- 14. Herb parterre
- 15. Proposed 2m Brick wall to establish secure boundary
- 16. Proposed 1.8m railings + gate to match building detail
- 17.Gated access





Existing trees retained

Proposed trees

Courtyard garden/ Terrace (block paving with flush banding)

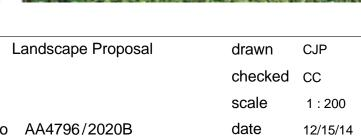
Communal garden (block paving)

Main entrance (block paving)

Maintenance path (Resin bound gravel)

Trees Removed

Note: Images are for illustrative purposes only.





drawing no AA4796/2020B

title