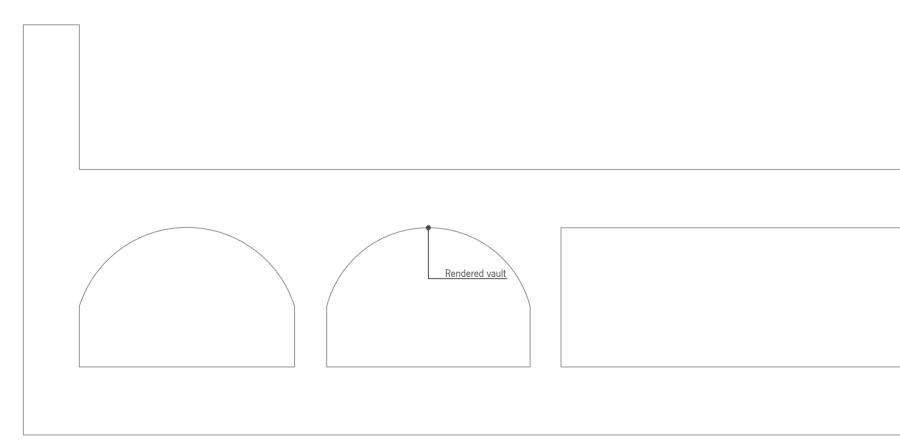


SECTION 5

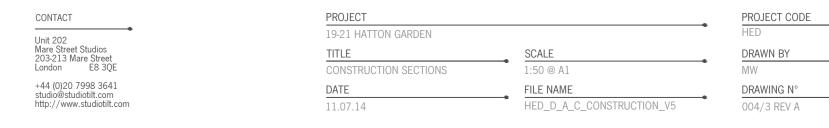
Glazed double doors into event space and lounge

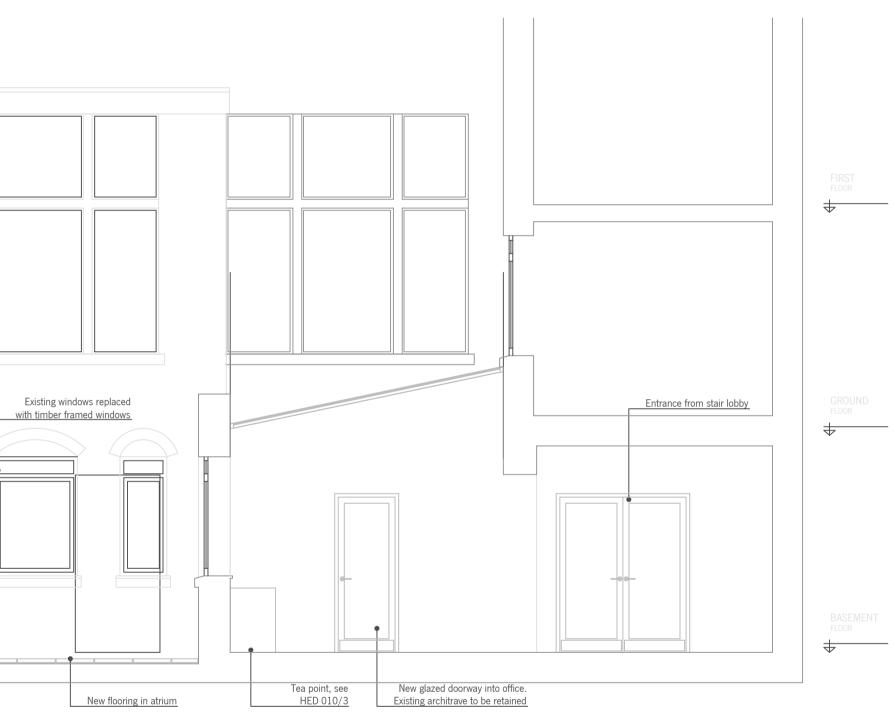




SECTION 6

Users\studiotilt\Dropbox (TILT)\TILTBrand\Templates\CAD\Tilt\_FinalLogo.t





DESCRIPTION Drawing content description

STAGE FOR CONSTRUCTION

Brick vault

REVISION | DESCRIPTION | REV. BY | DATE vX | Description of changes | Your Initials | xx.xx.12

SHEET N°

DISCLAIMER - DO NOT SCALE FROM THIS DRAWING. ALL DIMENSIONS TO BE VERIFIED ON SITE PRIOR TO THE COMMENCEMENT OF ANY WORK OR THE PRODUCTION OF ANY SHOP DRAWING.

## NOTES

1. Floor fixing method to avoid drilling through parquet flooring or causing damage. Floor to be retained beneath throughout. 2. For all glazing see manufacturer's specification and drawings. 3. Depth of bulkheads to be confirmed on receipt and coordination of M&E drawings.