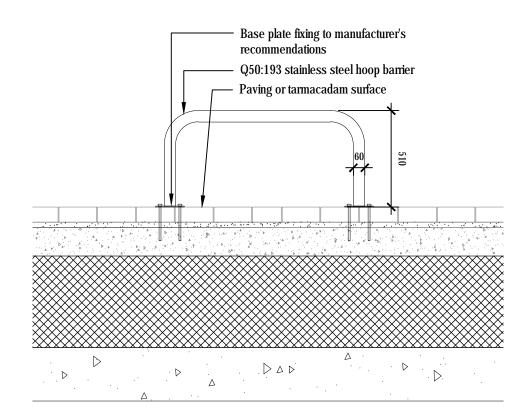
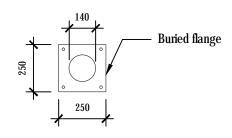


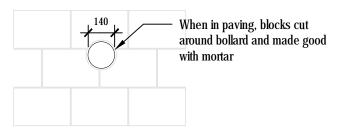
Hoop bollard plan



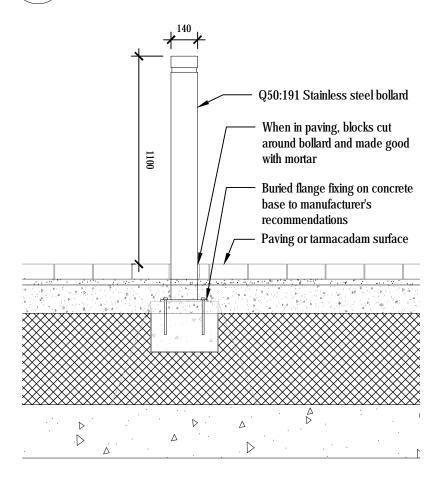
Hoop bollard section/elevation

3





Bollard plans



Bollard section/elevation

FOR BOLLARD LOCATION & DETAILS OF SURFACES REFER TO DRAWINGS GB101010913-L-901 & L-902

NOTES
DO NOT SCALE THIS DRAWING
THIS DRAWING IS COPYRICH! PM DEVEREUX
ALL DIMENSIONS TO BE CONFIRMED ON SITE
ANY INCONSISTENCIES TO BE REPORTED TO ARCHITECT IMMEDIATELY



Key - L1 = level 1 drawn L2 - level 2 checked



LONDON 200 Upper Richmond Ro London SW15 2SH T +44 (0)20 8780 1800

a PM Group company

CLIENT HMU ----

PROJECT
External Works A&E

Bollard Details

SCALE @ A3	CONSTRUCTION	
1:20 DRAWING NUMBER		
		REVISION
GB101010913	A-955	C1