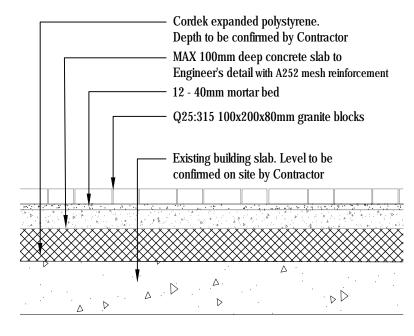


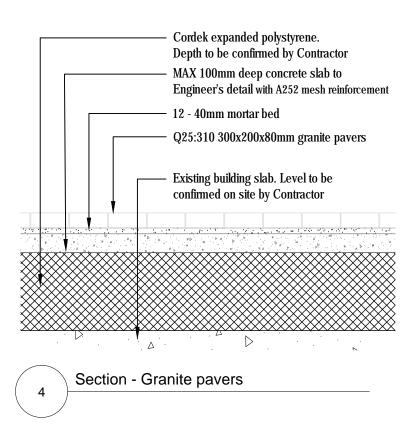
Plan - Granite blocks laid herringbone pattern

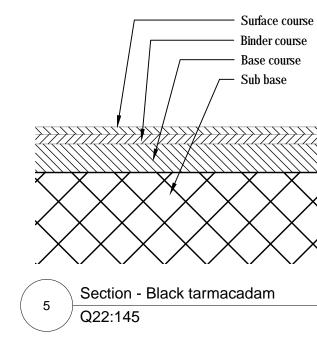
Plan - Granite pavers laid stretcher bond

2



Section - Granite Blocks





3

1

NOTE	ES				
DO NOT SCALE THIS DRAWING					
THIS DRAWING IS COPYRIGHT PM DEVEREUX					
ALL DIMENSIONS TO BE CONFIRMED ON SITE					
ANY INCONSISTENCIES TO BE REPORTED TO ARCHITECT IMMEDIATELY					
Ó	0.2m	0.4m	0.6m	0.8m	1m

IF THE OVERALL FINISHES DEPTH TO SLAB IS GREATER THAN 100MM, USE EXPANDED POLYSTYRENE MAKE-UP. IF THE OVERALL FINISHES DEPTH IS LESS THAN 100MM, DO NOT USE POLYSTYRENE AND USE CONCRETE/MORTAR MAKE-UP ONLY

FOR LOCATION OF SURFACE TYPES, PAVING LAYOUT, FINISHES AND COLOURS REFER TO DRAWING GB101010913-L-910



Key - L1 = level 1 drawn L2 - level 2 checked



LONDON 200 Upper Richmond Road London SW15 2SH T +44 (0)20 8780 1800 E design@pmdevereux.co W www.pmdevereux.com

a PM Group company

CLIENT

HMU

PROJECT

External Works A&E

CONSTRUCTION

A-951

REVISION

C1

Paving Details

GB101010913



TITLE

SCALE @ A

1:20 DRAWING NUMBER