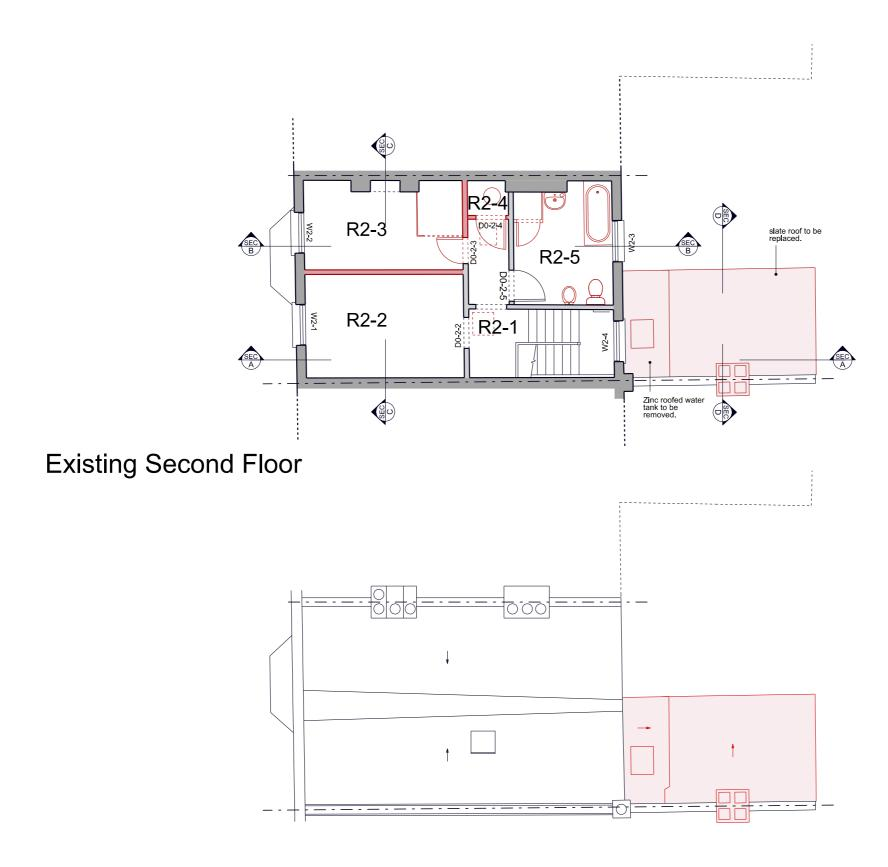


Existing Ground and First Floor Plans

5m

| | | \bigcirc | |
|-----|--|--|-----------|
| | | | |
| | | | |
| | indicates buildi to be adjusted | ng elements | |
| | Drawings may be scaled for purposes Any discrepancies should be reported If in doubt ask, This drawings is copyright of the design These drawings are based on plans p The designer accepts no fability for ins Check all dimensions on site before p Drawing Status: | immediately to the designe er. rovlded by others. rocuracles. | er. |
| | Planning | | |
| | Revision | | Date |
| | | | |
| | | | |
| | | | |
| | | | |
| | | | |
| | | | |
| | prewett biz archited | zley | |
| | 10 Palatine Road London N16 85X anjaried@gmail.com | 07962 640 174 | |
| | London NW5 2XB | | |
| | Existing Ground and First Floor Plans | | |
| 1 | Scale 1:100 @ A3 | June 14 | Revision |
| 10m | 109 S 00 | | - evision |

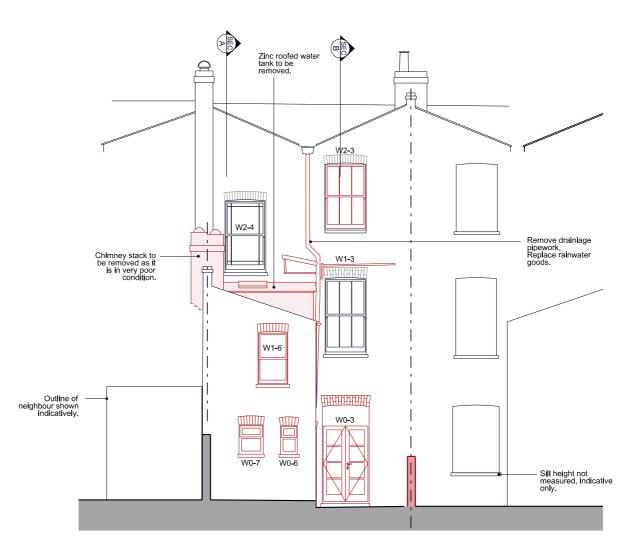


Existing Roof Plan

| | |) |
|-----|---|----------|
| | | |
| | | |
| | | |
| | indicates building elements to be adjusted | |
| | Drawings may be scaled for purposes of Planning. Any discrepancies should be reported immediately to the design If in doubt ask. This drawing is copyright of the designer. These drawings are based on plans provided by others. The designer accepts no labity for inaccuracies. Check all dimensions on site before proceeding with the works Drawing Status: | |
| | Planning | |
| | Rev isi on | Date |
| | | |
| | | |
| | | |
| | | |
| | | |
| | | |
| | | |
| | prewett bizley | |
| | architects 10 Palatine Road London N16 85X 07962 640 174 anjaried@gmail.com | |
| | 67 Falkland Road London NW5 2XB | |
| | Existing Second Floor and Roof Plans | r |
| | 1:100 @ A3 June 14 | Destrict |
| 10m | ^{Drg. no.} 109 S 01 | Revision |

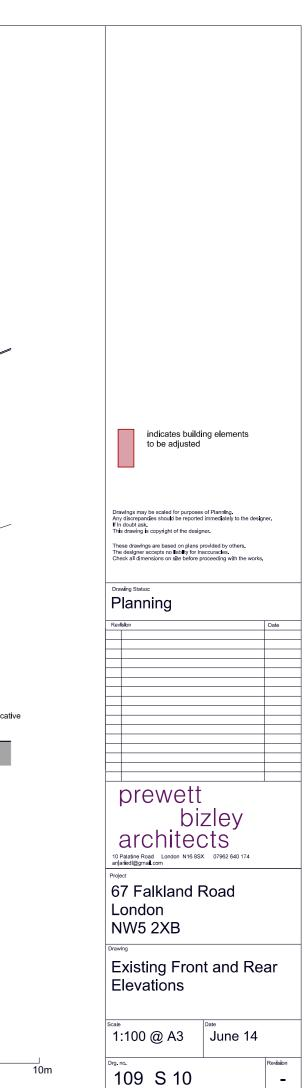


Existing Front Elevation



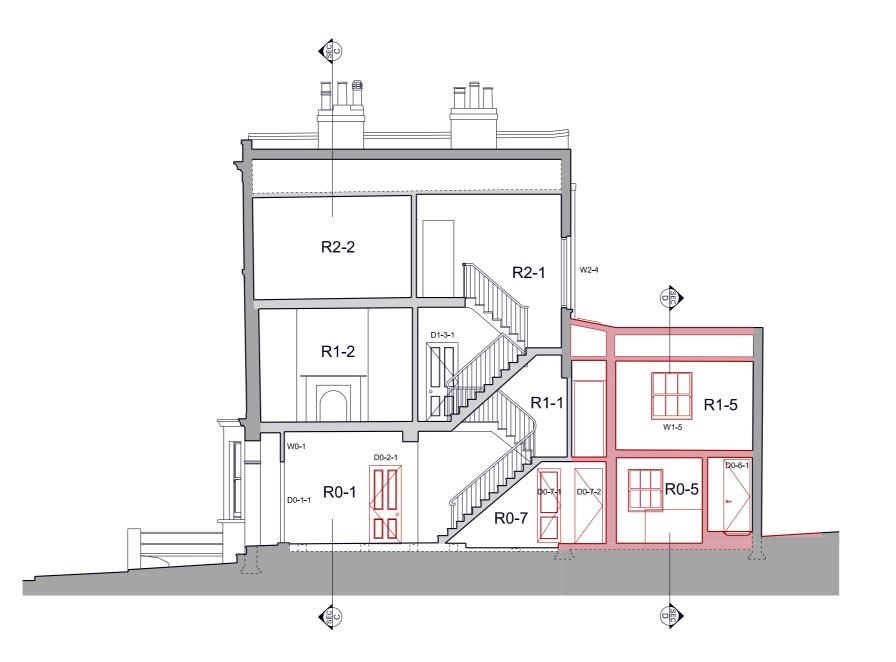
Existing Rear Elevation

5m



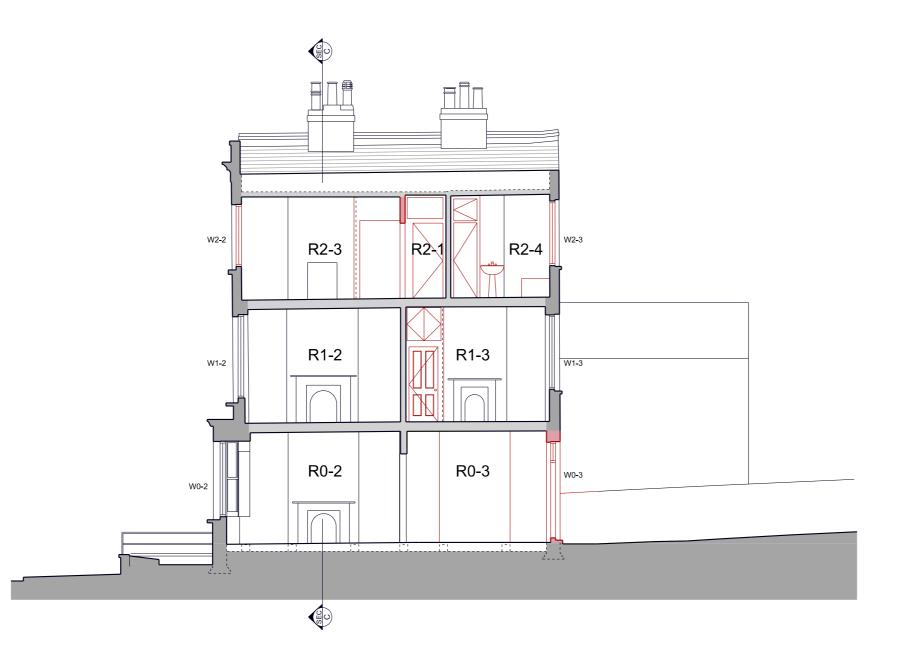


| | Drawings may be scaled for purposes of Planning. Any discrepancies should be reported immediately to the design I'ln doubt ask. This drawing is copyright of the designer. The designer accepts on Eulity for inaccuracity for inaccuracity. Check all dimensions on site before proceeding with the works. Drawing Status: Planning | ier. |
|---------|---|----------|
| | Planning | |
| | Revision | Date |
| | | |
| | | |
| | | |
| | | |
| | | |
| | | |
| | nrowatt | |
| | prewett bizley architects ^{10 Palatine Road} London N16 85X 07962 640 174 ^{anjaried} @gmail.com Project 67 Falkland Road | |
| | | |
| | London NW5 2XB | |
| | Existing Rear Projection | on |
| | 1:100 @ A3 June 14 | |
| 10m | ^{Drg. no.} | Revision |



Existing Section AA

| | Indicates building elements to be adjusted | ner. | |
|---------|---|----------|--|
| | The designer accepts no lability for inaccuracies. Check all dimensions on site before proceeding with the works. Drawing Status: | | |
| | Planning | | |
| | Revision | Date | |
| | | | |
| | | | |
| | | | |
| | | | |
| | | | |
| | | | |
| | · · · | | |
| | prewett bizley architects 10 Palatine Road London N16 85X 07962 640 174 | | |
| | ^{₽roject} 67 Falkland Road London NW5 2XB | | |
| | Existing Section AA | | |
| | 1:100 @ A3 June 14 | | |
| 10m | ^{Drg. no.} 109 S 20 | Revision | |



Existing Section BB

| | indicates building elements to be adjusted | |
|---------|---|----------|
| | Drawings may be scaled for purposes of Planning. Any discrepancies should be reported immediately to the design if in doubt ask. This drawing is copyright of the designer. These drawings are based on plans provided by others. The designer accepts no lability for inaccuracies. Check all dimensions on site before proceeding with the works. | ner. |
| | Drawing Status: Planning | |
| | Revision | Date |
| | | |
| | | |
| | | |
| | | |
| | | |
| | | |
| | | |
| | prewett bizley architects 10 Palatine Road London N16 85X 07962 640 174 angared logma London | |
| | Project 67 Falkland Road London NW5 2XB | |
| | Existing Section BB | |
| | 1:100 @ A3 June 14 | |
| 10m | ^{Drg. no.} 109 S 21 | Revision |



| | Drawings may be scaled for purposes Any discrepancies should be reported In doubt as, This drawing is copyright of the design These drawings are based on plans p The designer accepts no lability for in | of Planning, immediately to the design her. rovided by others, accuractes. | ner. |
|-----|--|--|----------|
| | Check all dimensions on site before p Drawing Status: Planning | roceeding with the works. | |
| | Revision | | Date |
| | | | |
| | | | |
| | | | |
| | | | |
| | | | |
| | | | |
| | | | |
| | prewett biz | zlev | |
| | biz archited 10 Palatine Road anjared(@gmail.com | | |
| | 67 Falkland F London | Road | |
| | NW5 2XB | | |
| | Existing Sect CC and DD | | |
| | ^{Scale} 1:100 @ A3 | June 14 | Douter |
| 10m | 109 S 22 | | Revision |