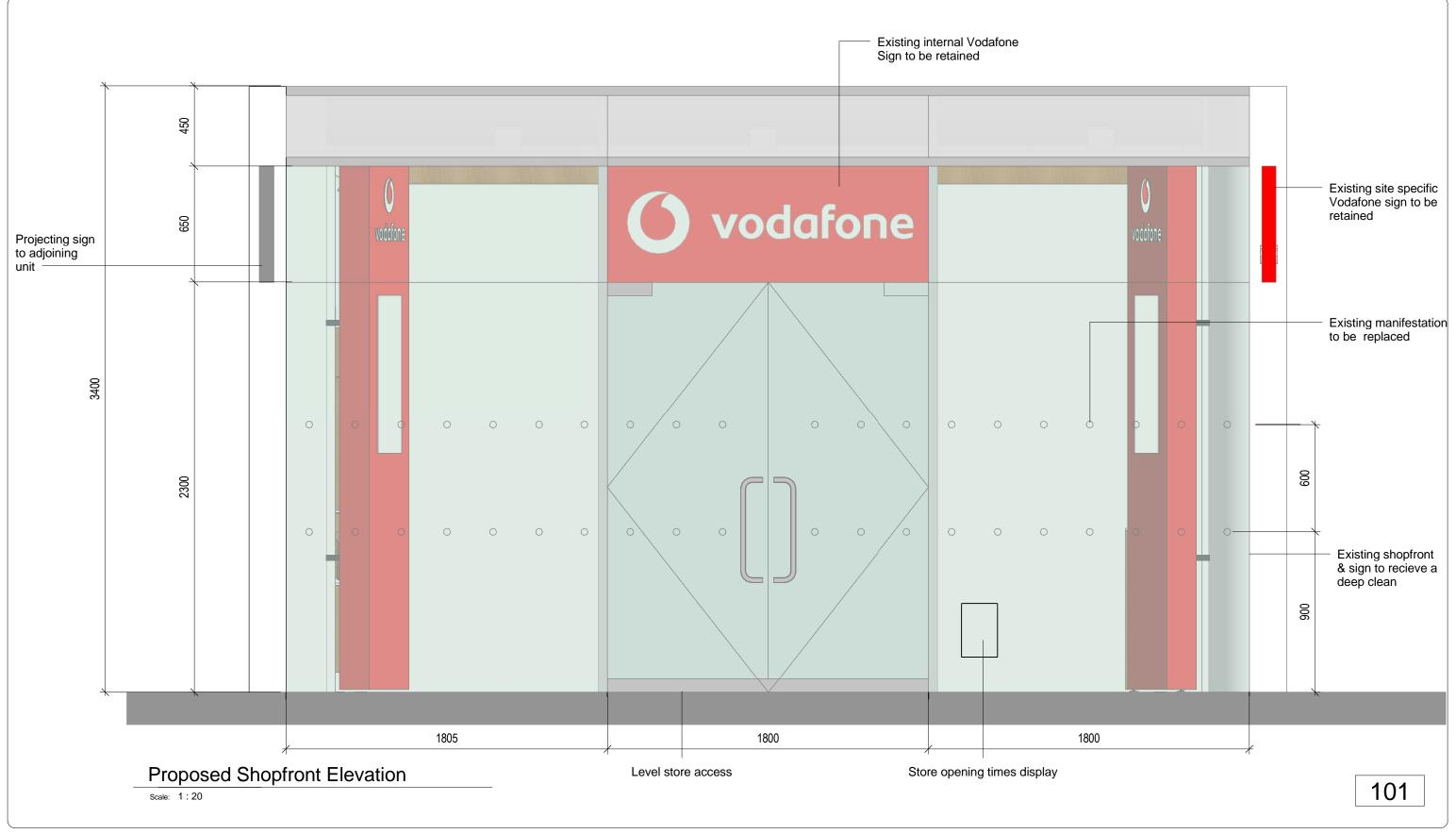
Project HUNTER - REFIT

Status FEASIBILITY

1	Revision	Drawn by	Description	Date	Status	Process	Included
	Α	AH	Feasibility	07/07/2014	DFT	Feasibility	
	В	AH	Feasibility signed off - To Draft	11/07/2014	DFT	Checklist	
1					DFT	Building Reg.	
					BLD	FRS Design	
					BLD	M&E	

This drawing package is to be read in conjunction with all relevant consultants, sub-contractors and specialist drawings.

All dimensions and levels are to be checked on site before any construction begin, any discrepencies are to be reported to the relevant Project Manager.______

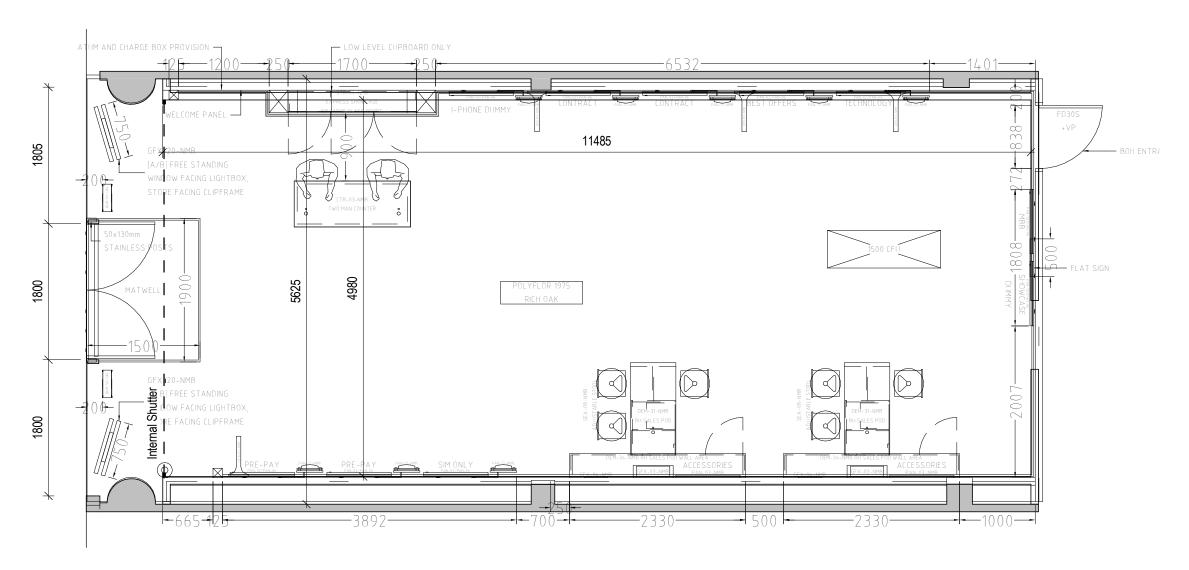


Shop	Bruns	wick						Address), Brunswi	ck Shop	ping Ce	entre, L	ondon	,
Title	Propo	sed Fr	ont Elevati	on					WC1N	1AY					
Drawn	ADW	Date	11.07.14	Rev	В	Status	DFT	Store Code	60125	Format	OSHPC	Scale	1:20	Size	A3

© This drawing is copyright of Vodafone Property

All dimensions are in millimeters
Do not scale from this drawing





Existing Retail Area

Scale: 1:50

© This drawing is copyright of Vodafone Property

Vodafone Property, Voda

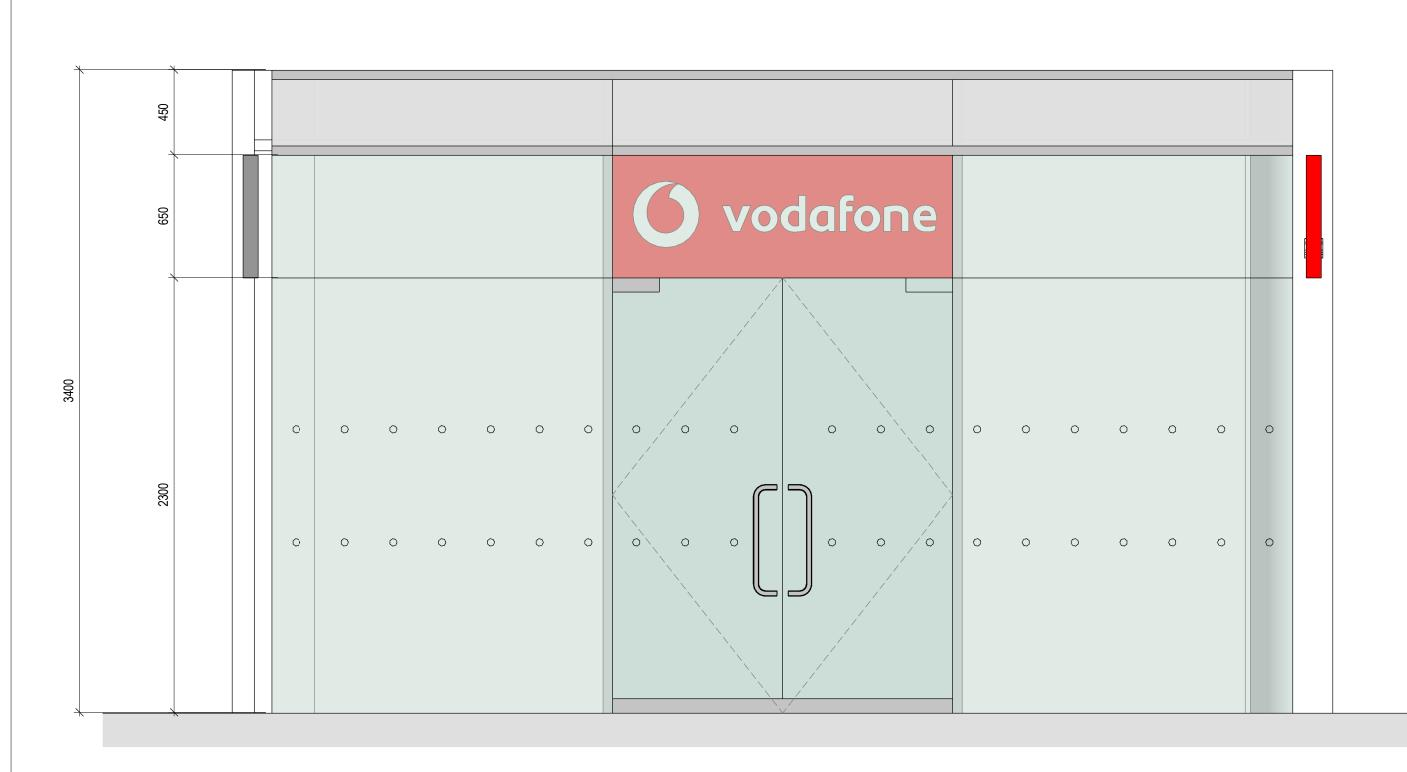
All dimensions are in millimeters Do not scale from this drawing

Vodafone Property, Vodafone House, The Connection, Newbury, Berkshire, RG14 2FN TEL: (0)1635 33251 FAX: (0)1635 31127



102.1

Shop	Brunswick Existing Retail Area ADW Date 11.07.14 Rev B State							Address		, Brunswi	ck Shop	ping Ce	entre, L	ondon	,
Title	Existing Retail Area								WC1N	1AY					
Drawn	ADW	Date	11.07.14	Rev	В	Status	DFT	Store Code	60125	Format	OSHPC	Scale	1:50	Size	A3



Existing Shopfront Elevation

Scale: 1:20

102.2

Shop	Bruns	wick						Address		, Brunswi	ck Shop	ping Ce	ntre, L	ondon	i, (
Title	Existi	ng Sho	pfront Elev	vation					WC1N	1AY					
Drawn	ADW	Date	11.07.14	Rev	В	Status	DFT	Store Code	60125	Format	OSHPC	Scale	1:20	Size	A3

© This drawing is copyright of Vodafone Property All dimensions are in millimeters Do not scale from this drawing



LEGEND		Adjustable down light - 35W in timber Slat ceiling, 20W is suspended ceiling system
		Recessed flush adjustable 20W down light
CEILING	00	Twin adjustable 35W down lights



Surface mounted Compact fluorescent

Surface mounted 3000k perimeter lighting warm white T5 linear fluorescent battens

□ Linear fluorescent - spec tbc

Lighting linear track

E-EXIT

Illuminated Emergency Exit Sign

 \bigcirc E LED Emergency spot light

> Square Luminaire - 600x600 Grid - 'E' denotes integrated emergency pack

V100 ceiling Slat at 150mm centres

Sprinkler position

S Smoke Sensor

(H) Heat Sensor

Speaker

sc Smoke Cloak

Cell Enhancer

□_{IDS} 90° Intruder Detector

Break Glass Detector

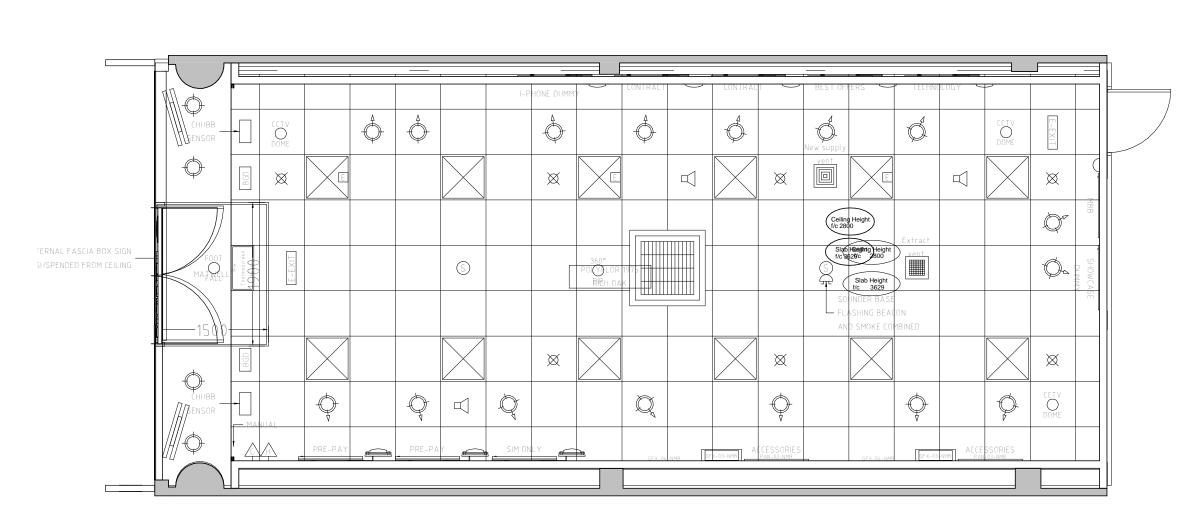
360° Intruder Detector

360° Camera

^{CCTV} 180° Camera

Supply grille

Extract grille



Existing Sales Floor Ceiling Plan

Scale: 1:50

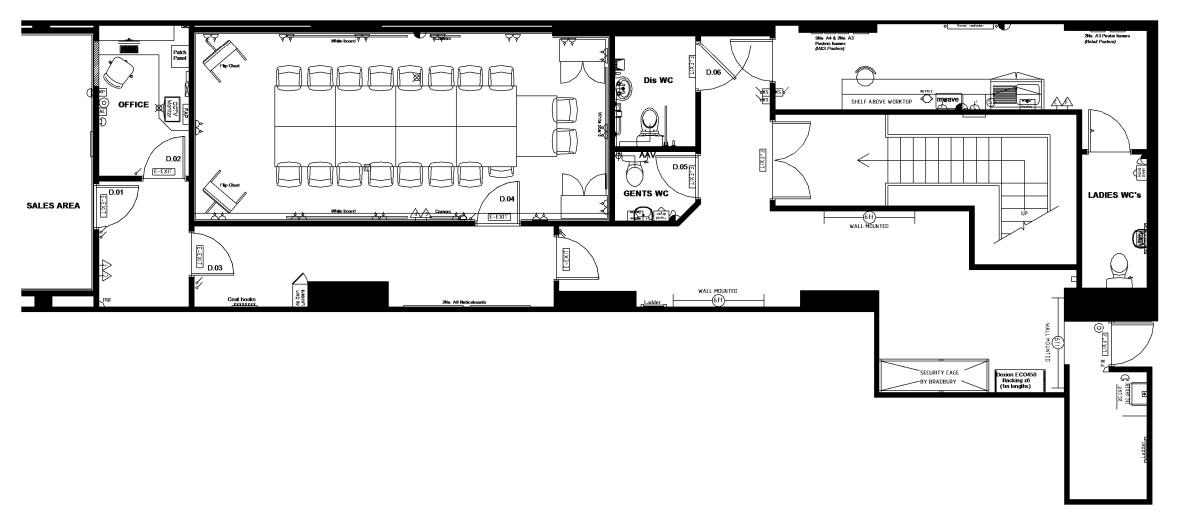
102.3

Shop	Bruns	wick						Address		, Brunswi	ck Shop	ping Ce	entre, Lo	ondon	,
Title	Existi	ng Ceil	ling Plan						WC1N	1AY					
Drawn	ADW	Date	11.07.14	Rev	В	Status	DFT	Store Code	60125	Format	OSHPC	Scale	1:50	Size	A3

© This drawing is copyright of Vodafone Property







Existing Ground Floor BOH GA

Scale: 1:75

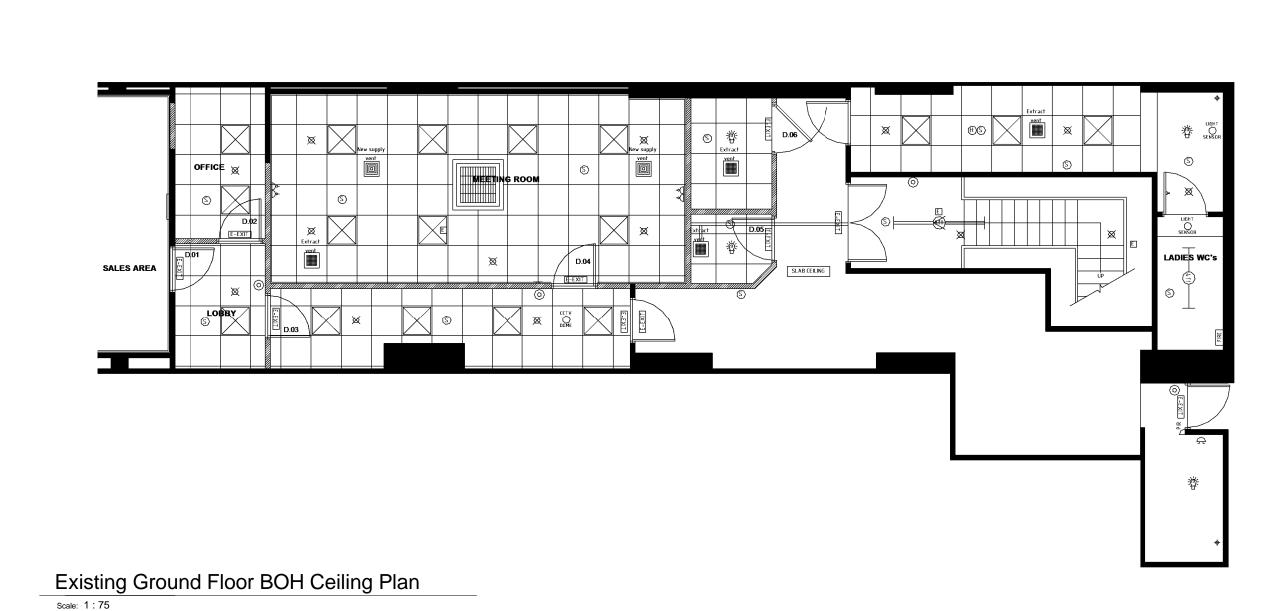
102.4

Shop	Bruns	wick						Address		, Brunswi	ck Shop	ping Ce	entre, Lo	ondon	,
Title	Existi	ng Gro	und Floor	вон (GA				WC1N	1AY					
Drawn	ADW	Date	11.07.14	Rev	В	Status	DFT	Store Code	60125	Format	OSHPC	Scale	1:75	Size	A3

© This drawing is copyright of Vodafone Property All dimensions are in millimeters Do not scale from this drawing



Surface mounted Compact CEILING LEGEND Adjustable down light - 35W Sprinkler position E-EXIT Illuminated Emergency Exit Sign sc Smoke Cloak fluorescent in timber Slat ceiling, 20W in suspended ceiling system ОЕ LED Emergency spot light S Smoke Sensor Cell Enhancer Surface mounted 3000k perimeter lighting warm white T5 linear Recessed flush adjustable 20W down light (H) Heat Sensor 360° Intruder Detector fluorescent battens Square Luminaire - 600x600 Grid - 'E' denotes integrated emergency pack □_{IDS} 90° Intruder Detector □ Linear fluorescent - spec tbc Twin adjustable 35W down lights Break Glass Detector Lighting linear track V100 ceiling Slat at 150mm centres Speaker



102.5

360° Camera

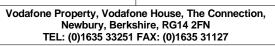
180° Camera

Supply grille

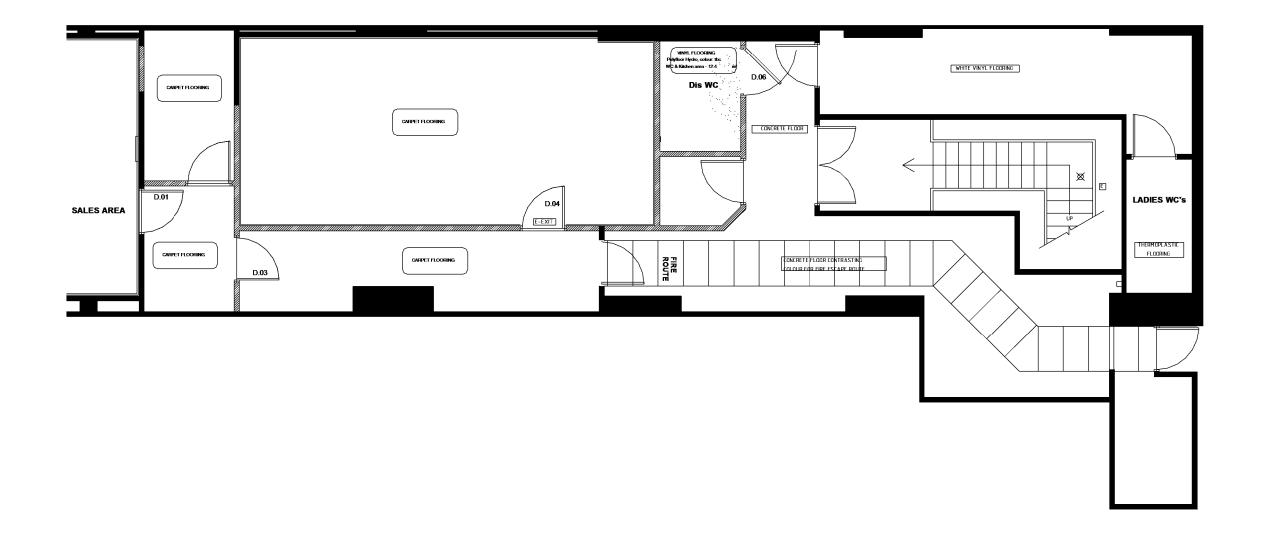
Extract grille

Shop	Bruns	wick						Address		, Brunswi	ck Shop	ping Ce	entre, Lo	ondon	,
Title	Existi	sting Ground Floor BOH Ceiling							WC1N	1AY					
Drawn	ADW	Date	11.07.14	Rev	В	Status	DFT	Store Code	60125	Format	OSHPC	Scale	1:75	Size	A3

© This drawing is copyright of Vodafone Property







Existing Ground Floor Back of House Floor Finishes

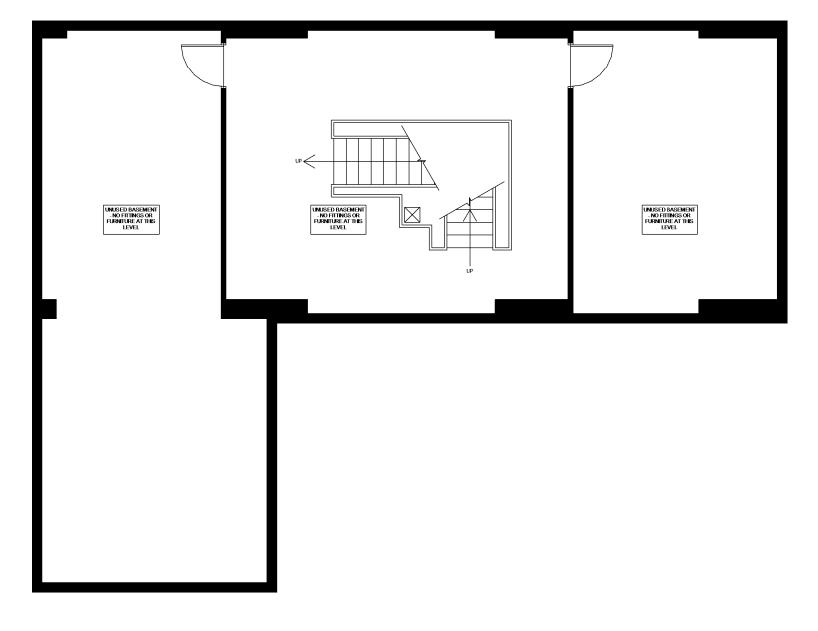
Scale: 1:75

102.6

Shop	Bruns	Inswick sting Ground Floor BOH Floor Finis W Date 11.07.14 Rev B Statu						Address	Unit 20	, Brunswi	ck Shop	ping Ce	entre, Lo	ondon	,
Title	Existi	ng Gro	und Floor	BOH F	Floor	Finishe	S		WC1N	1AY					
Drawn	ADW	Date	11.07.14	Rev	В	Status	DFT	Store Code	60125	Format	OSHPC	Scale	1:75	Size	A3

© This drawing is copyright of Vodafone Property All dimensions are in millimeters Do not scale from this drawing





Existing Basement BOH GA

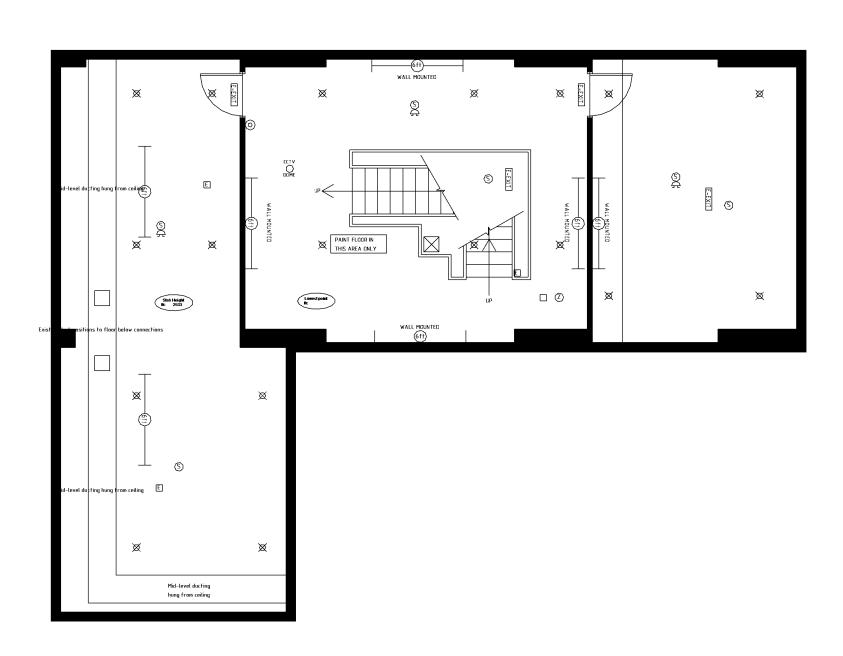
Scale: 1:75

102.7

Shop	Bruns	wick						Address	Unit 20	, Brunswi	ck Shop	ping Ce	ntre, L	ondon	,
Title	Existi	ng Bas	ement BOI	H GA					WC1N	1AY					
Drawn	ADW	Date	11.07.14	Rev	В	Status	DFT	Store Code	60125	Format	OSHPC	Scale	1:75	Size	A3

© This drawing is copyright of Vodafone Property All dimensions are in millimeters Do not scale from this drawing



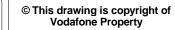


Existing Basement BOH Ceiling Plan

Scale: 1:75

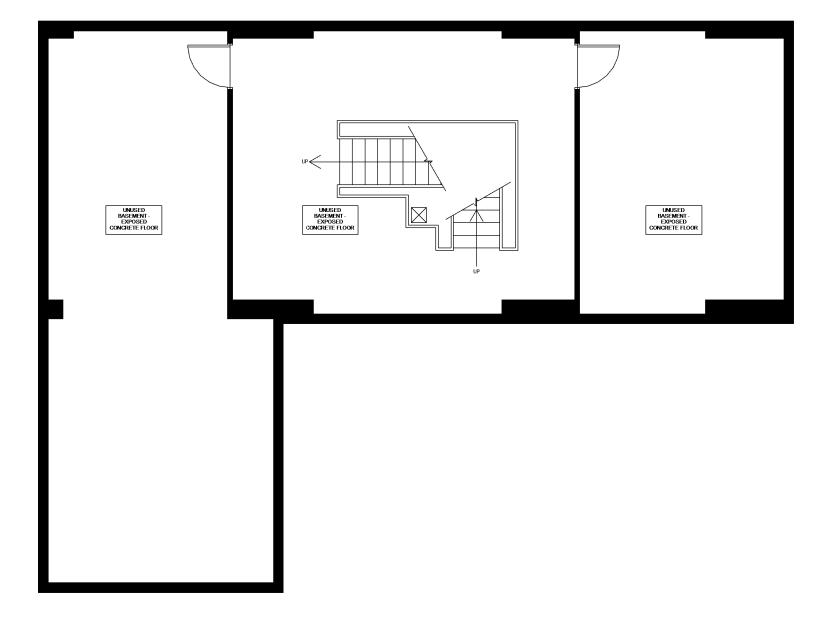
102.8

Shop	Bruns	siting Basement BOH Ceiling						Address		, Brunswi	ck Shop	ping Ce	entre, Lo	ondon	,
Title	Exisiti	Brunswick Exisiting Basement BOH Ceiling							WC1N	1AY					
Drawn	ADW	Date	11.07.14	Rev	В	Status	DFT	Store Code	60125	Format	OSHPC	Scale	1:75	Size	A3



All dimensions are in millimeters
Do not scale from this drawing





Existing Basement BOH Floor Finishes

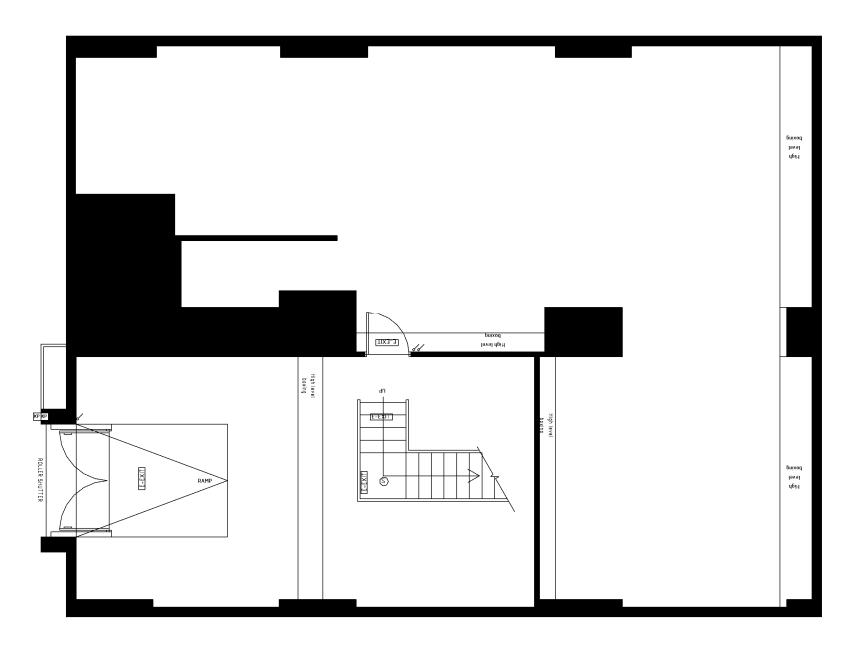
Scale: 1:75

102.9

Shop	op Brunswick tle Existing Basement BOH Floor Finishes wn ADW Date 11.07.14 Rev B Statu							Address	Unit 20	, Brunswi	ck Shop	ping Ce	entre, L	ondon	,
Title	Title Existing Basement BOH Floor Finishes								WC1N	1AY					
Drawn	ADW	Date	11.07.14	Rev	В	Status	DFT	Store Code	60125	Format	OSHPC	Scale	1:75	Size	A3

© This drawing is copyright of Vodafone Property All dimensions are in millimeters Do not scale from this drawing





Existing First Floor BOH GA Plan

Scale: 1:75

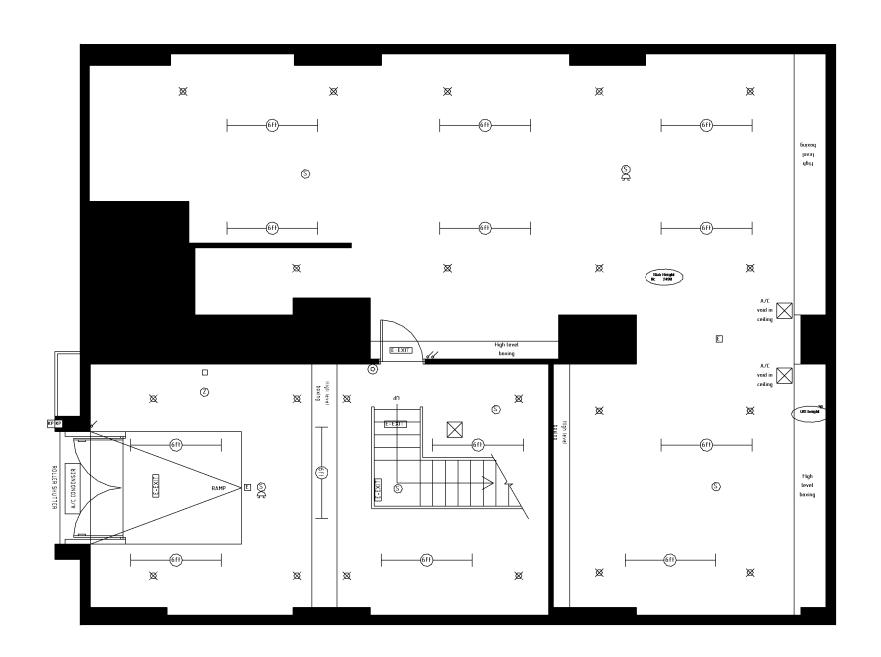
102.10

Shop	Bruns	wick						Address		, Brunswi	ck Shop	ping Ce	entre, L	ondon	,
Title	Exisit	ng Firs	t FLoor BC)H GA					WC1N	1AY					
Drawn	ADW Date 11.07.14 Rev B Status DF							Store Code	60125	Format	OSHPC	Scale	1:75	Size	A3

© This drawing is copyright of Vodafone Property

All dimensions are in millimeters Do not scale from this drawing





Existing First Floor BOH Ceiling Plan

Scale: 1:75

102.11

360° Camera

180° Camera

Supply grille

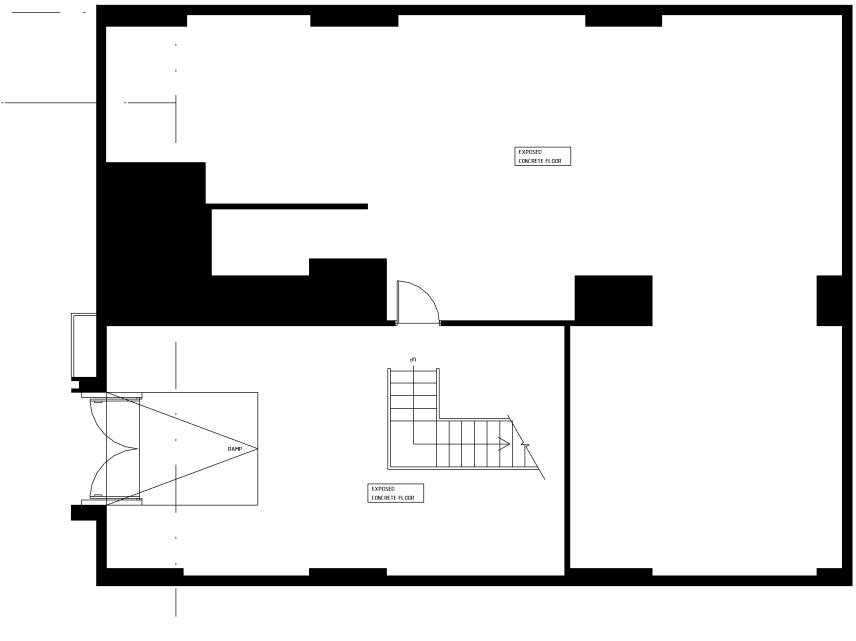
Extract grille

Shop	Bruns	wick						Address		•	ck Shop	ping Ce	ng Centre, London,		
Title	Existi	ng Firs	t Floor BO	H Ceil	ing				WC1N	1AY					
Drawn	ADW	ADW Date 11.07.14 Rev B Status DF						Store Code	60125	Format	OSHPC	Scale	1:75	Size	A3

© This drawing is copyright of Vodafone Property

All dimensions are in millimeters
Do not scale from this drawing





Existing First Floor BOH Floor Finishes

Scale: 1:75

102.12

Shop	Bruns	wick					Address		, Brunswi	ck Shop	ping Ce	ntre, L	ondon	,
Title	Existi	ng Firs	t Floor BO	H Floor Fi	nishes			WC1N 1AY						
Drawn	ADW Date 11.07.14 Rev Status DF1						Store Code	60125	Format	OSHPC	Scale	1:75	Size	A3

© This drawing is copyright of Vodafone Property All dimensions are in millimeters Do not scale from this drawing



Floors	Sales	Back of House	Other Areas	Void / Fallow
Ground floor	69.6m ² / 749ft ²			
Ground floor		112.5m ² / 1210ft ²		
Basement -1		103.7m ² / 1116ft ²		
Basement -2		115m² / 1237ft²		
Total	400 8m ² / 4314ft ²			

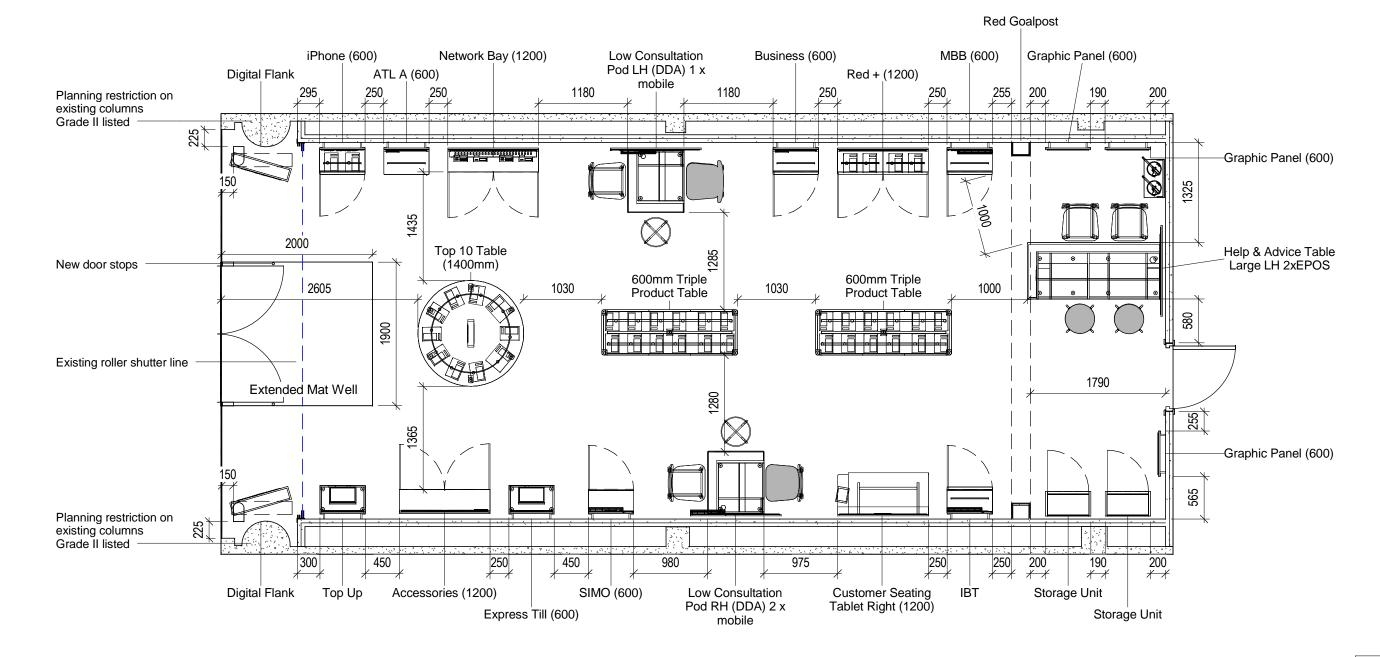
	Total Tills	Single Fixed	Mobile	ATUM	IBT	Head Count	Spec	Security Status
Retail Information	6	2	4	1	1	4	Full	G



Sales Area GA - Worklist:

- Decorate walls with RAL 9010 Eggshell finish
- Wall Construction lining of plywood & plasterboard to shop perimeter
- New wall to Back of House to be 1/2 hour fire rated construction up to underside of structural slab
- All wall materials shall comply with class 1 surface spread of flame
- 119mm bullnose profile skirting white foil wrapped MDF
- New Sales doors & frames c/w intumescent strips with smoke seals
- Sales doors laminated to RAL 9010 with Vision panel

- Both architraves and leading edges of Sales doors are to be painted white- All fire doors should meet current building regulations (i.e. smoke seals, vision panels, door closer, etc) and be fitted with 'Fire door Keep Shut' signs
- All doors on escape routes fitted with digi-lock devices to fail safe open in the event of fire alarm activation
- Sales floor furniture, ceiling slats, wall rail and MTI security system supplied by Vodafone Global
- New wireless installation for Panic alarms to be installed
- Ensure adequate heating, cooling and ventilation to comply with latest Building Regs
- Hearing Loop and signage to be located on low level Consultation table and 1No. Tech Zone position
- Aluminium rounded corner protection installed to all exposed corners finished in white powder-coat
- Existing Disabled WC to be retained
- Sinks in WC areas to have mirror and shelf over
- All toilet doors to have single coat hook to inside face at 1050mm AFFL
- Emergency light strobe fitted to each WC location
- Perspex sheet installed to wall below hand dryer locations



Proposed Sales Floor Layout

Scale: 1:50

Shop	Bruns	wick						Address		, Brunswi	ck Shop	ping Ce	entre, L	ondon	i, (
Title	Propo	sed Sa	ales Floor						WC1N	1AY					
Drawn	AH	Date	11.07.14	Rev	В	Status	DFT	Store Code	60125	Format	OSHPC	Scale	1:50	Size	A3

© This drawing is copyright of **Vodafone Property**

All dimensions are in millimeters Do not scale from this drawing

Vodafone Property, Vodafone House, The Connection, Newbury, Berkshire, RG14 2FN TEL: (0)1635 33251 FAX: (0)1635 31127



103

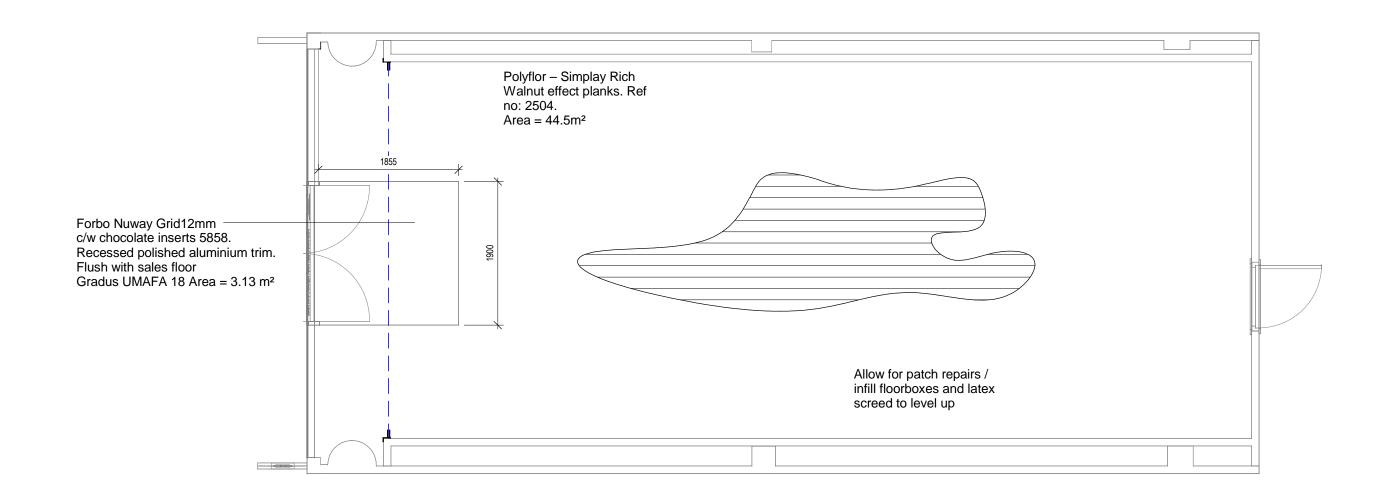
G	Floors	VInyl Planks	Carpet	Thermoplastic	Retain Exiting
Ž					
Χ					
8					
Ä					

(
	5	
	4	2
)
	7	5
	7	2
	ш	ш

Έ		
X		

Sales Are Flooring

- MC to check floor is level and even and in a suitable condition to accept new floor
- Mat well edge trim to be stainless steel



Proposed Floor Finishes Layout

Scale: 1:50

104

Shop	Bruns	wick						Address), Brunswi	ck Shop	ping Ce	ntre, L	ondon	,
Title	Propo	sed Fl	oor Finishe	es Lay	out				WC1N	1AY					
Drawn	AH	AH Date 11.07.14 Rev B Status DF						Store Code	60125	Format	OSHPC	Scale	1:50	Size	A3

© This drawing is copyright of Vodafone Property

All dimensions are in millimeters Do not scale from this drawing



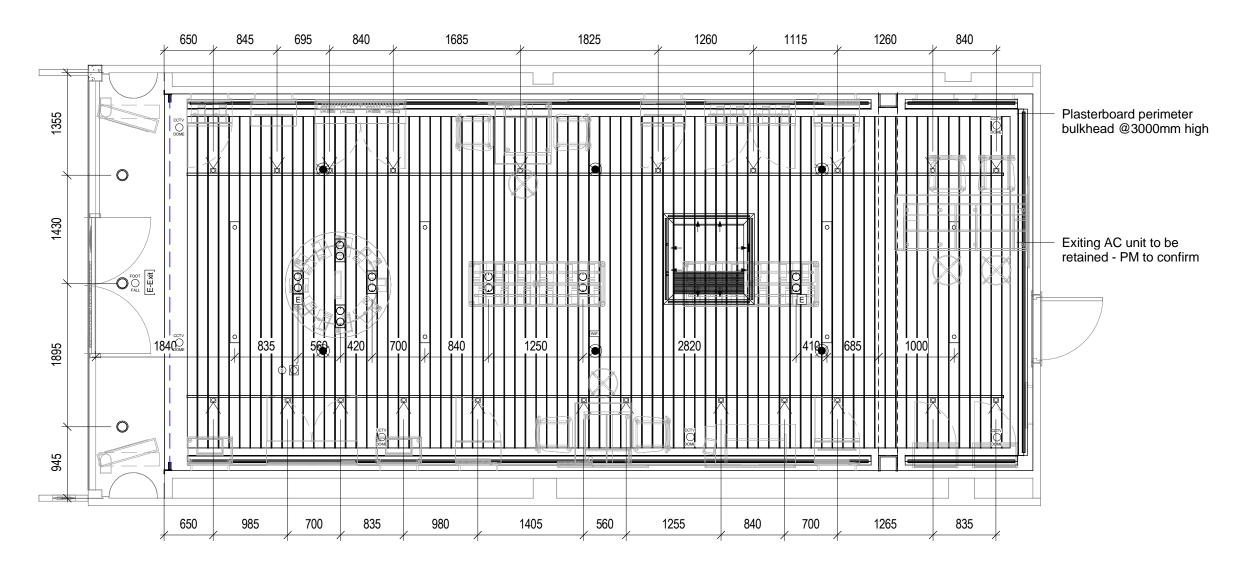
GEND	Image: section of the content of the	Adjustable down light - 35W in timber Slat ceiling, 20W in	\boxtimes	Surface mounted Compact fluorescent	E-EXIT	Illuminated Emergency Exit Sign	\odot	Sprinkler position	SC Smoke Cloak	CCTV 360° Camera
EG	\downarrow	suspended ceiling system		Surface mounted 3000k perimeter	○E	LED Emergency spot light	\bigcirc	Smoke Sensor	CE Cell Enhancer	^{CCTV} 180° Camera
NG LI		Recessed flush adjustable 20W down light		☐ lighting warm white T5 linear fluorescent battens		Square Luminaire - 600x600 Grid - 'E'	(H)	Heat Sensor	360° Intruder Detector	Supply grille
		Twin adjustable 35W	0 0	Linear fluorescent - spec tbc		denotes integrated emergency pack	\bigcap	Ceiling Sounder	D _{IDS} 90° Intruder Detector	Extract grille
CEIL	$\bigcirc\bigcirc$	down lights		Lighting linear track		V100 ceiling Slat at 150mm centres		Speaker	Break Glass Detector	

Sales Area Ceiling - Worklist:

- New Hunter Douglas metal open vertical slat ceiling 100mm deep slats at 150mm centres to be installed as per manufacturers details finishing 275mm from wall face
- Bulkhead, soffit & cable trays etc above ceiling slats to be decorated matt black ensure all information sticker or plaques on any HVAC/service equipment is masked out before spray painted
- New exit signs to be illuminated hanging fin type

- New CCTV/PIR's positions shown are indicative only, to be approved by Vodafone Security and specialist contractor
- New / updated HVAC PM to advise
- Data cable for WiFi to be installed in ceiling void, as per location provided on survey
- Light fittings with 'E' denotes Emergency light pack fitted

- All emergency lighting to be designed and installed in accordance with BS 5266:1:2011
- Fire exit signage design and installation must conform to BS 5499:1:2002
- Fire detection and alram system to be designed in accordance with BS 5839:1:2013 and installed by approved contractor
- Installation and test certificates to be provided by NICEIC approved electrical contractor upon completion



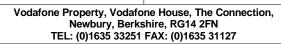
Proposed Sales Floor Ceiling Plan

Scale: 1:50

105

Shop	Bruns	wick						Address		, Brunswi	ck Shop	ping Ce	entre, L	ondon	,
Title	Propo	sed Ce	eiling Plan						WC1N	1AY					
Drawn	AH Date 11.07.14 Rev B Status DF						DFT	Store Code	60125	Format	OSHPC	Scale	1:50	Size	A3

© This drawing is copyright of Vodafone Property





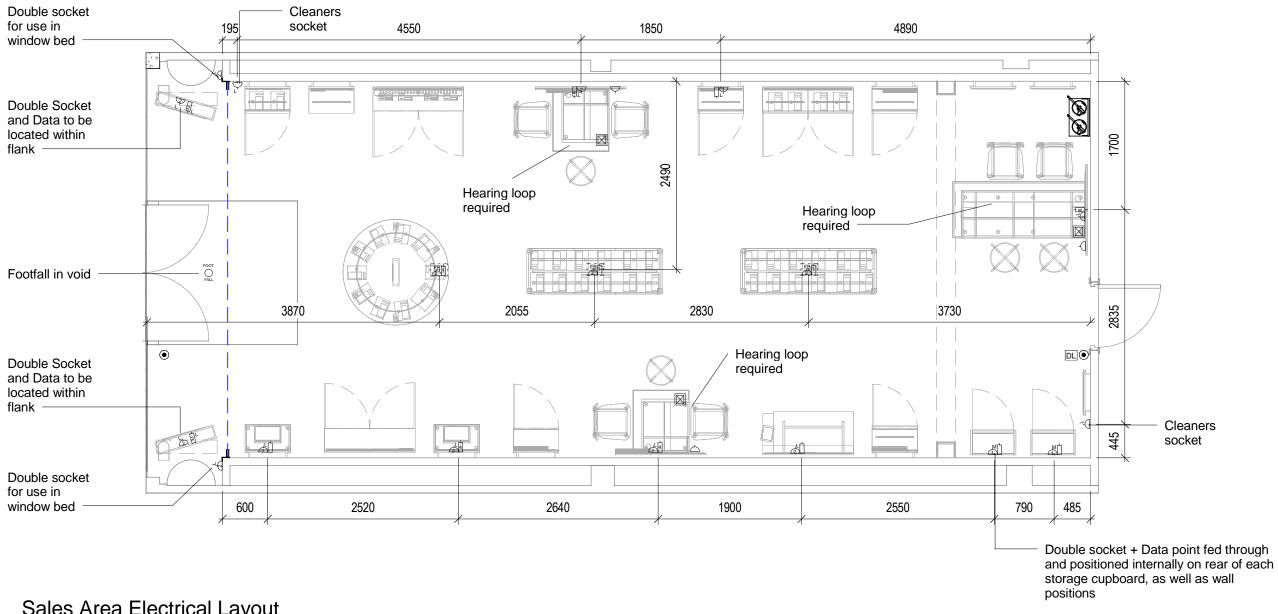
CTRIC LEGEND	Single Switched Socket Outlet Twin Switched Socket Outlet Fused Spur Fused Switched Spur	Socket w/ Mounting Height: F = Floor Recessed L = Low Level +500 AFFL M = Mid Level +1300 AFFL W = Above Worktop +150mm H = High Level - underside of visplay bar V = Ceiling Void (above slat height)	Single CAT6 Data Outlet Quadruple CAT6 Data Outlet Single Phone Point Double Phone Point	 Break Glass Call Point Panic Button (wireless) Local Distribution Board AC Air Conditioning Panel 	SCRTY Security Panel DL Digi-lock KS Keyswitch Commando Socket Outlet	Alarm Pull Switch WIFI High level WiFi enhancer
ELECT	Fused Switched Spur Floor box with contents indicated	V = Ceiling Void (above slat height) Emergency light strobe	Double Phone Point Typical Light Switch	AC Air Conditioning Panel FIRE Fire Alarm Panel	Geen Break Glass Call Point (door release)	

CONTRACTOR TO ENSURE THAT INDICATED MINIMUM ELECTRICAL REQUIREMENTS ARE MET IN BACK OF HOUSE AREA. PROVISIONS TO BE LOCATED APPROPRIATELY IN RELATION TO SUPPLIED EQUIPMENT. ELECTRICS TO BE LABELLED FOR PURPOSE.

All electrical installation works to be carried out by a competent electrical engineer to comply with the latest NICEIC & IEE regulations. Test certificates must be provided upon completion and forwarded to Building Standards Authority.

NOTE: All high level above ceiling spurs/sockets + data points to be finished with black face plates.

Hearing loops to be fitted to Low Consultation desk positions and Help&Advice counter & Tech team tables



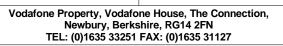
Sales Area Electrical Layout

Scale: 1:50

106

Shop	Bruns	swick						Address		, Brunswi	ck Shop	ping Ce	entre, Lo	ondon) [
Title	Sales	Area E	lectrical La	ayout					WC1N	1AY					
Drawn	AH	Date	11.07.14	Rev	В	Status	DFT	Store Code	60125	Format	OSHPC	Scale	1:50	Size	A3

© This drawing is copyright of Vodafone Property





2 part component = wall fixing rail + outer profile WALL RAIL Overall depth of both components when installed = 61mm bottom of wall fixing bracket = +1829mm

- Fixing position of wall fixing bracket = +1860mm

Proposed Wall Rail Layout

Scale: 1:50

- Each straight run of live wall rail requires 2 power cables at 50mm from left hand first connecton non powered (D/E) to powered rail (A/B/C). 1 for the power to the wall modules, 1 for LED lightning & 1 x data.

- Data cable to run along top of wall rail. To be confirmed by local team.

- Height of power supply (by local team) = +1860mm to horizontal centre line (CL).

- Power supply (by local team) will be covered by wall

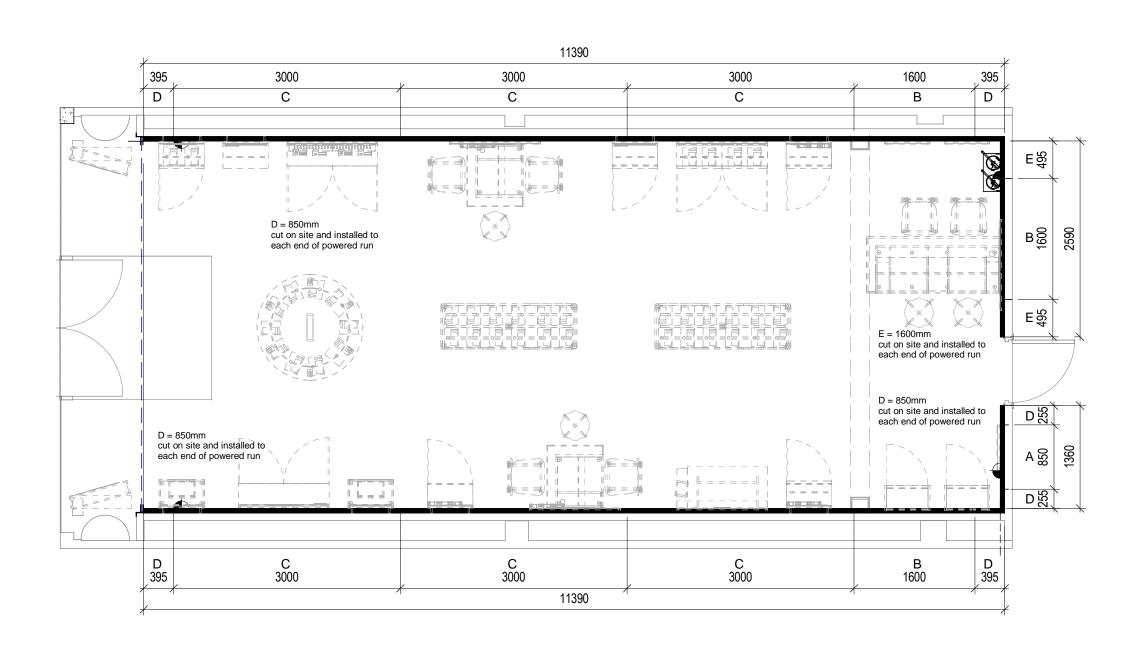
Α KEY В С

Powered Profile incl. connectors = 850mm Powered Profile incl. connectors = 1600mm Powered Profile incl. connectors = 3000mm D Е F

incl. connectors = 850mm (to be cut on site) Non Powered Profile incl. connectors = 1600mm (to be cut on site) Non Powered Profile

incl. connectors = 3000mm (to be cut on site)

Non Powered Profile



© This drawing is copyright of Vodafone Property

All dimensions are in millimeters Do not scale from this drawing

Vodafone Property, Vodafone House, The Connection, Newbury, Berkshire, RG14 2FN TEL: (0)1635 33251 FAX: (0)1635 31127



107

Shop	Bruns	wick						Address		, Brunswi	ck Shop	ping Ce	entre, L	ondon	,
Title	Propo	sed W	all Rail La	yout					WC1N	1AY					
Drawn	Title Proposed Wall Rail Layout Drawn AH Date 11.07.14 Rev B Status D							Store Code	60125	Format	OSHPC	Scale	1:50	Size	A3

GRAPHICS LEGEND

Handsets & Accessories - 2x Headers (PAYG)

Head B + E

ATUM -**600 SEMI O**

Connect at Home -1200 SEMI D

Tariff Module (SIMO) -600 SEMI H Hero

(Feature A) -Priority 1 FEAT A

(Business) -600 SEMI F

(iPad) -600 SEMI N (MBB) -**600 SEMI M**

(Vendor) -600 SEMI L 600mm Storage Unit -**600 SEMI T** 600 SEMI U

600 SEMI V

600mm Graphic -**600 SEMI Q 600 SEMI R**

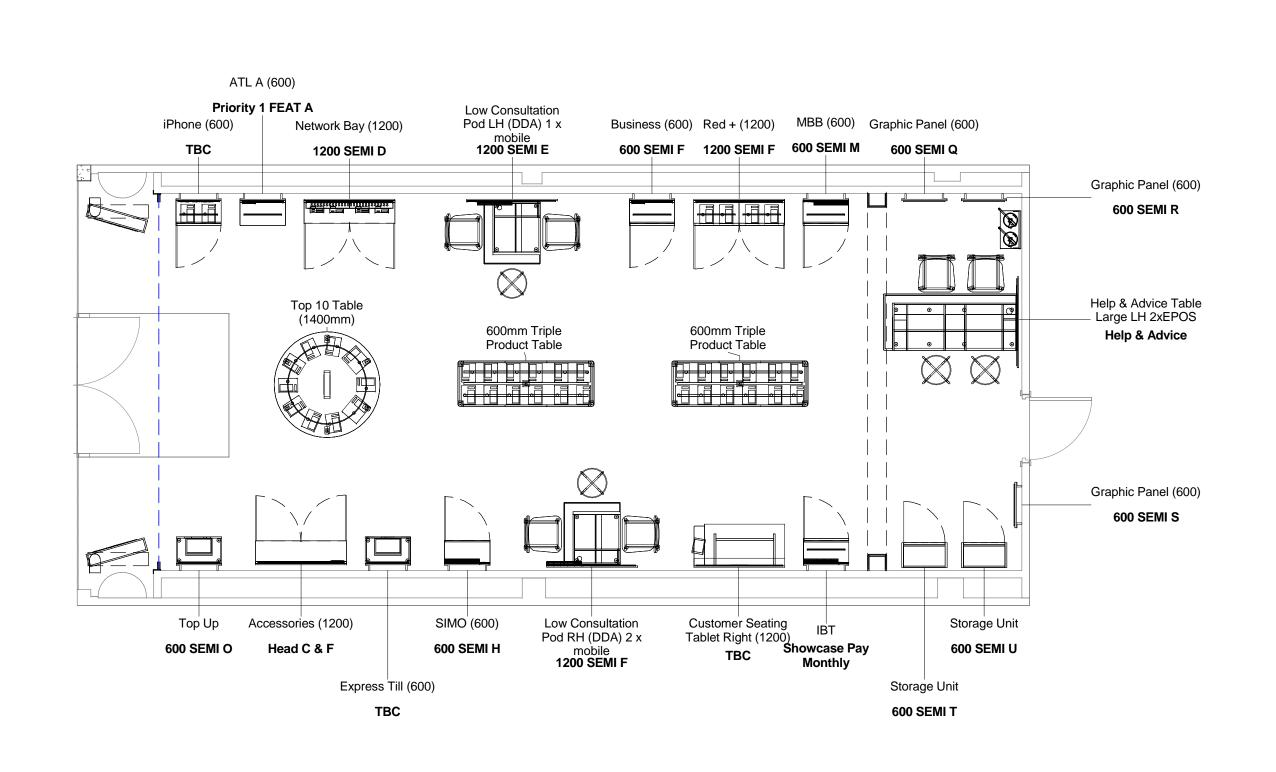
600 SEMI S

Meet the Team -600 SEMI B Help & Advice Table - Help & Advice

Tech Table -**Tech Team**

Accessories (1200) -Head C + F

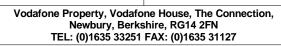
(600) -Head C



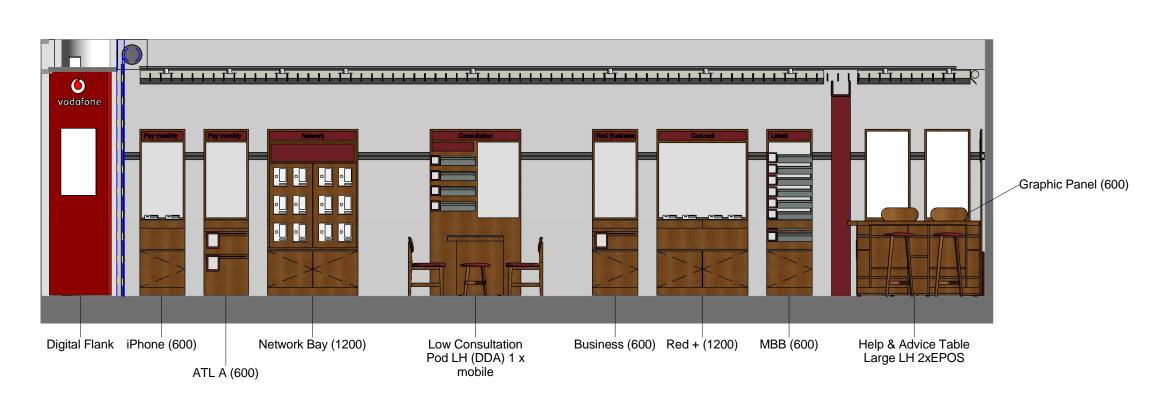
108

Shop	Bruns	osed Graphic Location Layout Date 11.07.14 Rev B Status						Address		, Brunswi	ck Shop	ping Ce	entre, L	ondon	,
Title	Propo	sed Gr	aphic Loc	ation L	ayo	ut			WC1N	1AY					
Drawn	AH	Date	11.07.14	Rev	В	Status	DFT	Store Code	60125	Format	OSHPC	Scale	1:50	Size	A3

© This drawing is copyright of Vodafone Property



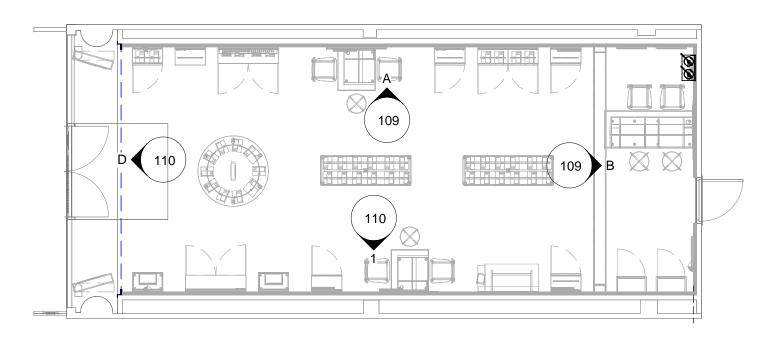




Elevation A

Scale: 1:50





Elevation References Plan

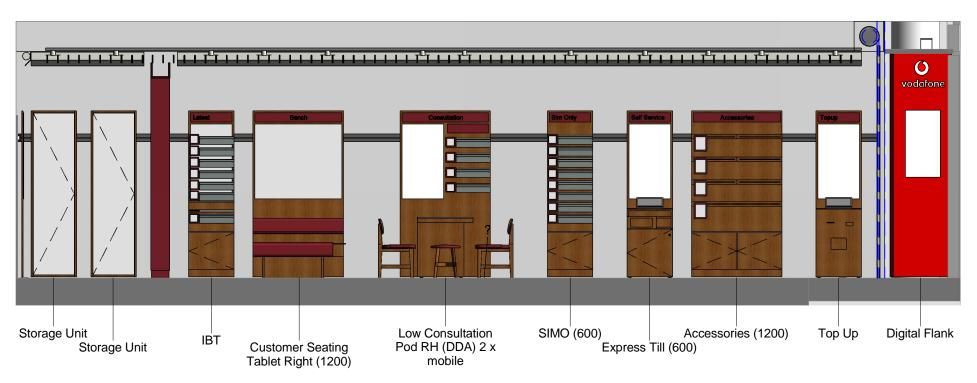
Scale: 1:75

109

Shop	Bruns	wick						Address		, Brunswi	ck Shop	ping Ce	entre, L	ondon	,
Title	Intern	al Elev	ations She	et 1					WC1N	1AY					
Drawn	AH	Date	11.07.14	Rev	В	Status	DFT	Store Code	60125	Format	OSHPC	Scale	As	Size	A3
	•												indicat	ed	

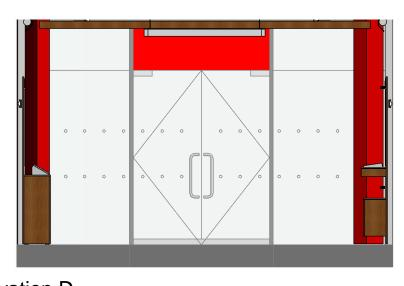
© This drawing is copyright of Vodafone Property All dimensions are in millimeters Do not scale from this drawing





Elevation C

Scale: 1:50



Elevation D

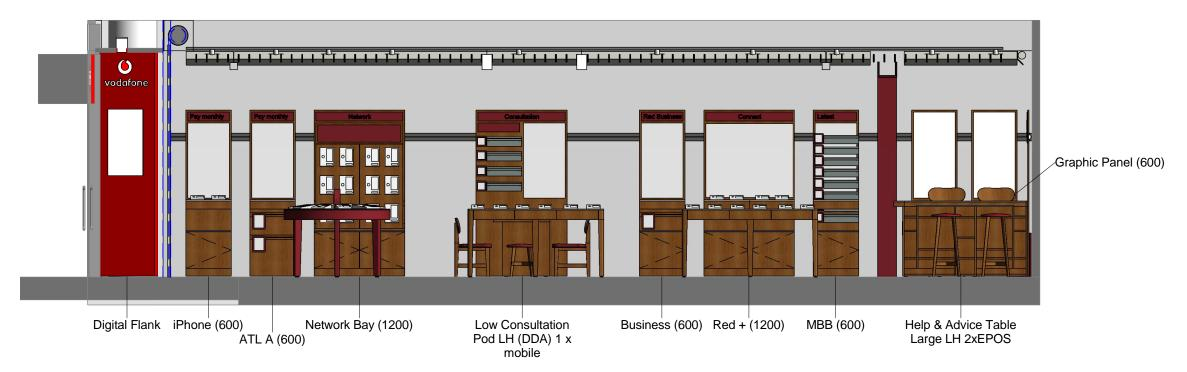
Scale: 1:50

110

Shop	Bruns	wick						Address		, Brunswi	ck Shop	ping Ce	entre, Lo	ondon	,
Title	Intern	al Elev	ations She	et 2					WC1N	1AY					
Drawn	AH	Date	11.07.14	Rev	В	Status	DFT	Store Code	60125	Format	OSHPC	Scale	1:50	Size	A3

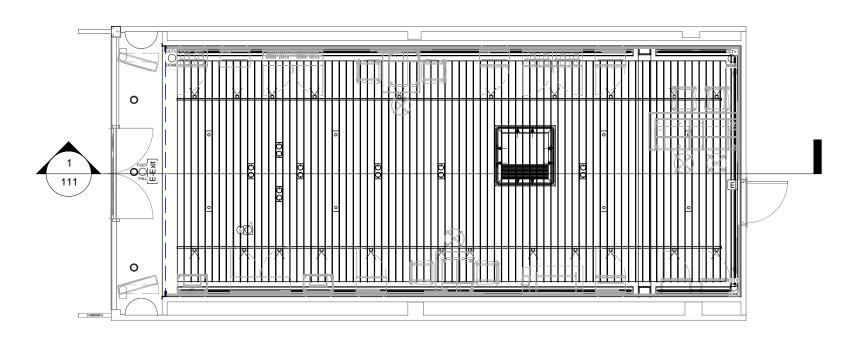
© This drawing is copyright of Vodafone Property All dimensions are in millimeters Do not scale from this drawing





Section 1

Scale: 1:50



Section Reference Plan

Scale: 1:75

Shop Brunsw	vick				Address), Brunswi	ck Shop	ping Ce	entre, L	ondon	, <u> </u>
Title Propos	ed Section					WC1N	1AY					
Drawn AH	Date 11.07.14	Rev B	Status	DFT	Store Code	60125	Format	OSHPC	Scale	As	Size	A3

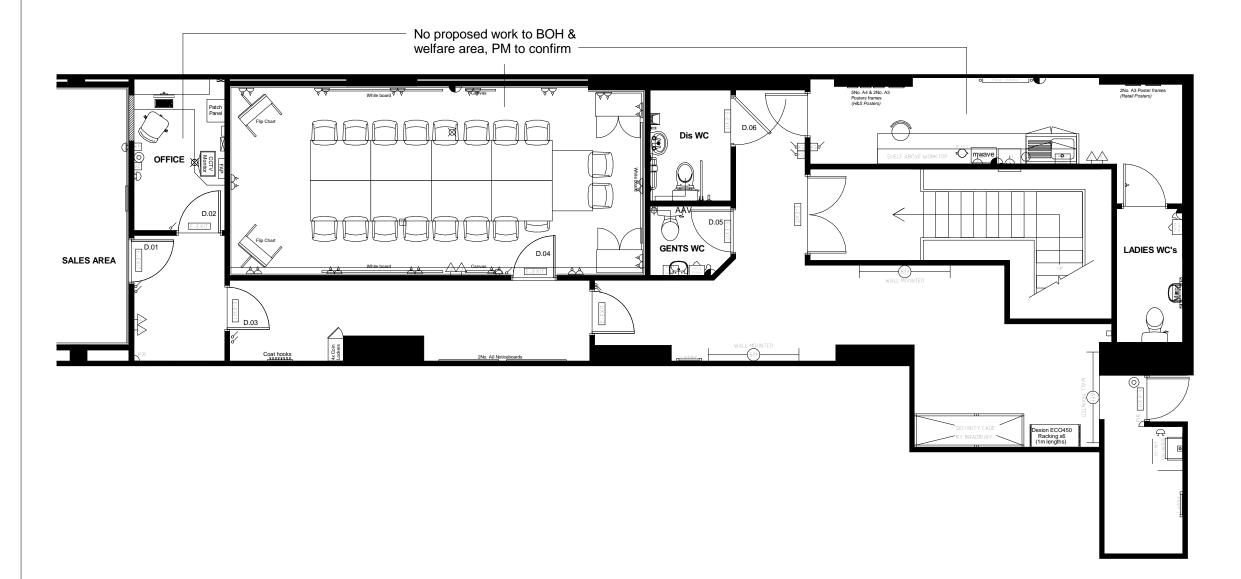
© This drawing is copyright of Vodafone Property All dimensions are in millimeters Do not scale from this drawing

Vodafone Property, Vodafone House, The Connection, Newbury, Berkshire, RG14 2FN TEL: (0)1635 33251 FAX: (0)1635 31127



111

indicated



BOH works to be confirmed by the PM including picking up damaged/broken/not fit for purpose equipment to be replaced.
PM to advise what can be reused with in BOH

refurbishments.

PM to advise on BOH redecoration & quality of existing finishes i.e floor & ceiling.

BOH Equipment List new/replacement.

General Area

- 2 No A3 Retail Poster Frames
- 5 No A4 & 2No A3 Health & Safety frames
- 1No set of new Coat Hooks
- 1 No New Clock
- 2 No A2 Notice Boards
- 1 No Cleaners Cupboard
- Mirror
- Bins
- BOH graphics

Managers Office

- 1 No POS Unit
- 1 No Managers Desk & Units.
- Shredder
- Bin
- Pedestal

Toilets

- 1No Toilet Roll Dispenser 1No Liquid Soap Dispenser 1 No Coat hook (per toilet door)
- Sanitary bin

Proposed Ground Floor BOH GA

Scale: 1:75

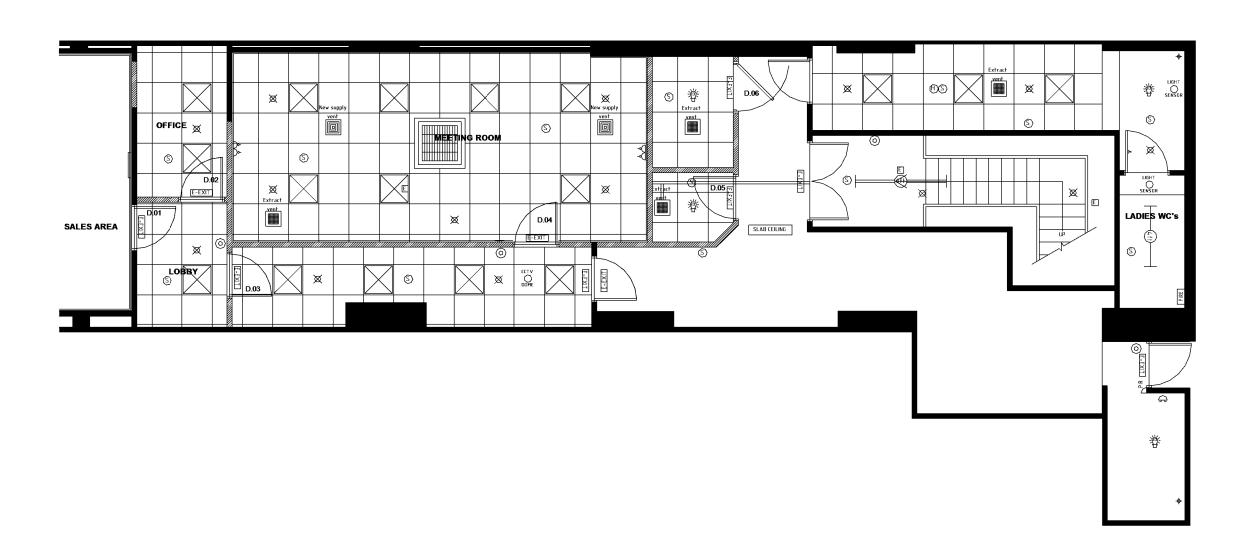
112.1

Shop	Bruns	wick						Address		, Brunswi	ck Shop	ping Ce	entre, L	ondon	,
Title	Propo	sed Gr	ound Floo	r BOH	GA				WC1N	1AY					
Drawn	AH	Date	11.07.14	Rev	В	Status	DFT	Store Code	60125	Format	OSHPC	Scale	1:75	Size	A3

© This drawing is copyright of Vodafone Property

All dimensions are in millimeters Do not scale from this drawing





Proposed Ground Floor BOH Ceiling Plan

Scale: 1:75

112.2

360° Camera

180° Camera

Supply grille

Extract grille

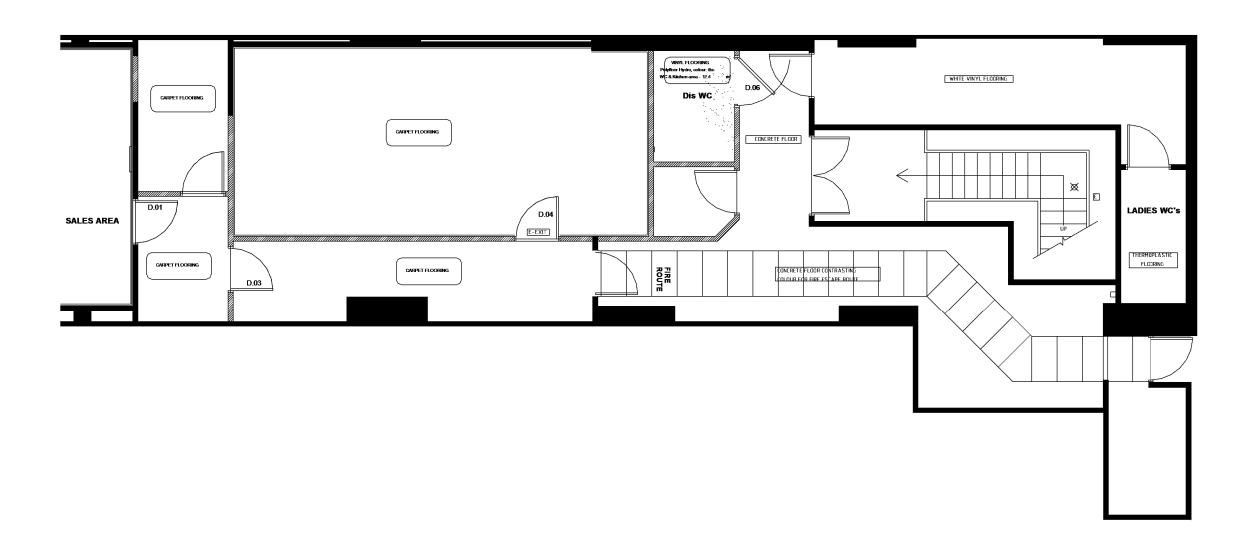
Shop	Bruns	wick						Address		, Brunswi	ck Shop	ping Ce	entre, Lo	ondon	,
Title	Propo	sed Gr	ound Floo	r BOH	Cei	ling Plan)		WC1N	1AY					
Drawn	AH	Date	11.07.14	Rev	В	Status	DFT	Store Code	60125	Format	OSHPC	Scale	1:75	Size	A3

© This drawing is copyright of Vodafone Property

All dimensions are in millimeters
Do not scale from this drawing



S N	Floors	VInyl Planks Carpe	et Thermoplastic	Retain Exiting	Σ	
ORI						(EVI)
FF					<u>~</u>	



Proposed Ground Floor Floor Finishes

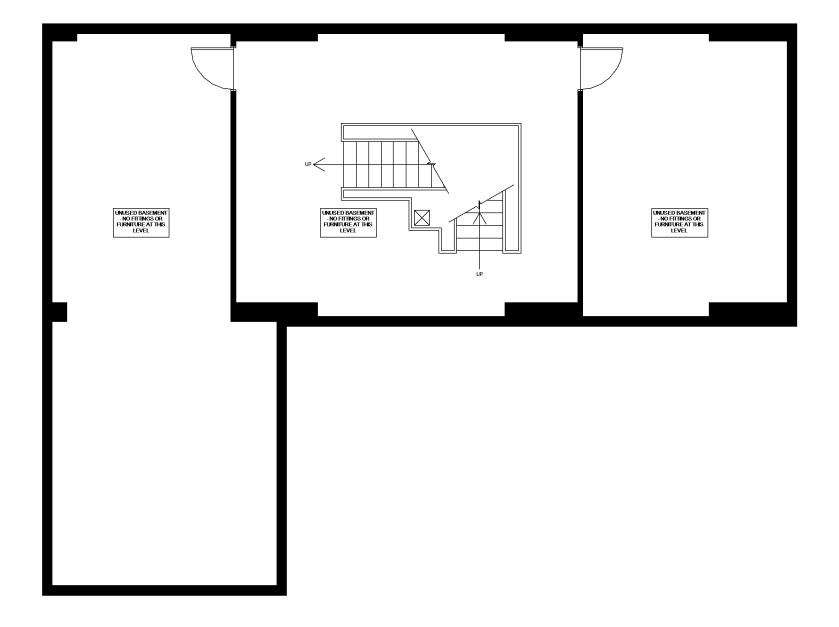
Scale: 1:75

112.3

Shop	Bruns	osed Ground Floor Floor Finishes						Address		, Brunswi	ck Shop	ping Ce	entre, Lo	ondon	,
Title	Propo	pposed Ground Floor Floor Finishes							WC1N	1AY					
Drawn	AH	Date	11.07.14	Rev	В	Status	DFT	Store Code	60125	Format	OSHPC	Scale	1:75	Size	A3

© This drawing is copyright of Vodafone Property All dimensions are in millimeters Do not scale from this drawing





Proposed Basement BOH GA

Scale: 1:75

112.4

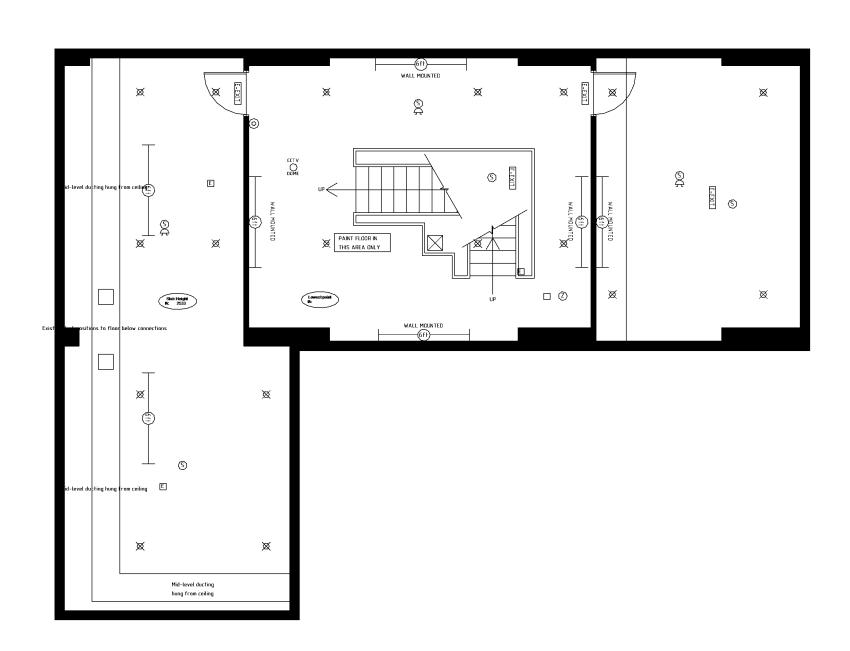
Shop	Bruns	wick						Address		, Brunswi	ck Shop	ping Ce	entre, L	ondon	,
Title	Propo	sed Ba	asement B0	OH GA	1				WC1N	1AY					
Drawn	AH	Date	11.07.14	Rev	В	Status	DFT	Store Code	60125	Format	OSHPC	Scale	1:75	Size	A3

© This drawing is copyright of Vodafone Property All dimensions are in millimeters Do not scale from this drawing



Lighting linear track

360° Camera sc Smoke Cloak Cell Enhancer 180° Camera 360° Intruder Detector Supply grille □_{IDS} 90° Intruder Detector Extract grille Break Glass Detector V100 ceiling Slat at 150mm centres Speaker



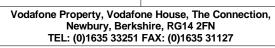
Proposed Basement BOH Ceiling Plan

Scale: 1:75

112.5

Shop Bruns	wick						Address		, Brunswi	ck Shop	ping Ce	entre, L	ondon	,
Title Propo	Plan		WC1N	1AY										
Drawn AH	Date	11.07.14	Rev	В	Status	DFT	Store Code	60125	Format	OSHPC	Scale	1:75	Size	A3

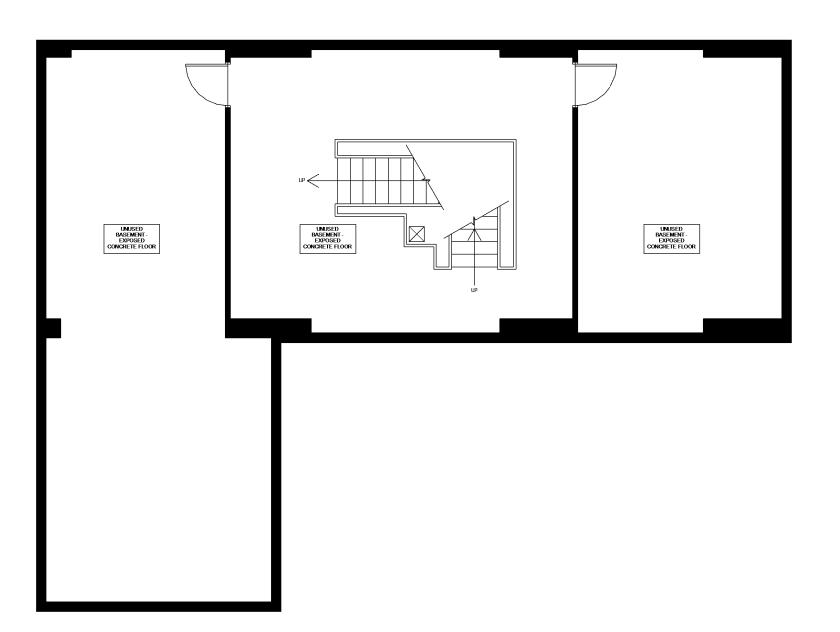
© This drawing is copyright of Vodafone Property





Ö	Floors	VInyl Planks	Carpet	Thermoplastic	Retain Exiting	
Ž						∏∑
R						
ŏ						
ద						



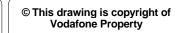


Proposed Basement BOH Floor Finishes

Scale: 1:75

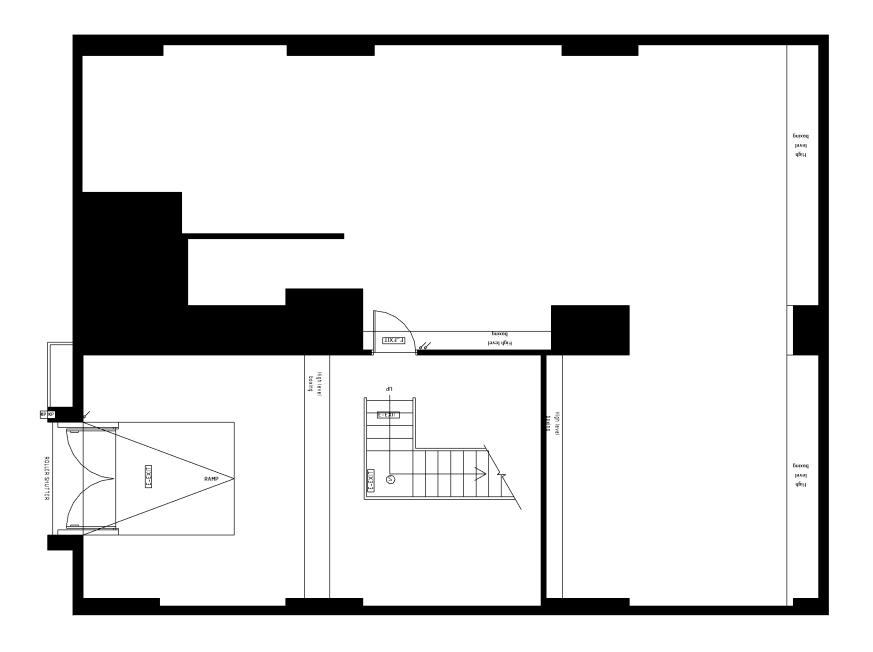
112.6

Shop	Bruns	wick						Address		, Brunswi	ck Shop	ping Ce	ntre, L	ondon	,
Title	Propo	sed Ba	asement Bo	OH Flo	or F	inishes			WC1N 1AY						
Drawn	AH	Date	11.07.14	Rev	В	Status	DFT	Store Code	60125	Format	OSHPC	Scale	1:75	Size	A3



All dimensions are in millimeters Do not scale from this drawing





Proposed First Floor BOH GA

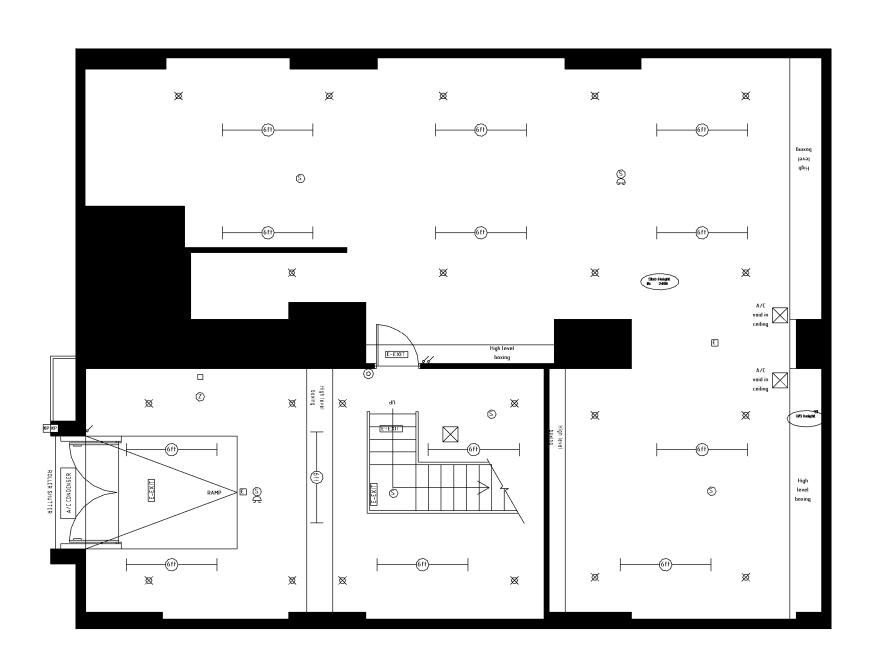
Scale: 1:75

112.7

Shop	Bruns	wick						Address		, Brunswi	ck Shop	ping Ce	entre, L	ondon	,
Title	Propo	sed Fi	rst Floor B	OH GA	1				WC1N	1AY					
Drawn	AH	Date	11.07.14	Rev	В	Status	DFT	Store Code	60125	Format	OSHPC	Scale	1:75	Size	A3

© This drawing is copyright of
Vodafone Property





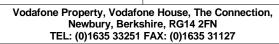
Proposed First Floor BOH Ceiling Plan

Scale: 1:75

112.8

Shop	Bruns	wick						Address		, Brunswi	ck Shop	ping Ce	entre, L	ondon	,)(
Title	Propo	sed Fi	rst Floor B	OH Ce	eiling	Plan			WC1N 1AY						
Drawn	AH	Date	11.07.14	Rev	В	Status	DFT	Store Code	60125	Format	OSHPC	Scale	1:75	Size	A3

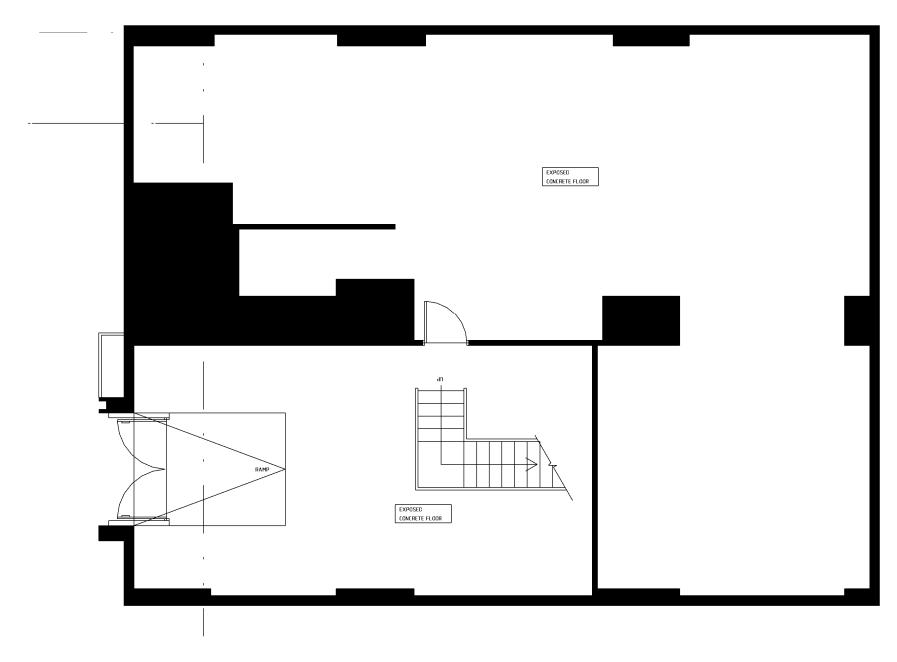
© This drawing is copyright of Vodafone Property





(Ö	Floors	VInyl Planks	Carpet	Thermoplastic	Retain Exiting	
	Ž						ΙŽ
	Χ						ΙQ
	8						
	ď						





Proposed First Floor BOH Floor Finishes

Scale: 1:75

112.9

Shop Bruns	wick						Address		, Brunswi	ck Shop	ping Ce	entre, L	ondon	,
Title Propo	inishes		WC1N	1AY										
Drawn AH	Date	11.07.14	Rev	В	Status	DFT	Store Code	60125	Format	OSHPC	Scale	1:75	Size	A3

© This drawing is copyright of
Vodafone Property

All dimensions are in millimeters Do not scale from this drawing

