
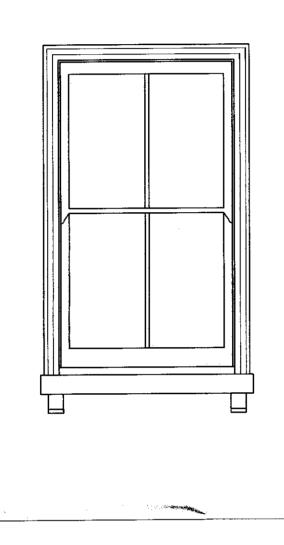
1st Floor Bathroom Window Elevations and Section

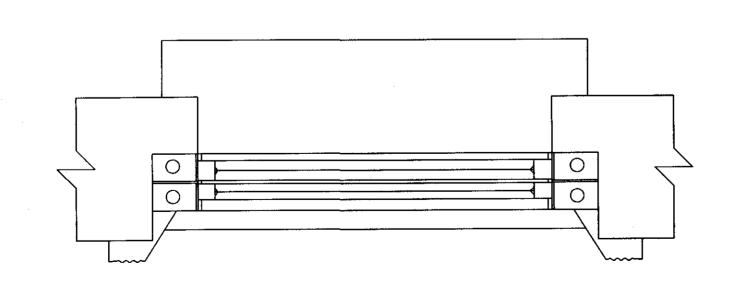






External

EXISTING



EXISTING

Window Elevations (1:20 Scale)

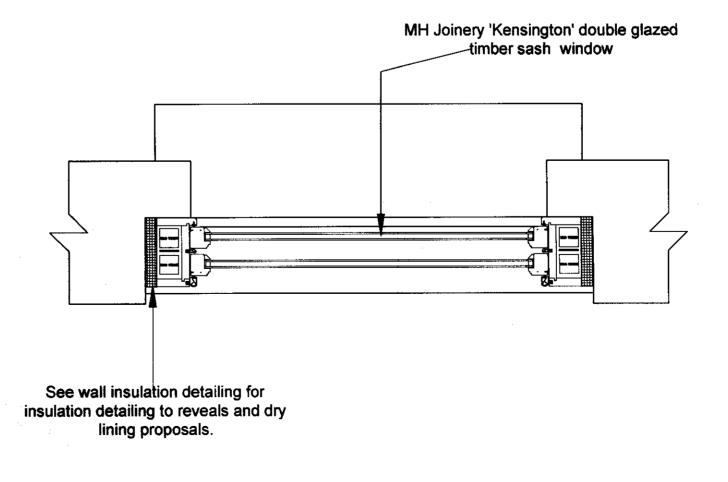
Internal

External

Internal

PROPOSED (MH Joinery 'Kensington' double glazed timber sash window)

Typical Window Sections (1:10 Scale)



PROPOSED

Note

The window arrangements currently shown is for the first floor bathroom. The window sizes and reveal details vary throughout the property

Proposed architrave / lining details in conjuction with insulation proposals.

and the state of the

REVISION A - AMENDMENTS 7/07

CONTRACTORS TO VERIFY ALL DIMENSIONS ON SITE BEFORE COMMENCING ANY WORKS OR PREPARING SHOP DRAWINGS. ALL WORK MUST COMPLY WITH RELEVANT AUTHORITIES REQUIREMENTS. DIMENSIONS MUST NOT BE SCALED FROM THIS PRINT

	LANDERS
	AND ASSOCIATES
	Architecture, Building Surveying, Interior Design, Building Defects and Project Co-ordination
	RAPIER HOUSE, 40-46 LAMBS CONDUIT STREET LONDON WC1N 3LJ TEL: 020 7831 6311 FAX: 020 7831 1826
Client -	THE LONDON BOROUGH OF CAMDEN
Job -	17 ST AUGUSTINE'S ROAD, LONDON NW1
Drawing -	WINDOW SECTIONS & ELEVATIONS
Scale AS S	Date Drawn Checked
Drawing i -	No. C06199/07 (REV A)