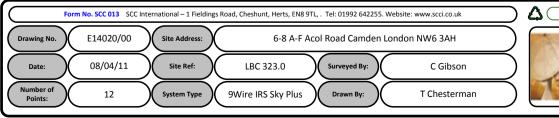
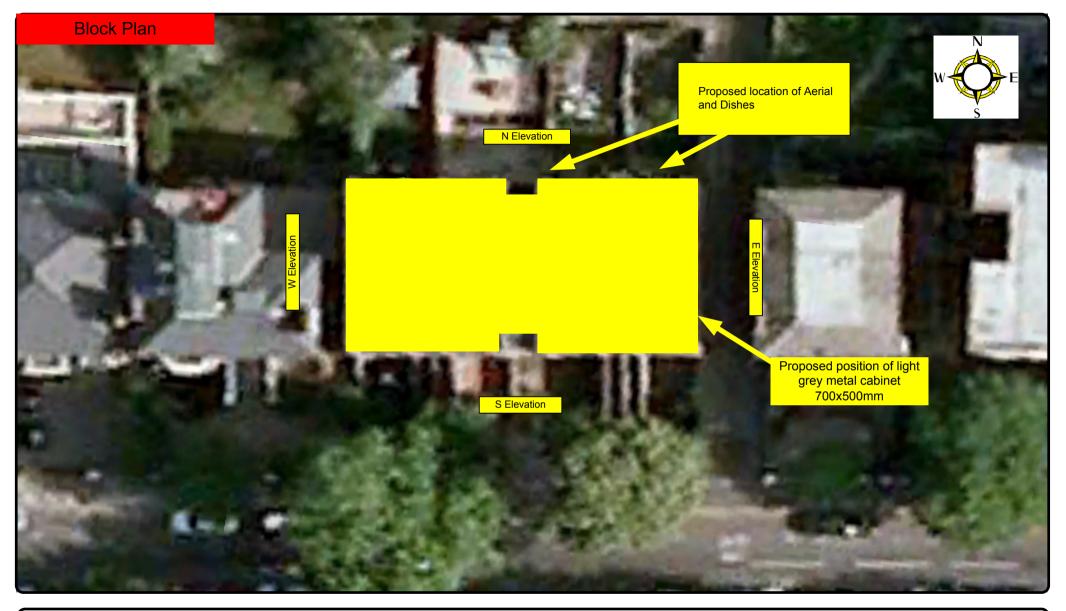
## INDEX

Drawing Number	Drawing Title	Description
E14020 /00	Index	Index of Drawings.
E14020 /01	Location Plan	Scale 1:1250 at A4
E14020 /02	Block Plan	Photo of Site from above.
E14020 /03	Roof Plan	Drawing of block from above, showing equipment positions.
E14020 /04	S Elevation	View of proposed cable routes & table of cable loom sizes.
E14020 /05	N Elevation	View of proposed Aerial position & measurements
E14020 /06	E Elevation	Veiw of proposed Cabinet location
E14020 /07	Dish Location	Veiw of proposed Dish location
E14020 /08	Dish Sizes & Typical Mounting Heights	Measurement of Dishes mounting position / height.

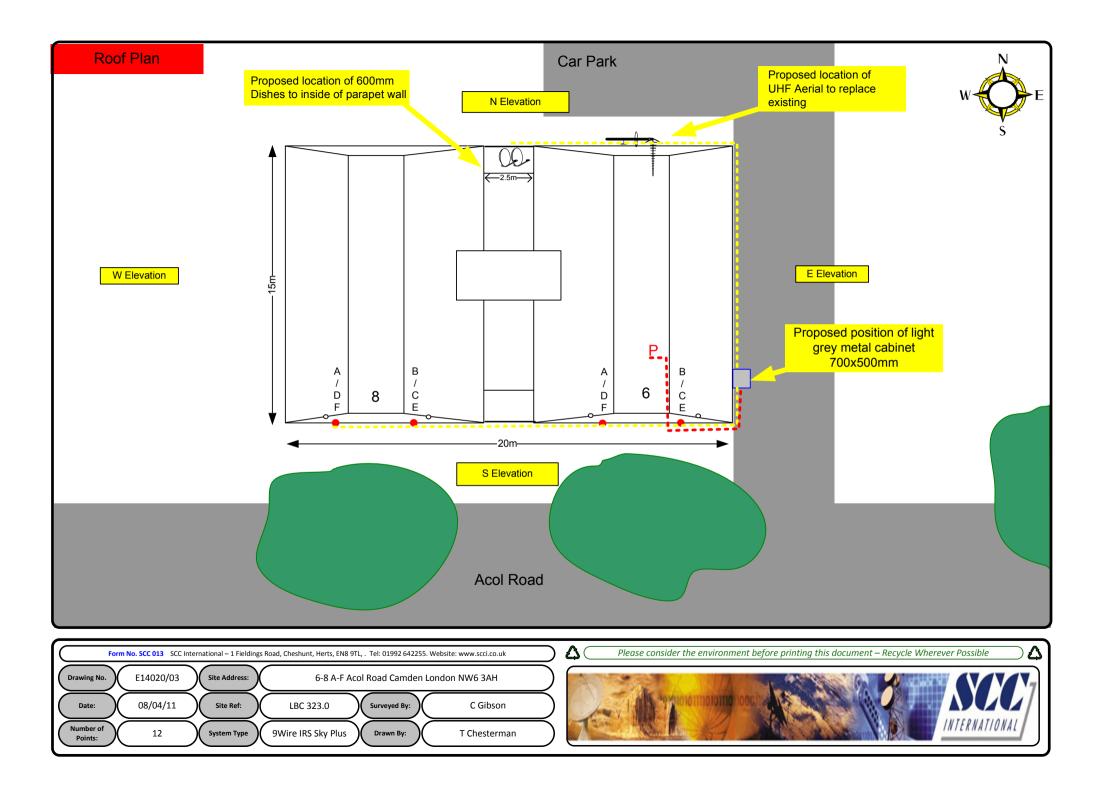












Each property will have two cables to lounge position.

Cable Harness sizes

2-4 cables = 15mm

6-8 cables = 20mm

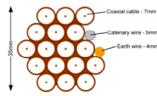
10-14 cables = 30mm

16-18 Cables = 35mm

20 cables = 40mm

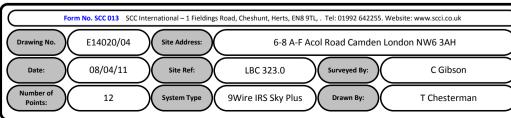
40 cables = 65mm

60 cables = 90mm



Typical loom for 16 coaxial cable + 1 earth wire, + 1 catenary wire







Each property will have two cables to lounge position.

Cable Harness sizes

2-4 cables = 15mm

6-8 cables = 20mm

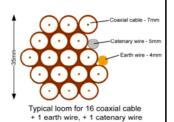
10-14 cables = 30mm


16-18 Cables = 35mm

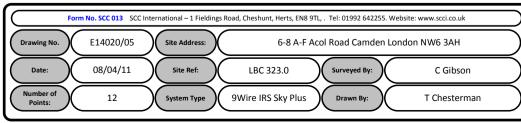
20 cables = 40mm

40 cables = 65 mm

60 cables = 90mm









Each property will have two cables to lounge position.

Cable Harness sizes

2-4 cables = 15mm

6-8 cables = 20mm

10-14 cables = 30mm

16-18 Cables = 35mm

20 cables = 40mm

40 cables = 65 mm

60 cables = 90mm

