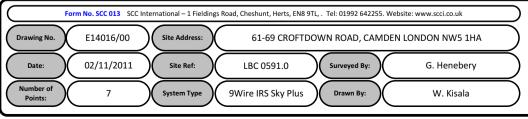
## 00. INDEX

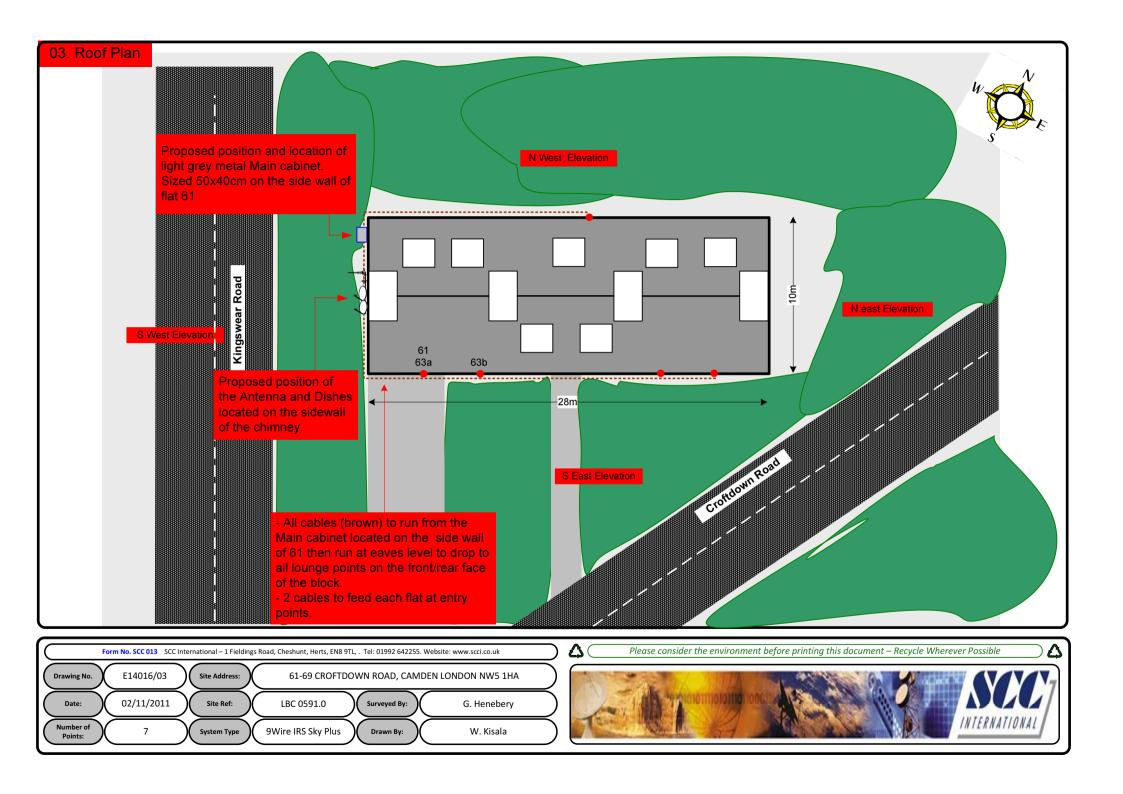
Drawing Number	Drawing Title	Description
E14016/00	Index	Index of Drawings.
E14016/01	Location Plan	Scale 1:1250 at A4.
E14016/02	Block Plan	Photo of Site from above.
E14016/03	Roof Plan	Drawing of block from above, showing equipment positions.
E14016/04	South East Elevation 1	Description and location of the antenna, dishes and Main cabinet + mounting
E14016/05	South East Elevation 2	Description of cable routes, colour and loom sizes per flats at entry points for each drops
E14016/06	North West Elevation	Description of cable routes, colour and loom sizes per flats at entry points for each drops
E14016/07	Existing Equipments	View and location of existing equipment on site
E14016/08	Antenna, Dish Sizes & Typical Mounting Heights	Antenna and Dishes description, mounting, position, height and measurements.











Cable Harness sizes

2-4 cables = 15mm

6-8 cables = 20mm

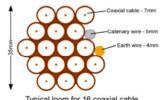
10-14 cables = 30mm

16-18 Cables = 35mm


20 cables = 40mm

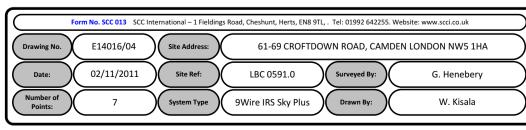
40 cables = 65mm

60 cables = 90mm



Typical loom for 16 coaxial cable + 1 earth wire, + 1 catenary wire







Cable Harness sizes

2-4 cables = 15mm

6-8 cables = 20mm

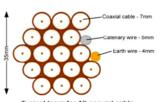
10-14 cables = 30mm

16-18 Cables = 35mm

20 cables = 40mm

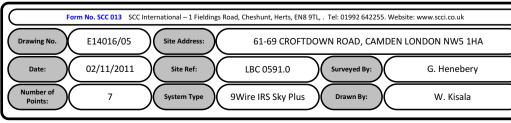
40 cables = 65mm


60 cables = 90mm



Typical loom for 16 coaxial cable + 1 earth wire, + 1 catenary wire







Cable Harness sizes

2-4 cables = 15mm

6-8 cables = 20mm

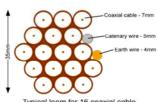
10-14 cables = 30mm

16-18 Cables = 35mm

20 cables = 40mm

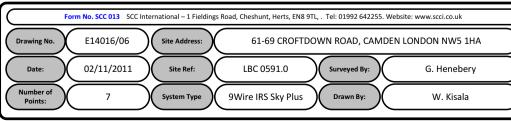
40 cables = 65mm

60 cables = 90mm



Typical loom for 16 coaxial cable + 1 earth wire, + 1 catenary wire







Cable Harness sizes

2-4 cables = 15mm

6-8 cables = 20mm

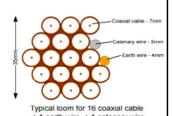
10-14 cables = 30mm

16-18 Cables = 35mm

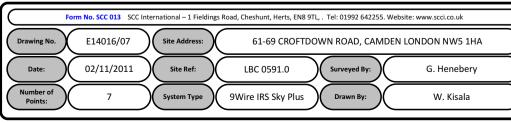
20 cables = 40mm


40 cables = 65mm

60 cables = 90mm









## 08. Antenna and Dishes Measurements

Proposed location of UHF Aerial on a 4m pole mounted using wall bracket and 80cm dishes mounted using lashing kits. all installed on the sidewall of the chimney.

Digital TV, FM & DAB Radio Aerials

