

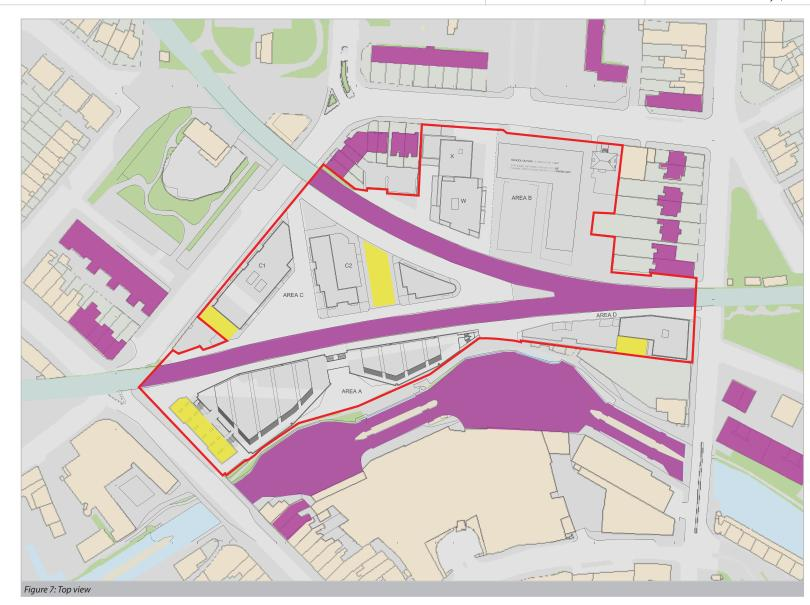
Lit areas which are visible and not visible from sensitive receptors - Roofs

Sources of information:

Issue No: Page No: IS4-2801

• IR47 | 67 | 68 | 70

Date: January 2, 2012



Site boundary line

Relevant sensitive receptors

Lit areas visible (tested)

Lit areas not visible (part of strategy)



Night-time road closure

Sources of information:

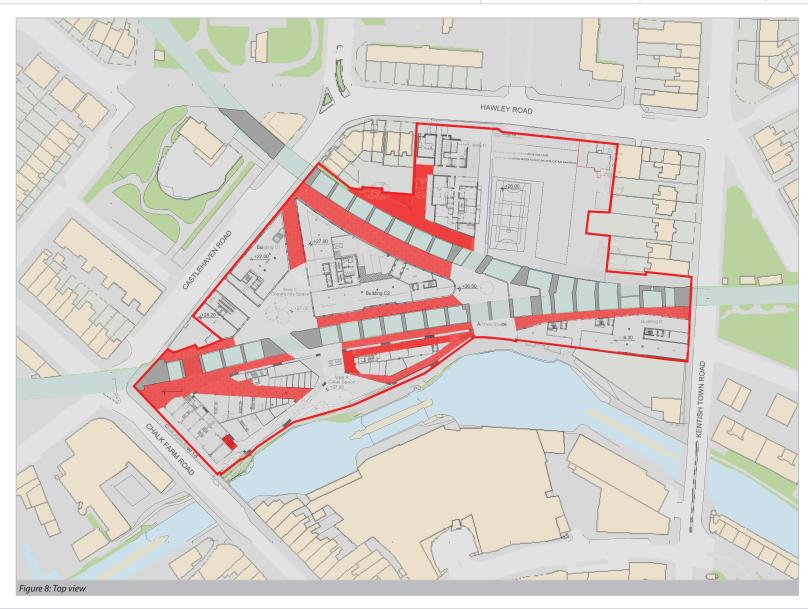
• IR47 | 67 | 68 | 70

Issue No:

Page No:

IS4-2801

Date: January 2, 2012



Site boundary line

Road closed after 8.30pm



Night-time survey readings

Sources of information:

Issue No:

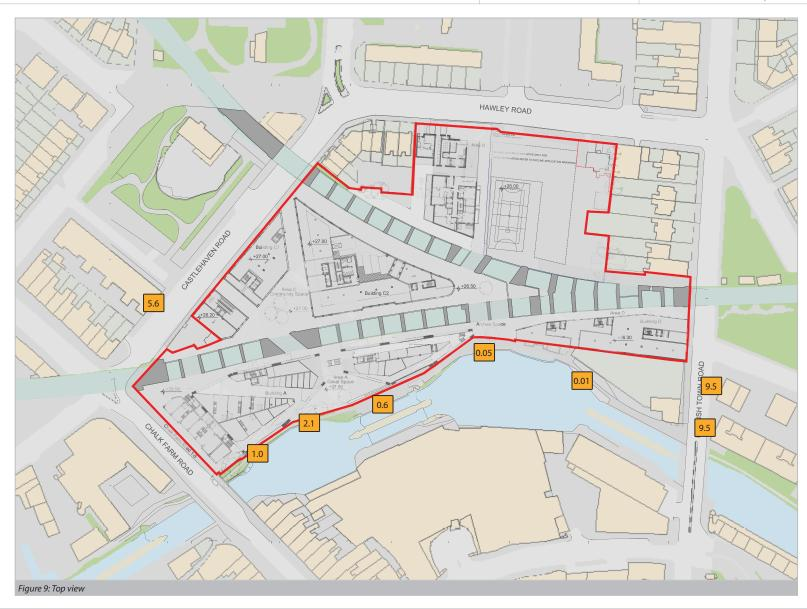
Page No:

IS4-2801

13

• IR47 | 67 | 68 | 70

Date: January 2, 2012



Site boundary line

Spot reading in Lux



Night time light rendering and overview

Sources of information:

• IR47 | 67 | 68 | 70

Issue No:

IS4-2801

Page No:

14

Date:

January 2, 2012



