
## **Green Roof Layers:**



P7. Polyethene sheet



P9. Water Retention Fleece




P8. Drainage Mat



P10. Sedum Matting

## **Creating a Sedum Green Roof:**



P11. Water Proof Roof




P12. 'Ready to Lay' 500mm x 500mm Sedum Tiles



P13. Lay Sedum Tiles, side by side



P14. Finished Roof



P15. The Sedum Tiles quickly knit together to provide a beautiful, uninterrupted sedum turf. The colours will change throughout the year providing a truly living roof, blending perfectly with the vegetation around it, helping the building disappear into its natural surroundings