CHECK THIS DRAWING IS THE LATEST REVISION
THIS DRAWING SHOULD BE READ IN CONJUNCTION WITH ALL RELEVANT DRAWINGS, SPECIFICATIONS, SCHEDULES AND OTHER CONTRACT INFORMATION ISSUED BY THE ARCHITECT, STRUCTURAL ENGINEER, SERVICES ENGINEER AND ANY OTHER CONSULTANT EMPLOYED OR RETAINED BY THE EMPLOYER IN RESPECT OF THESE WORKS.

ALL DIMENSIONS SHOWN ARE TO THE FACE OF MASONRY, METAL OR TIMBER STUD FRAMING, OR THE CENTRE LINE OF STRUCTURAL OR TIMBER MEMBERS STEEL MEMBERS, UNLESS NOTED OTHERWISE.

DO NOT SCALE FROM THIS DRAWING. REPORT ANY DISCREPANCIES, CONFLICTS, ERRORS OR OMISSIONS TO THE CA AND SEEK DIRECTIONS BEFORE PROCEEDING.

CONFIRM ALL DIMENSIONS AND LEVELS ON SITE PRIOR TO COMMENCING WORK. IF IN DOUBT ASK! **DO NOT** USE ANY AREAS INDICATED FOR EITHER VALUATION, PURCHASE SALE OR ANY OTHER FORM OF LEGALLY BINDING CONTRACT.

DO NOT REPRODUCE ANY PART OF THIS DRAWING WITHOUT PRIOR WRITTEN CONSENT. THIS DRAWING REMAINS THE COPYRIGHT OF ARCHITYPE LTD.

Α

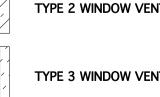
HINGE SIDE

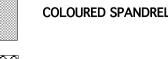
KEY:

ACTUATOR INTEGRATED INTO WINDOW BY MANUFACTURER

SASH WINDOW/SLIDING DOOR OPENING DIRECTION

OPENING SIDE

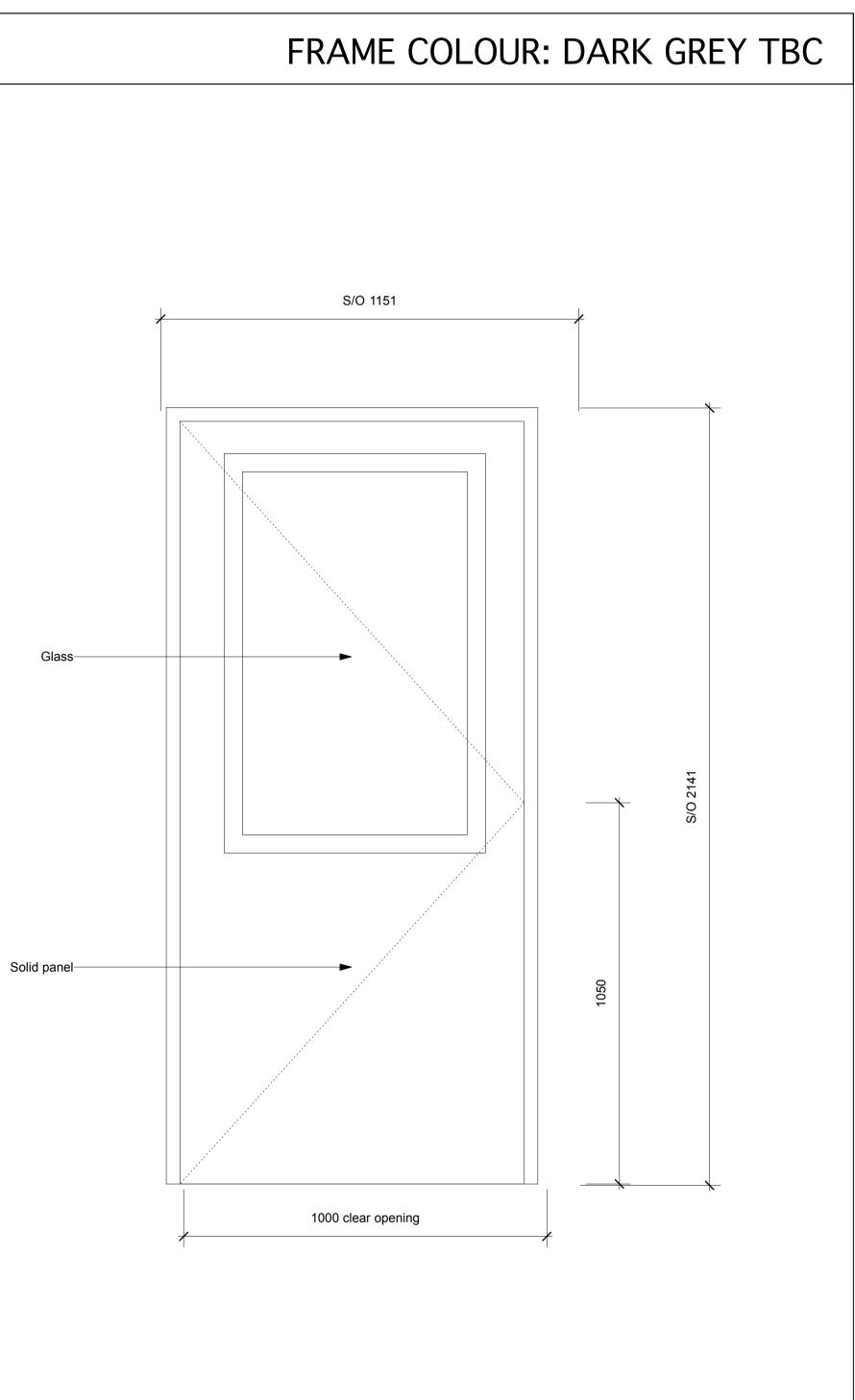




No.



TYPE: 06 SPEC. REF: L10/336



TYPE 1 WINDOW VENTILATION GRILLE - COLOURED OUTER/DARK GREY INNER	NOTES:
TYPE 2 WINDOW VENTILATION GRILLE - DARK GREY OUTER/DARK GREY INNER	INDICATIVE DIMENSIONS TO BE CONFIRMED BY CONTRACTOR AND ARCHITECT PRIOR TO MANUFACTURE
	LEVER HANDLES NOT TO BE USED FOR DOORS
TYPE 3 WINDOW VENTILATION GRILLE - COLOURED OUTER/WHITE INNER	ALL COLOURS TBC
	REFER TO M&E ENGINEER'S INFORMATION FOR CO2/TEMPERATURE SENSOR CONTROLLED WINDOWS
COLOURED SPANDREL PANEL	REFER TO DRG 7140 AG CO101 FOR EXPLANATION OF WINDOW STRUCTURAL OPENING
OBSCURED GLAZING	REFER TO DRG 7140 AG CO105 FOR EXPLANATION OF DOOR STRUCTURAL OPENING
	Revis

