

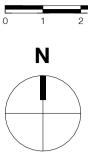
PBSA Basement Floor Plan


The use of this data by the recipient acts as an agreement of the following statements. Do not use this data if you do not agree with any of the following statements:-Ryder Architecture has co-ordinated relevant information received from third parties, but are not responsible for the content of the information received from others.

The controlled version of this drawing should be viewed in DWF or PDF format not DWG or other formats. All prints of this drawing must be made in full colour.

Where this drawing has been based upon Ordnance Survey data, it has been reproduced under the terms of Ryder Licence No. 100000144. Reproduction of this drawing in whole or in part is prohibited without the prior permission of Ordnance Survey. Do not scale the drawing. Use figured dimensions in all cases. Check all dimensions on site. Report any discrepancies in writing to Ryder before proceeding.

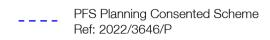
Scale 1:100 (m)





Legend:

Site Boundary



Riser Legend:

- 1 Generator Flue
- 2 Smoke Shaft (Inlet) 3 - Heating Riser
- 4 Smoke Shaft (Outlet)
- 5 Fire / Coms Riser
- 6 Electrical Riser 7 - Water Riser
- 8 Basement Extract and Smoke Clearance
- 9 VRF Riser
- 10 Commercial Flue 11 - MVHR Cupboards

P2	Issued for NMA app	roval	ZTS	AWH	18/03/25	
P1	First Issue		JHAY	JHU	02/12/24	
Rev Description			Drawn	Checked	ecked Date	
Suita	ability					
For	Information					
Proje	ect					
Reg	jal Chalk Farm Li	mited				
Cha	ılk Farm Road					
100	-100A Chalk Far	m Road, London	, NW1 8	3EH		
Drav	ving Title					
PB	SA Basement	Floor Plan_Pro	posed			
Drav	ving Number					
356	_P20.129					
Proje	ect Number	Scale at A1	Stat	us	Revision	
1 1 1	64-00	1:100	S2		P3	

JHU AWH 01/04/25

Ryder

info@ryderarchitecture.com www.ryderarchitecture.com

P3 Updates for NMA