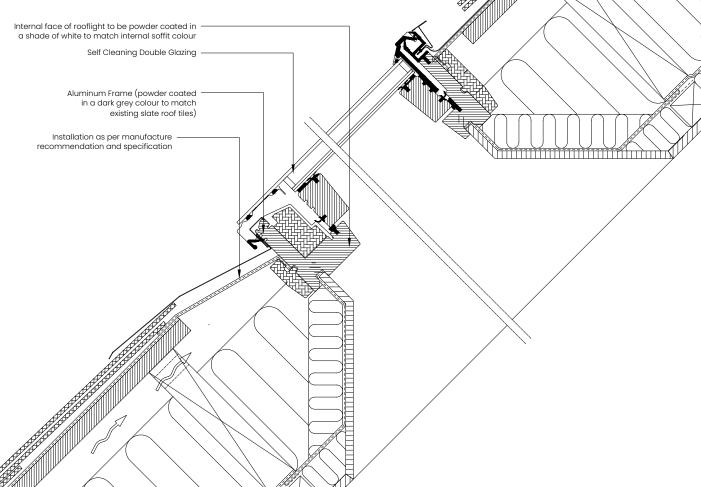


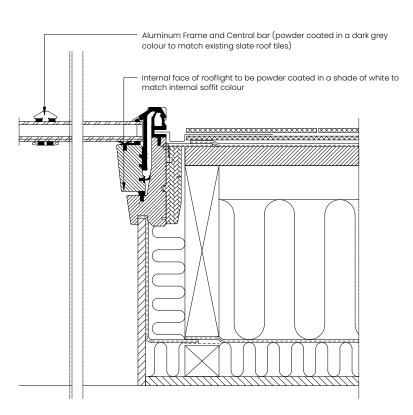
[01] PROPOSED CONSERVATION STYLE ROOFLIGHTS - PLAN



[04] REFERENCE PICTURES



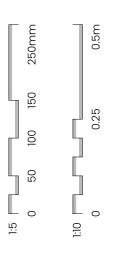
[02] PROPOSED CONSERVATION STYLE ROOFLIGHTS - DETAILED SECTION A



[03] PROPOSED CONSERVATION STYLE ROOFLIGHTS - DETAILED SECTION B

Any given dimensions on Architectural drawings require verification on site prior to any works progressing.

Drawings are to be read alongside MEP, Structural, and any other relevant Consultants and Contractors drawings as well as any other relevant information.





PL	14.03.25	Issued for Planning		KK	FA
REV	Date	Description		DRW	CH
PLANNING					
PRO	JECT TITL	E			
8 E	glon I	Mews			
Pri	mrose	Hill, London, NW	/1 8YS		
DRA	WING TIT	LE			
Pro	opose	d Detail			
Сс	nserv	ation Style Roofli	ights		
PRO	JECT NO.	SCA	LE/SIZE		
		1:5	@ A3		
00	15	1:10	0 @ A3		
DW	G NO.	REV			
60	0	PL			