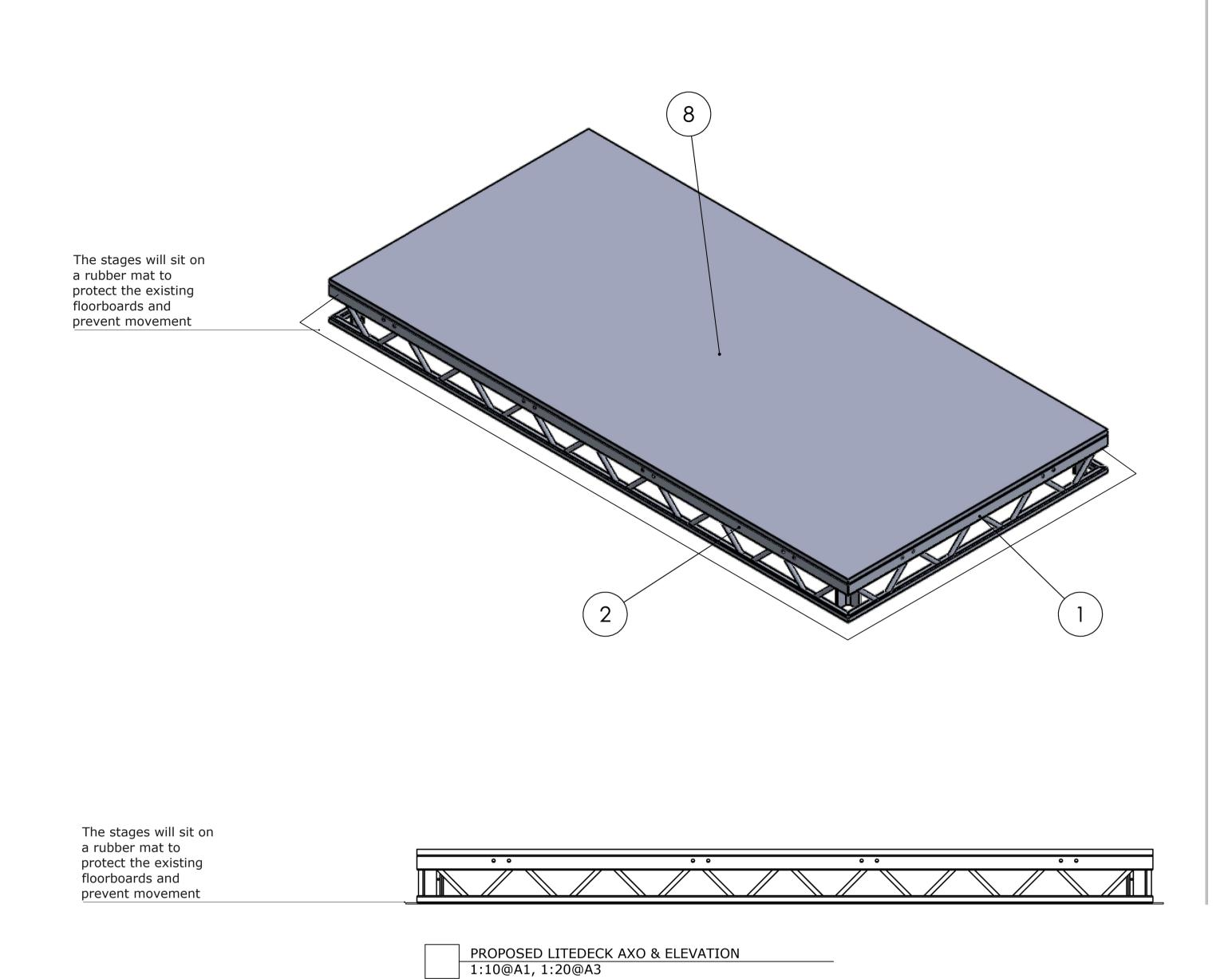


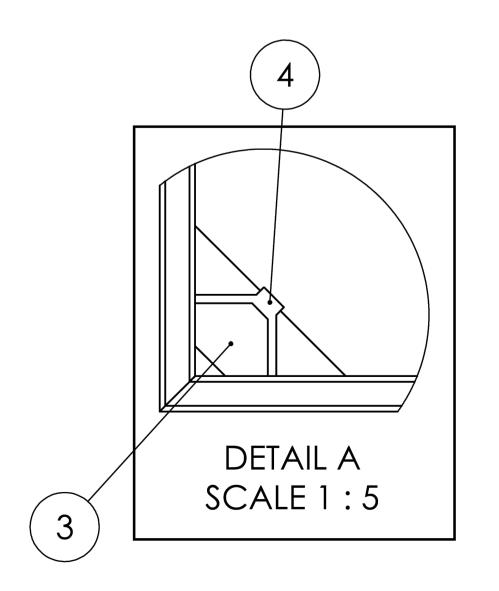
PROPOSED LITEDECK PLAN & ELEVATION 1:10@A1, 1:20@A3



GT Tour Deck 8 x 4ft Stage Platform

PART NUMBER	PART NAME	QTY
1	4ft - SIDE	2
2	8ft - SIDE	2
3	LEG RECEIVER	4
4	LEG TIGHTENING BOLT	4
5	BRACE 25 x 25 x 3	4
6	BRACE 50 x 25 x 3	3
7	PLYWOOD - 8ft x 4ft	1





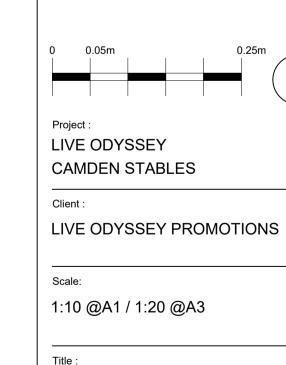
This drawing is the property of DC Architecture+Design Ltd, and they reserve the copyright. DC + Partners is the trading name of DC Architecture+Design Ltd. The drawing is issued on the condition that it is not copied, reproduced, retained or disclosed, in whole or part, to any unauthorised person without the consent from DC Architecture+Design Ltd. Figures and dimensions are to be taken in preference to those scaled.

The contractor is to verify all dimensions and conditions on site.

THIS DETAIL IS AN EXAMPLE OF A FREESTANDING STAGE USING AN OFF THE SHELF LITEDECK SYSTEM

PLANNING

REVISIONS



LITEDECK STAGE DETAIL

Drawing Number:

LOP001_DE_A_(24)001

21.11.2024 CF XX

Unit 18, Deane House Studios, 27 Greenwood Place, LONDON NW5 1LB Tel: +44 (0)208 064 1884 e-mail: info@dcandpartners.com