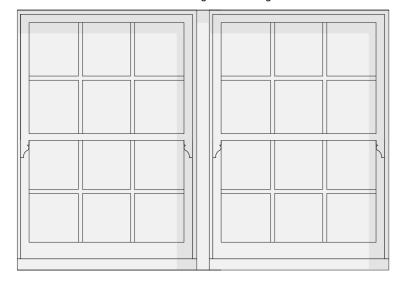

Proposed Sash Windows

1:20 Elevation / 1:2 Section@A3

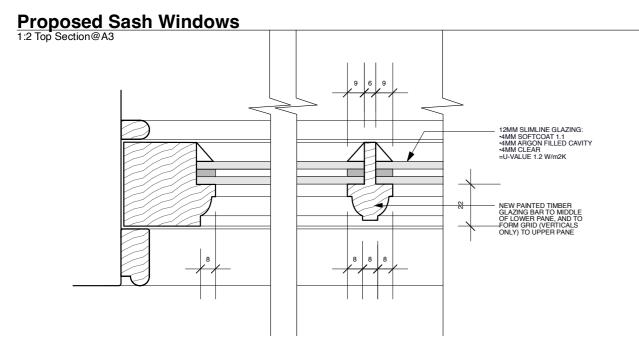
Front elevation lower ground floor lightwell



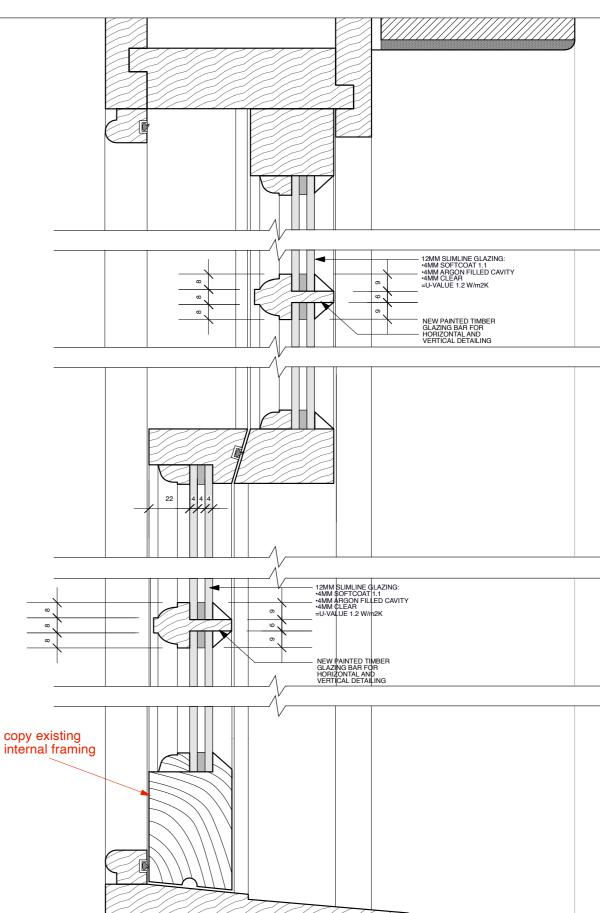
To be read in conjunction with elevation drawing 546-201



To be read in conjunction with elevation drawings 546-107&8



Windows to be handmade by joiner; specialist bespoke item and not an off the shelf item. No 'product' or 'manufacturer' here to state, except for the glazing, details of which are provided.



					Rev. Comments	Project	23 DELANCEY	STREET · CAMDEN · N	NW1 7NP
SCALE BAR		Reference	scale in metres. 10 cm total ler	ngth at 1: 1 scale		Drawing Title	NEW SASH WINDOWS PROPOSED		
0	0.5	1	2	2.5	PLANNING	Dwg No.	546-202		Revision
	0.0					Scale	1:20/1:2@A3	Date DEC 2024	Drawn by

Drawn by ES

	-			12MM SLIMLINE GLAZING: •4MM SOFTCOAT 1.1 •4MM ARGON FILLED CAVITY	
	\square	ം	<u>`</u>	•4MM CLEAR =U-VALUE 1.2 W/m2K	
/	\sim	°,	\sim		
	\mathbf{V}	൭			
				NEW PAINTED TIMBER GLAZING BAR FOR HORIZONTAL AND VERTICAL DETAILING	

NEW PAINTED TIMBER GLAZING BAR FOR HORIZONTAL AND VERTICAL DETAILING	

7			
///	///	77	

