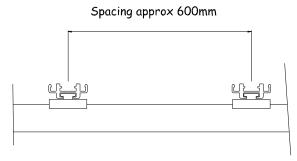
IKON



IKCL33 Continuous Louvre



Reinforcement pre-fitted with blade clips



reinforcement fitted to supporting mullions

Product description

Continuous louvers providing both functional and aesthetical integration with building facades

Reinforcement bars are supplied assembled with glazing clips. These are not seen when fitted with the louvre blades

Blade Centre $34\,\mathrm{mm}$. Blade angle 60 degree.

Visual free area 59%. Physical free area 43.5%.

Louvre element tested to EN 13030:2001

BSRIA Test report 104080/2

Options

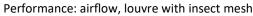
Standard RAL or BS colours. Anodizing to special order.

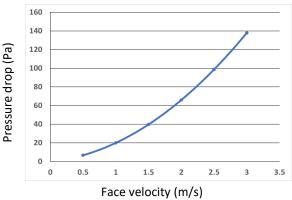
Insect mesh

Bird mesh

Single skin, or double skin insulated blanking panels

K Factor 23.56			Ce 0.206		
Watertight- ness	%	Class	Pressure Drop		Pd
Velocity 0.0	99.5	Α	Face Velocity (0.5	6.70
0.5	98.6	В	:	1.0	20.0
1.0	95.8	В	:	1.5	39.7
1.5	78.3	D	;	2.0	65.9
2.0	44.0	D	;	2.5	98.7
2.5	24 4	D	;	3 0	137 9





Unit 1-3 Yardley Brook Industrial Park, Leaford Way, Shard End, Birmingham, B33 9TX