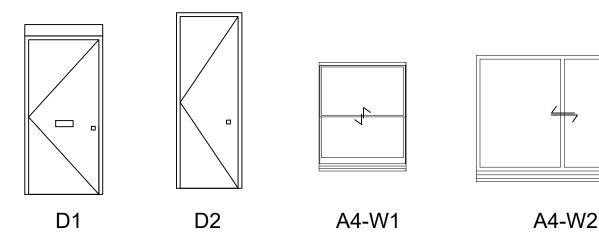
The contractor is responsible to ensure that no products are to be utilised that do not comply with relevant British and/or European Standards and/or Codes of Practice, COSHH Regulations, Construction Regulations, or which are known or suspected at the time of product selection and/or construction to be deleterious to health and safety or to the durability of the work or not in accordan with good building practices.

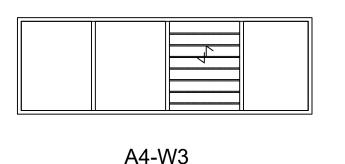
The contractor is responsible for checking dimensions, tolerances, levels and references. This drawing/model is to be read in conjunction with all relevant Other Project Team Members' or specialists' drawings/models/any Federated Model. Any discrepancy is to be notified to Baily Garner LLP and is to be rectified before proceeding with the works on site or shop drawings. Where an item and is to receive the decrease with the larger scale drawing is to be worked to.

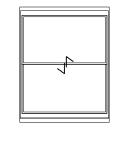
Any rights (including copyright) in this drawing/model and any proprietary work contained therein belong to Baily Garner LLP and may only be used in accordance with the licence granted to the

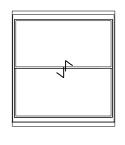
Employer and with attribution to Baily Garner LLP.
The drawing to be read in conjunction with:Document Suitability Codes page or at

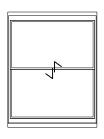
www.bailygarner.co.uk/disclaimer/











A4-W4

A4-W5

A4-W6

Archetype

Archetype 1 - Flat 1

Archetype 2 - Flat 2

Archetype 3 - Flat 3, 4, 6, 7, 9, 10, 12, 13

Archetype 4 - Flat 5, 8, 11

Archetype 5 - Flat 14

Archetype 6 - Flat 15

Windows and doors Schedule (Flat 11)

Door/Window	Туре	Material	Height (mm)	Width (mm)	
D1	Front door	Timber	2245	930	
D2	Garden door	Timber	Timber 2270		
A4 - W1	Single Glazed sash	Aluminum window frame with timber surrounding frame	1300	1130	
A4 - W2	Single Glazed sliding sash	Aluminum window frame with timber surrounding frame	1530	2280	
A4 - W3	Single glazed Lourve	Timber frame	1176	3896	
A4 - W4	Single Glazed sliding sash	Aluminum window frame with timber surrounding frame	1450	1183	
A4 - W5	Single Glazed sliding sash	Aluminum window frame with timber surrounding frame	1450	1359	
A4 - W6	Single Glazed sliding sash	Aluminum window frame with timber surrounding frame	1450	1178	

LB of Camden

Retrofit Assessments

50 FitzJohn Avenue London

Window and Door schedule Archetype 4

scale. 1:50@A3		DRAWN EH	approved B.LR		APPROVED			DATE 11/2024	
35675	BG	VOLUME 01	LEVEL	DOCTYP	ROLE D	104	REV STAT	REV NO	



LONDON HEAD OFFICE

LONDON SE9 5DY t. 020 8294 1000 e. general@bailyga

