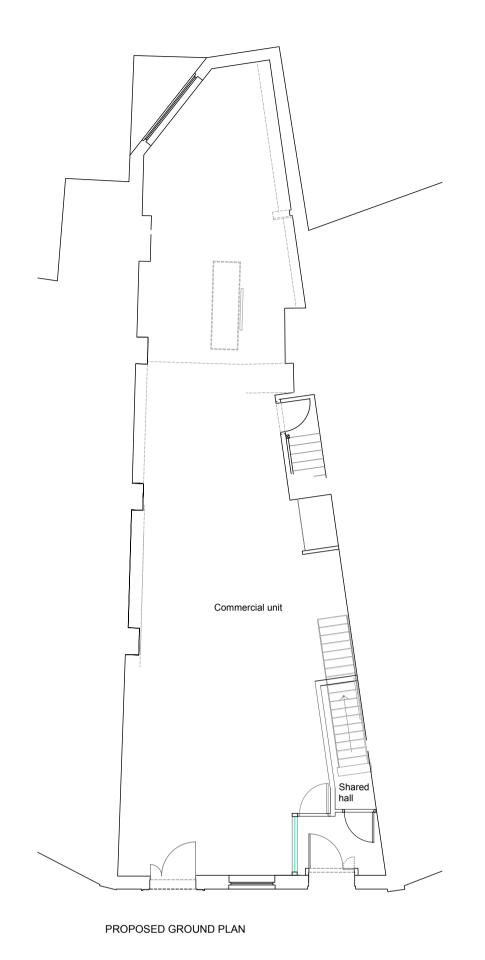
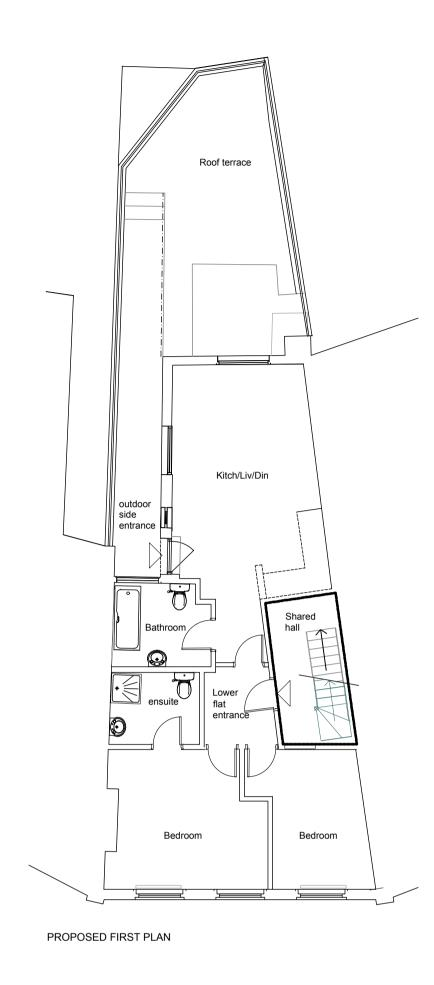
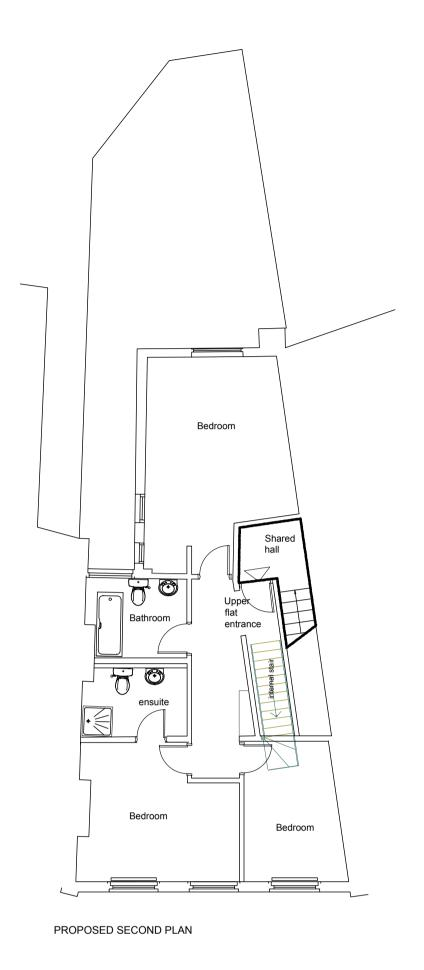
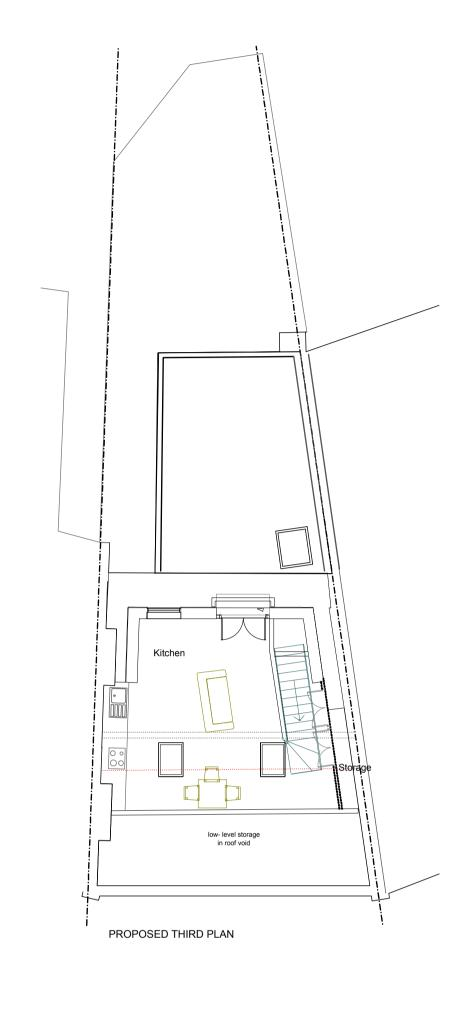


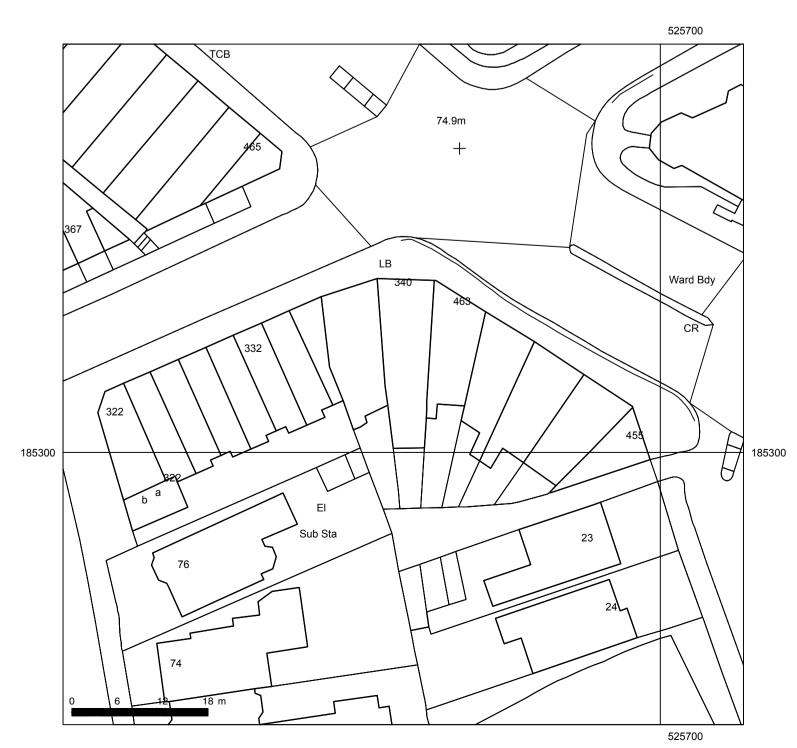
PROPOSED LOWER GROUND PLAN
















GENERAL NOTES

- THE CONTRACTOR MUST CHECK ALL DIMENSIONS ON SITE BEFORE COMMENCING WORK
- 2. ANY DISCREPANCIES MUST BE IMMEDIATELY BROUGHT TO THE ATTENTION OF THE DESIGNER
- 3. ALL WORK MUST CONFORM TO CURRENT BUILDING REGULATIONS, BRITISH STANDARDS & CODES OF PRACTICE AND NHBC
- 4. THESE DRAWINGS ARE TO BE READ IN CONJUNCTION WITH ALL RELEVANT DESIGNER, ENGINEER OR SPECIALIST DRAWINGS AND
- SPECIFICATIONS

 5. ALL DIMENSIONS ARE IN MILLIMETERS UNLESS STATED OTHERWISE

 6. ALL MATERIALS ARE TO BE USED AND INSTALLED IN STRICT
- 6. ALL MATERIALS ARE TO BE USED AND INSTALLED IN STRICT COMPLIANCE WITH THE RELEVANT MANUFACTURER'S
- RECOMMENDATIONS
 7. THE CONTRACTOR IS RESPONSIBLE FOR PROVIDING ALL
- NECESSARY TEMPORARY SUPPORT TO THE BUILDING AND ANY ADJACENT STRUCTURES
- 8. ALL CONSTRUCTION MUST BE BUILT WITHIN THE ACTUAL
- PROPERTY BOUNDARIES UNLESS PARTY WALL AGREEMENT ALLOWS OTHERWISE





T: 020 8243 8779 E: info@drawandplan.com W: www.drawandplan.com

Location

340 WEST END LANE LONDON NW6 1LN

Drawing title

GENERAL ARRANGEMENT