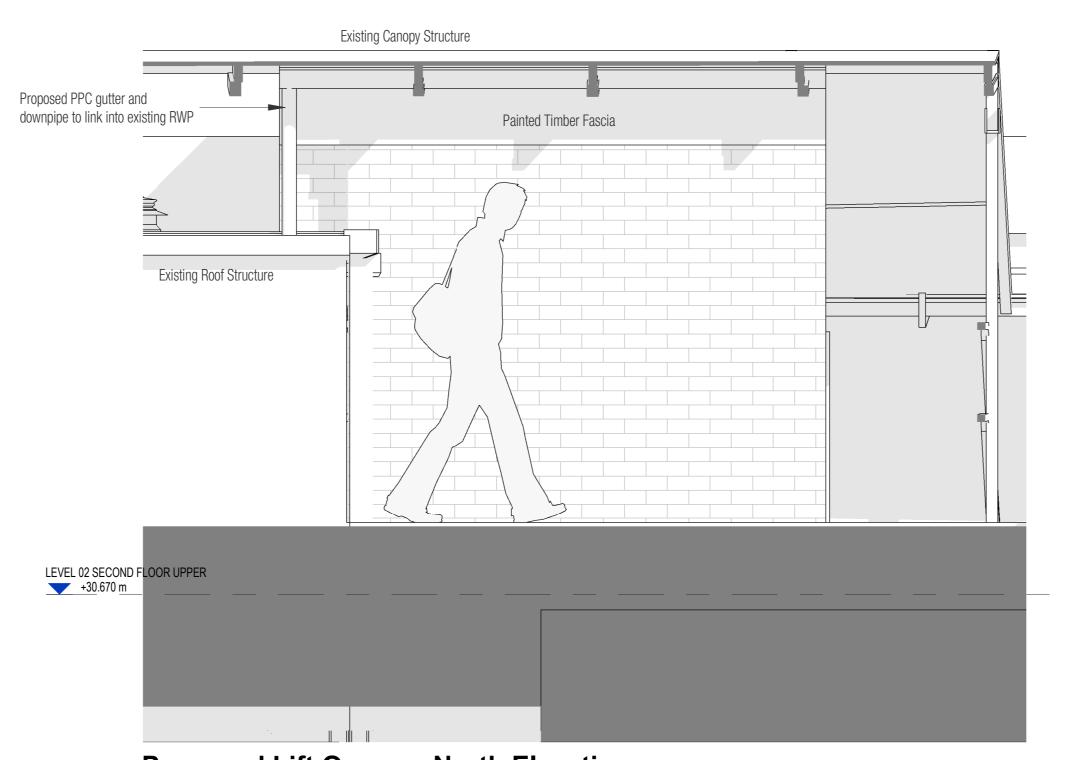
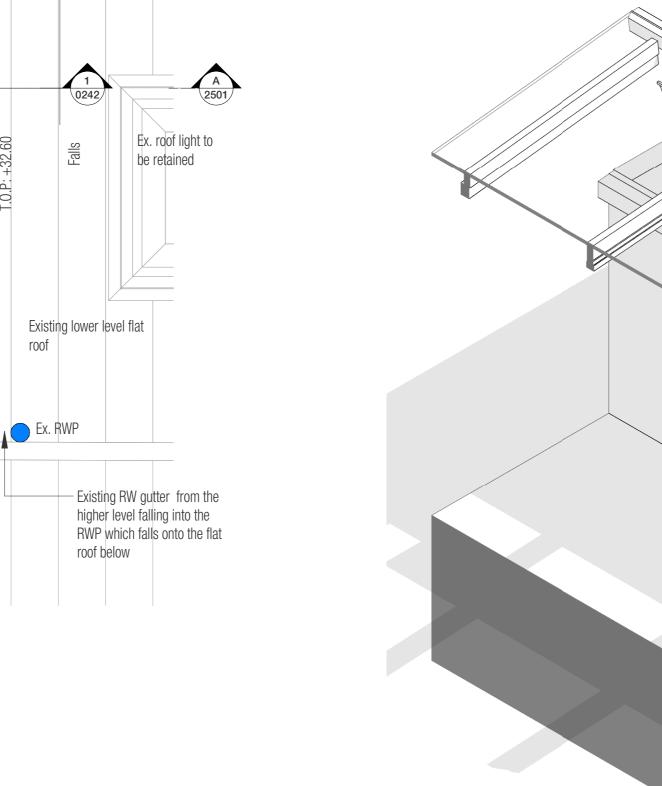


1 : 20

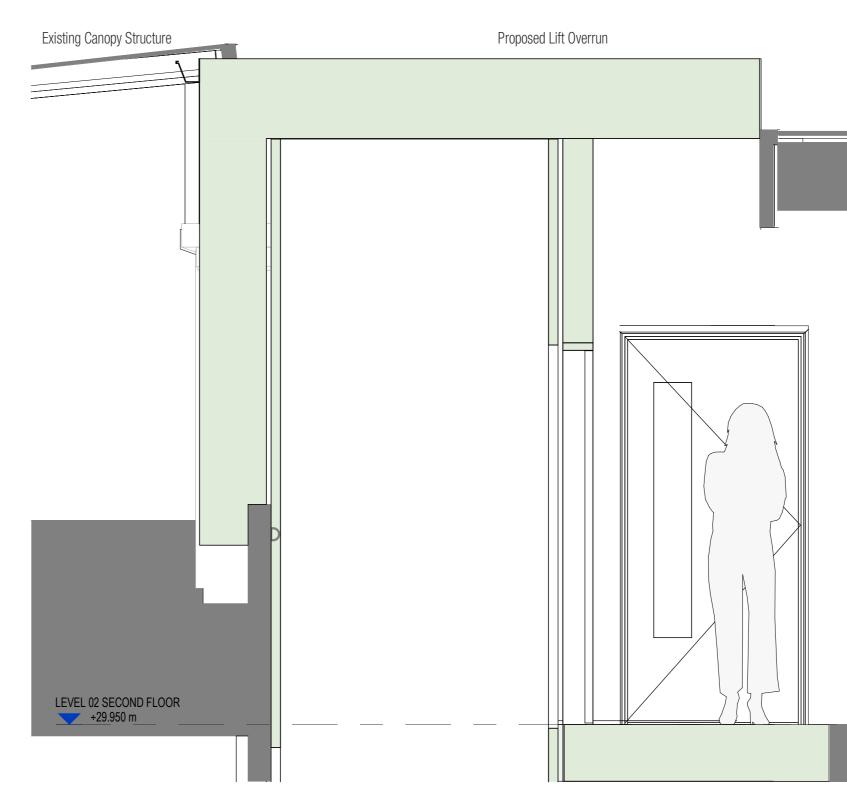


Proposed Lift Overrun North Elevation 1:20

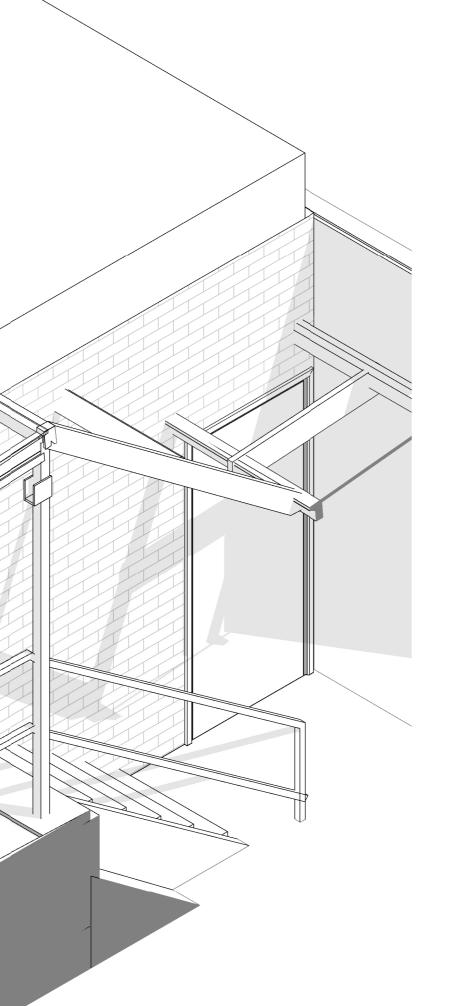
Existing perimter RW gutter -location of existing RWP to below ground to be reviewed







Proposed Lift Overrun Section BB 1:20





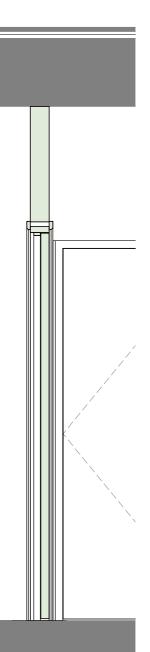
Proposed brickwork to match existing brickwork (above).

REVISIONS

P01 Planning Drawings

11/11/24

Existing Roof



RIBA STAGE 0-3 : NOT FOR CONSTRUCTION MATION AND ALL ASSOCIATED TREAS ARE SUBJECT TO MEASURED SURVEY N DEVELOPMENT, STATUTORY UNDERTAKER SEARCHES, PLANNING APPROVA TAILED DESIGN DEVELOPMENT, BULDING REGULATIONS APPROVAL, FIRE IEER REVIEW AND ASSESSMENT BY A STRUCTURAL ENGINEER. THIS DRAWIN

INFORMATION CONTAINED IN THIS DRAWNG IS THE SOLE COPYRIGHT OF METASHAPE ARCHITECTS LTD AND IS NOT TO BE REPRODUCED WITHOUT PERMISSION. DO NOT SCALE, REFER TO FIGURED DIMENSIONS ONLY.



PROJECT 2024-030-Shelton Street 24-25 Drury Lane, London, WC2B 5RJ

TITLE Proposed Lift Overrun

scale 1 : 20 @ A0	date 04/11 /	^{date} 04/11/24	
METASHAPE REF 2024-030	drawn JW	reviewed	
2024-030-MET		NT NUMBER	
DOCUMENT PURPOSE	SUITABILITY	REVISION	

0 0.2 0.4 1

2 m